Texas Workforce Supplemental Report

| - | Гal | L | | ~ 1 | FC | ,~ | n | +~ | 'n | + |
|---|-----|----|---|------------|----|-----|--------------|----|-----|-----|
| | ıaı | OI | e | OI | L | .C) | \mathbf{I} | ιe | ווי | H.S |

| 4 | Overview | 2 |
|----|--|----|
| 5 | College Credit for Heroes | 3 |
| 6 | Skills Development Fund | 15 |
| 7 | Trade Adjustment Assistance | 21 |
| 8 | WorksWonders: Texas Purchasing from People with Disabilities | 24 |
| 9 | Appendices: | |
| 10 | College Credit for Heroes Appendices | 32 |
| 11 | Skills Development Fund Appendices | 42 |
| 12 | WorksWonders: | |
| 13 | Texas Purchasing from People with Disabilities Appendices | 56 |

- 1 December 22, 2020
- 2 Report to the 86th Legislature Under Senate Bill 1413, Texas Workforce Commission Consolidated Report
- 3 Brief Overview
- 4 This report is submitted in accordance with SB 1413 by Sen. Zaffirini enacted by the 86th Texas
- 5 Legislature. SB 1413 requires the Texas Workforce Commission (TWC) to submit a Supplemental Annual
- 6 Report by January 1 to the Governor and Texas Legislature. The Supplemental Annual Report includes
- 7 certain reports that were previously required to be submitted to the Governor and Texas Legislature
- 8 separately.
- 9 TWC's 2020 Supplemental Annual Report to the Governor and Texas Legislature contains annual
- 10 reporting for the following TWC programs:
- College Credit for Heroes
- Skills Development Fund
- Trade Adjustment Assistance
- WorksWonders: Texas Purchasing from People with Disabilities
- 15 We are proud of the achievements and information detailed in this consolidated report. They represent
- the hard work of not just the specific programs, but of the men and women who work tirelessly to
- 17 provide superior workforce services.
- 18 With the support of the Governor and the Legislature, TWC will continue to offer high-quality assistance
- and resources for the people and employers of Texas.
- 20 Sincerely,
- 21 Commissioner Signatures

College Credit for Heroes

2 Summary and Introduction

- 3 The goal of College Credit for Heroes (CCH) program is to eliminate obstacles to veterans and service
- 4 members for licensing, certification and accreditation attainment, and degrees, leveraging their military
- 5 experience in order to expedite their transition into the Texas workforce. It was established by Senate
- 6 Bill (SB) 1736, passed by the 82nd Texas Legislature, Regular Session (2011). In 2015, further legislation
- 7 changed the program's status from a demonstration program to a permanent program.
- 8 Texas institutions value student veterans on their campuses and want to work on their behalf to award
- 9 academic credit for their military training and education. In November 2019, TWC partnered with CCH
- 10 Texas institutions to create a more robust and cohesive CCH program. In February 2020, TWC
- announced a new grant, the College Credit for Heroes Capacity Building Program. This grant will assist
- 12 Texas institutions in developing or improving an operational integrated system for evaluating military
- transcripts. The new College Credit for Heroes Capacity Building grant will last for a period of two years
- which includes a 12-month planning period followed by a 12-month implementation pilot period.
- 15 To date, 18 Texas colleges and universities have been awarded 39 grants, resulting in the creation of 91
- 16 acceleration curricula courses in fields such as emergency medical services, surgical technology,
- 17 respiratory therapy, health information technology, nursing, cybersecurity, information technology,
- 18 advanced manufacturing and logistics.
- 19 From 2018 to 2019 there was a significant reduction in the average credit hours per veteran awarded
- and transferred by non-CCH grantees and CCH partner schools from the previous academic year. The
- 21 average credit hours awarded per veteran dropped from 14.3 in 2018 to 5.2 in 2019. But, analyzing the
- 22 credit hour data by tracking CCH grantees versus non-CCH grantees separately, the veterans at CCH
- 23 grantee institutions was awarded an average of 15 credit hours. In comparison to a veteran who
- 24 attended an IHE that did not participate in a CCH grant program was awarded an average of four credit
- 25 hours.

- 26 TWC and the Texas Higher Education Coordinating Board (THECB) are working together to develop a
- 27 website that will list the course equivalencies that are available for veterans and service members.
- 28 Equivalencies and academic programs submitted to meet legislative requirements will be listed on this
- 29 website. Once the website is complete, the interface will be accessible to Texas CCH partnering
- 30 institution representatives to add or modify equivalencies and applicable academic programs. This
- 31 allows veterans to compare multiple institutions and determine their best option for enrolling in a
- 32 postsecondary degree program.
- Each of the best practices listed below stems from innovations, lessons learned, and the creativity of the
- 34 member colleges working with TWC in the CCH program. These practices exemplify how Texas colleges

- 1 can best prepare veterans and transitioning service members to find jobs in the civilian workforce. Other
- 2 Texas colleges and universities can and do replicate these practices, which fall into the areas of
- 3 workforce, accreditation and certification, military-related, and education.

Workforce Best Practices

- 1. Design programs that will move veterans and help transition service members into the workforce. Eliminate repetitive coursework that delays entry into the civilian workforce.
- 2. Ensure new curricula are approved by national or state accrediting or licensing bodies and/or by internal approval at the institution developing the curricula. Prioritize occupations with high or rapidly growing workforce demand. Maximize early outreach.
- 3. **Collaborate with industry contacts.** Collaboration with industry contacts helps connect veterans with potential employers. Visits to military training facilities allow industry contacts to better understand military curricula and training methods.

Accreditation and Certification Best Practices

- 1. **Assess military-based education.** Military education has many of the same learning objectives and outcomes as education in colleges and universities.
- 2. Develop alternative pathways to meet national or state certification and accreditation standards. Competency-based learning and testing, review of military training and skills, award of academic credit, and modular testing are examples of alternative pathways colleges use to award credit to veterans and service members. It is critical to document and reference standard practices (for example, standard operating procedures) when developing alternate pathways.
- 3. Understand internal and external processes and timelines at the beginning of the project. Developing a new degree program or pathway may require multiple approval processes within an institution. Likewise, there may be multiple approval processes to navigate outside the institution (for example, licensing and accreditation entities).
- 4. **Use previously developed CCH models to replicate streamlined curricula throughout the state.**Texas colleges and universities interested in replicating existing CCH curricula are encouraged to work with other CCH schools to ensure that lessons learned and best practices are shared.

Military-Related Best Practices

- 1. **Ask the military.** Military education leaders and officers who work daily with veterans and service members know the content of military training and education and understand how to outreach to veterans and service members.
- 2. **Communicate early and effectively with the military.** IHEs benefit when they know their potential population of veterans and transitioning service members. With that knowledge, colleges and universities are better able to host veteran-specific events and provide veteran-specific services.

- 3. **Encourage faculty to visit military training installations.** Faculty members who have questions about military education and training are encouraged to visit military installations and training centers and meet with military instructors. The CCH program staff at TWC can assist in coordinating meetings.
 - 4. **Encourage the sharing of college curricula with the military and vice versa.** Conducting training sessions with the military helps determine the content to be shared. College faculty can meet with military faculty to compare curricula and identify areas for collaboration.

Education Best Practices

- 1. Administrative and faculty buy-in and support for recognition of military experience must occur at the institutional level. The development of degree and certification programs that allow veterans to receive college credit for military experience, education, and training requires broad support within the institution. Providing orientation to and expectations for a CCH program before participation is essential.
- Prior Learning Assessments (PLAs) are an effective way to assess all veterans, regardless of
 occupation or background. PLAs enable veterans to demonstrate learning for which there is no
 standardized exam, complete degrees within shorter amounts of time, and reduce education
 expenses.
- 3. **Involve community and external groups.** Community employers, businesses, and veterans' support groups can leverage limited resources and provide valuable information on program design.
- 4. **Collaborate with industry contacts.** Meet regularly with industry contacts to promote awareness of the CCH program and facilitate feedback for ongoing program improvement.
- 5. **Make full use of Veterans Affairs (VA) work-study students.** The VA will pay for student veterans to work as faculty assistants, student advisors, peer advisors, and the like. Often, veterans are the best choice for working with other veterans.
- 6. **Use external resources to their full extent.** Attend military or veterans' conferences, join listservs, and seek guidance and feedback from local veterans' organizations. Use these resources to create an effective program for veterans.
- 7. Assess the fiscal impact of the program and make the information available to stakeholders. Fiscal impact assessments inform policymakers and potential funders of the program's success and give the college a deeper understanding of the benefits of the program.
- 8. Retain records of all military training or occupations that are evaluated, even if no credit is recommended. This documentation will become an invaluable resource for future evaluations.
- 9. Require faculty and staff members to attend Green Zone training—that is, training on how best to teach veterans who are students. Green Zone training creates an understanding of the military culture and improves faculty's ability to understand and address the unique needs of veteran students. ("Green Zone" is the military term for a safe place. Green Zone training helps participants understand how to serve veteran and military students.)

10. Offer student veterans refresher training in addition to awarding course credit. Student veterans need an opportunity to refresh the knowledge they gained in the service to perform satisfactorily on the standardized assessments used to measure competency-based learning.

4 CCH Capacity Building Program

- 5 On February 20, 2020, TWC issued a Request for Application (RFA) from eligible applicants to participate
- 6 in the CCH Capacity Building Program, which allows Institutions of Higher Education (IHEs) to develop or
- 7 improve upon their military evaluation processes by using a fully integrated system to identify and track
- 8 student veterans participating in the CCH program. The Texas Workforce Commission awarded \$757,271
- 9 dollars to four Institutions of Higher Education for the College Credit for Heroes Phase 8 Capacity
- 10 Building Grant.

1

2

3

14

15

16

17

18 19

20

21

22

28

29

- 11 The College Credit for Heroes Capacity Building Program is a two-year grant. The first 12-month period is
- for planning, and the second 12-month period is for implementation of a pilot period.
- 13 Four primary goals for the capacity building program are as follows:
 - Develop and document a pilot Military Transcript evaluation process that ensures academic credit will be awarded consistently to all veterans and service members submitting Military Transcripts for ten (10) common military courses or experiences.
 - Develop a sustainable tracking method for students participating in the CCH Program, accurately gauging the benefits students are receiving and confirming that processes and policies are being implemented consistently across the institution.
 - Recruit program champions from the current students, alumni, and faculty who are or have participated in the CCH Program to act as advocates and resources regarding the CCH Program.
 - Integrate CCH Program information into Veteran or Active Duty Service Member resources.

23 Program Reports

- 24 TWC and THECB staff continue to explore ways in which the program can continue to grow and to better
- 25 serve service members and veterans. Each fall, TWC conducts a work session in which agency staff and
- 26 IHE representatives come together to share best practices and to discuss next steps for the program.
- 27 Their discussions focus on the three major components of the CCH program:
 - Component 1: Acceleration Curricula
 - Component 2: Evaluations of Credit
- Component 3: Network of Partner Schools.

31 Component 1: Acceleration Curricula

- 32 The CCH Acceleration Curricula program calls for proposals from eligible Texas colleges and universities
- 33 to develop, modify, or replicate streamlined programs that translate military experience, education, and
- 34 training into civilian credentials to accelerate completion of degree, certification, and licensing

- programs. This acceleration allows veterans and service members to more easily and quickly enter the workforce. Programs developed under the grant must:
 - result in academic credit that leads to an associate degree or higher, which may include continuing education units or other similar workforce training certifications or credentials; and
 - provide a pathway toward one or more high-demand occupations, other than occupations predominately found in the public sector, as confirmed by the Local Workforce Development Board in the region in which the program will be implemented.
 - As of this report, 18 Texas colleges and universities have been awarded 31 grants, resulting in the creation of 91 acceleration curricula courses in fields such as emergency medical services, surgical
- technology, respiratory therapy, health information technology, nursing, cybersecurity, information
- technology, advanced manufacturing, logistics, wind engineering, and oil field technology.
- 12 <u>Examples of Acceleration Curricula, Phases I-VI</u>

3

4

5

6

7

8

9

14

15

16

17

18

19

20

21

22

23

24

25

26

27

28

29

30 31

32

33

34

- 13 Examples of programs resulting from CCH Acceleration Curricula grants include the following:
 - Lee College developed and implemented an accelerated curriculum for an Associate of Applied Science (AAS) degree in Logistics Management, a one-semester certificate of completion in Logistics and Supply Chain Management, and a Manufacturing Skills Standards Council Certified Logistics Technician (MSSC CLT) certification. The college also awarded 15 scholarships for veterans in the MSSC Clinical Lab Assistants (CLA) and CLT certification programs. Additionally, the school created internship partnerships with Walmart and United Parcel Service for logistics students and signed articulation agreements with American Intercontinental University and Lamar University.
 - Texas State University (TSU) created and implemented the Accelerate TX State project by
 developing various online prior learning assessment (PLA)-based curriculum. Veterans and
 service members have access to accelerated learning for employment areas that include
 athletics, business, business with computer information systems, criminal justice, engineering
 technology, geography information systems, health care administration, human resource
 development, occupational therapy, real estate, and social services. PLAs are used to accelerate
 veterans' abilities to earn up to 30 hours of college credit for noncollegiate training and/or 24
 hours of work-life learning, which can be applied toward a Bachelor of Applied Arts and
 - Tarrant County College Northwest Campus developed an accelerated Logistics and Supply Chain Management program where student veterans could earn two certificates of completion— Transportation Management and Warehouse Management –in two 16-week semesters. This timeline was accomplished by scheduling students to take seven 8-week semester courses and one standard 16-week semester course.

Examples of Acceleration Curricula, Phase VII

Dallas College - Military to Business Acceleration Program (MTBA) - In 2018, the Dallas College
Cedar Valley Campus, formerly known as Dallas County Community College District's Cedar
Valley College, received a Phase VII CCH grant to create a pathway program entitled Military to
Business Acceleration (MTBA). Cedar Valley faculty and staff, with assistance from the CCH staff
at Central Texas College, established an assessment process to translate veterans' and service
members' military education and training into academic credit. The Cedar Valley staff also
created a curriculum crosswalk plan that offers eight Accelerated Pathway Models for three AAS
degree programs.

The MTBA program was designed to offer an accelerated transition from military service into a civilian career in a variety of high-demand occupations. The objective of the program is to provide veterans and service members with opportunities to obtain optimal academic credit for their military experience and training, reducing the time required to earn a degree or certification.

According to the 2018 US Census Bureau American Community Survey, veterans constitute 3.62 percent of Dallas County's overall population. According to the most recent TWC Labor Market and Career Information data obtained through TexasLMI.com, projected employment growth in Texas from 2018 through 2028 is more than 12 percent, with growth in the Dallas area projected at more than 9 percent.

While these projections may be adjusted as a result of the COVID-19 pandemic, this growth will create openings in a variety of fields that require employees with training, education, and experience relevant to the business environment. The AAS degrees in Business Management, Business Administration, and Marketing, along with industry certifications available through Dallas College, provide the education required for entry and success in these targeted fields.

• Lone Star College - Accelerated Business Administration AAS Degree - Lone Star College (LSC) developed a model for awarding academic credit by evaluating military education using PLAs with the goal of implementing an institution-wide assessment system for its colleges. The faculty conducted a military crosswalk focused on two courses in the Business Administration AAS degree program: BMGT 1301 Supervision and BMGT 2303 Problem Solving and Decision Making. Veterans and service members may be awarded up to six workforce credit hours toward their AAS degree through the PLA process, reducing tuition costs and time needed to complete the program.

LSC also improved student veterans' services by implementing a new triage and case management system that focuses on military education and the evaluation process. The restructured Veteran Services department added a Director of Veteran Advising position and Advisor II and Coordinator I positions. The Veterans Advising Council was established to provide

a connection between student veterans and faculty for one-on-one review of academic plans before enrollment in degree programs. LSC also improved the intake process by implementing a software called Transferology that helps veterans efficiently make decisions on fields of study.

Component 2: Evaluations of Credit

5 Some Texas IHEs have partnered with the American Council on Education (ACE) and are using the ACE

- 6 online guide to evaluate military courses for academic credit. The guide lists recommended credit units
- 7 in academic disciplines as well as required learning outcomes, topics of instruction, and related
- 8 competencies. Exhibits within the ACE guide support credit recommendations for certain subject areas
- 9 and give specific guidance to registrars, deans, and other school officials looking to apply military
- 10 courses to their institutions' degree requirements.
- In addition to the use of the ACE guide, CCH-participating institutions continue to rely on local policies
- and processes for the evaluation and award of credit. It is during these evaluations that IHEs use
- innovative methods in measuring the depth of knowledge and skills and in awarding credit accordingly.
- 14 IHEs report that they use methods such as PLAs, credit by exam, and interviews. An overview of credits
- awarded as a result of those evaluations follows.

Average Credit Hours per Veteran: CCH Grantees and CCH Partner Schools

- 17 Data gathered through the HB 493 study for 2019 showed a significant reduction in the average credit
- hours per veteran awarded and transferred by both CCH grantees and CCH partner schools¹ from the
- 19 previous academic year. The average credit hours awarded per veteran dropped from 14.3 in 2018 to
- 20 5.2 in 2019.

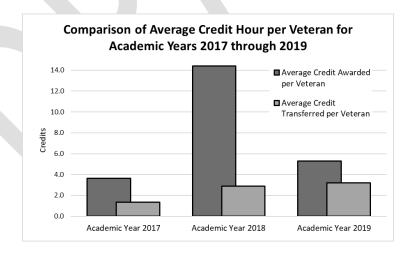
1

2

3

4

16



¹CCH partner schools are IHEs that collaborate with TWC throughout the program year and are asked to submit CCH data but did not operate under a 2019 CCH grant agreement with TWC.

- When considering the decrease in awarded credits, it is important to point out that there were some extenuating factors in collecting and verifying CCH data in spring 2020.
 - Some IHEs did not separate CCH HB 493 reporting data from the Veterans Administration (VA)
 education reporting data. IHEs are no longer required to report prior credit to the VA. Rather,
 the VA now reviews credit evaluations through compliance surveys. With this is mind, it appears
 that some IHEs did not differentiate between the CCH and VA programs and, as a result, did not
 adhere to the specifications of the HB 493 data request.
 - For the 2019 report, 14 CCH partner schools reported HB 493 data. In comparison, 26 IHEs provided data for the 2018 report.
 - Due to constraints created by COVID-19, it is reasonable to assume that some CCH partner schools were not able to place a high priority on providing CCH data. It is likely that the lower priority led to low and/or inaccurate reporting.
- 13 These factors had an adverse effect on the amount and accuracy of CCH data received for the 2019 HB
- 493 report. For the remainder of this program year, TWC staff will connect with CCH contacts at IHEs,
- discuss data collection efforts, and provide technical assistance as needed.

Average Credit Hours per Veteran: CCH Grantees vs. Non-CCH Grantees

- 17 The data is much more promising when looking only at those IHEs that operated as CCH grantees
- 18 throughout 2019 and that met the reporting requirements established in their CCH grants. When
- 19 analyzing the credit hour data by tracking CCH grantees versus non-CCH grantees separately, the
- 20 benefits to veterans at CCH grantee institutions becomes easier to discern.
- 21 A veteran who attended an IHE that participated in a CCH grant program was awarded an average of 15
- 22 credit hours. In comparison, a veteran who attended an IHE that did not participate in a CCH grant
- 23 program was awarded an average of four credit hours. There was also a significant difference between
- the number of credits transferred in by CCH grantee schools compared to non-CCH grantees.
- 25 Again, it is important to acknowledge that reporting from CCH grantees was received and verified per
- 26 grant requirements, thus making awards of credits to veterans easier to track and report. TWC remains
- 27 mindful that there is good work occurring in all CCH partner schools and is hopeful that data collection
- 28 efforts will improve across all schools, regardless of grantee status and of other challenges often
- 29 associated with data collection.

3

4

5

6

7

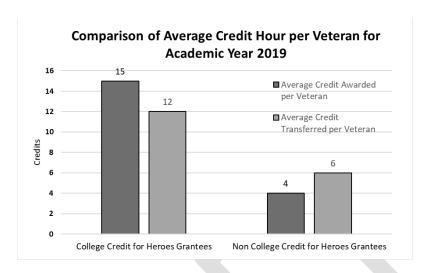
8

9

10

11

12



Component 3: Network of CCH Partner Schools

Since the award of academic credit is contingent upon approval of the receiving Texas college or university, awareness of and participation in the CCH program is imperative. In the early years of the program, schools signed a memorandum of understanding (MOU) to review evaluations completed via the CCH portal and made a commitment to award as many college credits as possible and as applicable.

- As the program matured, many schools transitioned away from CCH portal evaluations and the agreements made through early MOUs and developed their own evaluation systems based on local criteria, information listed in the Joint Services Transcript (JST), or a combination of the two. The JST (provided to active service members and veterans at no cost) is an "academically accepted document approved by the American Council on Education (ACE) to validate a service member's military occupational experience and training along with the corresponding ACE college credit recommendations" (https://jst.doded.mil/faq.html). The JST typically includes the following:
 - Service member data
- Military course completions for courses that have been evaluated by ACE
- Military occupations
- College-level test scores
 - Other learning experiences, including courses not evaluated by ACE
- Summary page

 An "Academic Institution Courses" page that includes degrees and certifications completed by the service member and courses completed using military tuition assistance (This final page is not included in the Army JST)

- 1 As of 2020, the CCH program is a growing network of schools with a majority relying on localized
- 2 evaluation and credit programs. Of the 14 institutions providing HB 493 survey data, all 14 followed
- 3 localized evaluation processes.
- 4 All institutions participating in the HB 493 survey recognize the value of military experience and remain
- 5 committed to supporting veterans as they enter and complete postsecondary education. For a list of
- 6 schools participating in the CCH program (past and present), see College Credit for Heroes Appendix 1:
- 7 CCH Partner Schools.

8 .

9

13 14

15

16

17

18

19

20

21

22

23

24

25

26

27

28

29

30

31

32

33

34

35

Highlights

- 10 The work accomplished by the partner schools throughout all components of the CCH program—
- acceleration curricula, evaluations of credit, and a network of schools—resulted in the following findings
- 12 and observations:
 - CCH is cost-effective and expedites veterans' transitions into the civilian workforce. Fiscal
 impact studies provided by partner schools through each of the phases of CCH demonstrate that
 veterans and service members, colleges and universities, and state and federal governments
 benefit from a program that recognizes the value of experience, education, and training gained
 by service members and awards college credit accordingly.
 - 2. Many IHEs participating in the CCH program have developed local evaluation systems in which faculty and/or administrator's complete evaluations and award credit according to local criteria. This localization is due in part to a desire to exert local control and to a requirement from the Southern Association of Colleges and Schools Commission on Colleges. The organization requires colleges to establish local processes for transferring credits earned at other colleges or credits awarded for prior learning.
 - 3. The majority of faculty and/or administrators at participating CCH schools prefer to complete local evaluations of military experience, education, and training. According to CCH contacts, evaluations based on local criteria and JSTs better align to programs of study within a specific college, better reflect a college's unique programs and services offered to veterans and alleviate any unknowns when receiving evaluations and/or awards of credit from other IHEs.
 - 4. Each veteran student's military experience is unique and should be addressed accordingly. In addition to localized evaluations and awards of credit for military experience, many Texas colleges and universities have established local support systems that include academic and personal support to ensure successful transitions from the military to postsecondary education and, ultimately, the workforce.
 - 5. Schools that award credit following competency-based interviews and/or assessments view this approach as a promising practice that warrants additional exploration. Competency-based

- education allows the veteran student to receive credit for successful demonstrations of knowledge and skills and to progress through a program at his or her own pace.
 - 6. The CCH program creates awareness of the value of military experience and promotes sharing of best practices in working with veterans transitioning from the military to the workforce.

 While a significant number of Texas colleges and universities participate in the CCH program, there is an equally significant number of IHEs that have developed local programs to support veterans. All entities—military, education, government—benefit when support strategies and best practices are shared. Going forward, CCH staff will encourage conversations among all entities, regardless of program, to ensure support and success for student veterans.

Supplemental

3

4

5

6

7

8

9

10

21

22

23

24

25

26

27

28

29

30

31

32

- House Bill (HB) 493, passed by the 85th Texas Legislature, Regular Session (2017), requires TWC, in
- 12 consultation with THECB, to report the number of academic credit hours awarded under the program
- 13 and applied toward a degree or certification program at an institution of higher education during the
- most recent academic year. The new reporting elements listed in HB 493, which went into effect January
- 15 1, 2018, are included in this report in the Appendices
- SB 806, passed by the 84th Texas Legislature, Regular Session (2015), requires the Texas Workforce
- 17 Commission (TWC), in consultation with the Texas Higher Education Coordinating Board (THECB), to
- 18 report annually to the legislature and the governor on program-related results, best practices, and
- 19 additional measures needed.
- 20 SB 806 requires TWC to report to the Texas legislature and the governor:
 - "measures needed to facilitate the award of academic or workforce education credit by
 institutions of higher education for military experience, education, and training obtained during
 military service;" and
 - "other related measures needed to facilitate the entry of trained, qualified veterans and military servicemembers into the workforce."
 - The following recommendations originated from final project reports submitted by colleges and universities participating in CCH:
 - Encourage Texas colleges and universities to adopt the 91 <u>streamlined curricula</u> developed by CCH colleges, facilitating awards of associate degrees, workforce licenses, and certifications upon approval by THECB.
 - 2. View the CCH program as a network of Texas colleges and universities that recognize the value of military experience, education, and training and offer successful education and support programs designed specifically for veterans.

- 3. Increase awareness of a CCH network across multiple entities, including IHEs, military installations, National Guard armories, and Reserve centers, and a variety of audiences, including veterans, employers, and other stakeholders.
- 4. Support the further development and growth of a network of CCH schools, enabling schools to:
 - a. share best practices, acceleration curricula, evaluation strategies, and lessons learned; and
 - b. build partnerships with local industries and military installations.
- 5. Highlight successes of locally developed programs to:

- a. foster a post-military, college-going culture, and
- b. enable veterans and service members to learn more about the services and programs offered by IHEs of their choice.
- 6. Establish a long-term (three to five years) CCH presence at two-year colleges. This long-term presence will help in the growth and sustainability of a CCH network by:
 - a. developing programs beyond the creation of individual pathways;
 - b. strengthening efforts to sustain and improve services to veterans;
 - c. allowing for sharing of best practices (for example, evaluations and assessments) in supporting student veterans;
 - d. creating new pathways that exceed the parameters of previous CCH grants;
 - e. increasing awareness of a CCH network; and
 - f. developing articulation agreements to increase transferability of credits among IHEs.
- 7. Create a CCH handbook to support local evaluation efforts and set forth guidelines, expectations, and desired objectives. The handbook could include orientation materials for administration, faculty, and staff, as well as a Green Zone template.
- 8. Encourage greater use of prior learning assessments (PLAs) and other competency-based models to maximize award of credit for military experience, education, and training. PLAs and competency-based and challenge exams award credit for demonstrated experience, saving student veterans valuable time and GI Bill benefits.
- 9. Encourage the development of articulation agreements between community colleges and fouryear educational institutions to enhance the academic progression of veterans and service members
- 10. Encourage collaboration among TWC, THECB, military installations in Texas, and colleges and universities (that is, members of a CCH network) to improve the award of college credit and the transition to the civilian workforce.
- 11. Highlight the fiscal impact of admitting veterans and service members to accelerated programs and awarding credit accordingly. Through acceleration, student veterans use fewer funds to earn degrees and certifications, greatly enhancing their chances for post-military success. Their success, in turn, ultimately benefits the growing Texas economy.

Skills Development Fund

2 Summary and Introduction

1

- 3 The Skills Development Fund grant program supports customized job skills training for incumbent and
- 4 new employees in collaboration with Texas public community and technical colleges and local
- 5 employers. Some of the Skills Development Funds are leveraged to support dual-credit high school and
- 6 college career and technical education programs, and training for veterans transitioning to civilian life.
- 7 Training provided advances the skills of existing workers and creates new job opportunities.
- 8 Business partners contribute to the success of Skills Development Fund grants through in-kind supports
- 9 including providing trainees' wages during training, the use of training space and equipment, funding a
- 10 portion of course costs as necessary, the provision of complementary courses that are not part of the
- 11 Skills Development grant, and salaries for staff who are assisting with the grant.
- 12 The 28 local workforce boards also support Skills Development Fund projects statewide by leveraging
- 13 resources and assisting in the alignment of stakeholders and partners. TWC works closely with
- 14 employers and training providers to ensure that training meets specific performance measures and
- 15 benefits the employer and trainees.
- 16 The Skills Development Fund grant program has provided training opportunities in partnership with at
- 17 least 4,572 employers to upgrade or support the creation of more than 398,125 jobs throughout Texas
- since the program's inception in 1996. The Texas Legislature allocated over \$18 million to the Skills
- 19 Development Fund for FY 2020.
- 20 The report highlights Texas Workforce Commission's (TWC) implementation of the Skills Development
- 21 Fund in partnership with public community and technical colleges, Texas A&M Engineering Extension
- 22 Service (TEEX), and Independent School Districts to meet workforce training needs for Texas businesses.
- 23 The report meets the requirements set forth by the 76th Texas Legislature, Regular Session (1999).

24 Program Reports

25 Skills Development Fund

31

- 26 In Fiscal Year (FY) 2020, the various TWC skills programs received 128 proposal submissions for a total
- dollar amount of \$34,894,165. These proposal applications were in response to regular Skills training
- 28 projects requested by business partners prior to the COVID-19 pandemic closures; a competitive dual
- 29 credit procurement; a competitive Foundational Skills procurement; and applications received in
- 30 response to the COVID-19 Special Initiative. These requests resulted in the following:
 - 25 Regular Skills grants funded with an average award of \$446,297;
 - Served 51 businesses;

- 1 o Supported the creation of 1,090 new jobs;
- 2 o Assisted with the upskilling of 5,474 existing jobs;
- 5 Dual Credit grants funded with an average award of \$185,884;
 - One Foundational Skills project funded for an award amount of \$401,288;
 - One Skills for Transition project funded for a grant award amount of \$500,000; and
 - 49 Skills COVID-19 Special Initiative projects funded for an average award of \$197,133.

7 Employer Contribution

4

5

6

- 8 Business partners contribute to the success of Skills Development Fund (Skills) grants through in-kind
- 9 supports which included, providing trainees' wages during training, the use of training space and
- 10 equipment, funding a portion of course costs as necessary, the provision of complementary courses that
- are not part of the Skills Development grant, and salaries for staff who are assisting with the grant.
- 12 These in-kind business partner contributions totaled over \$9,227,045 in FY 2020.
- 13 TWC aims to ensure the equitable distribution of SDF funds statewide to expand the state's capacity to
- 14 respond to rural and urban workforce needs.
- 15 Statewide, the average wage paid to workers trained with skills grants has increased from \$10.33 an
- 16 hour in FY 1996 to \$33.96 an hour in FY 2020.
- 17 Business, Workforce/Economic Development and Education Partners
- 18 The Skills Development Fund program has successfully provided training opportunities in partnership
- 19 with businesses, public community and technical colleges, economic development organizations and
- 20 TEEX for over 20 years.
- 21 Businesses of all sizes have worked with these stakeholders to develop customized and innovative
- training curriculums that are replicated and shared statewide.
- 23 The 28 local workforce boards continue to play a critical role in the alignment of stakeholders and
- 24 partners. During the last legislative session, this critical role was recognized further when the Texas
- 25 Labor Code, Chapter 303 was amended to add local workforce boards to the list of entities that are
- 26 eligible to sue SDF grants as an incentive to provide customized assessment and training. Their
- 27 knowledge of employer and employee needs and their ability to leverage resources serves as a key
- 28 driver for successful projects.

29

30

31 32

33

Special Initiatives under the Skills Development Fund Program

 Skills for Small Business - By providing training for Texas small businesses and their employees, the Skills for Small Business (SSB) program provides small businesses, in both rural and urban communities, the opportunity to respond to their operational needs by increasing the skills of their employees.

- This initiative provides training opportunities through existing courses offered by the participating local public community or technical college or TEEX to businesses with fewer than 100 employees.
 - In FY 2020, \$1,577,940 in training was approved to support small businesses throughout Texas.
 - Recruit Texas Recruit Texas provides leadership and direction to, and linkage among, employers, economic developers, economic development organizations, local workforce development boards, public junior colleges, and public technical institutes to address the employers' needs for recruitment and hiring for complex or high-skilled employment positions to facilitate employers' relocation to or expansion of operations in Texas. The program provides the opportunity for Fast-Track curriculum development including customized training necessary to facilitate complex and high-skilled business operations.
 - Skills for Transition The Skills for Transition program was designed to assist military service
 members who are preparing to separate from service within 365 days or have been discharged
 within 365 days with plans to remain in Texas. The program prepares military service members
 by translating their military skills into civilian terms, locating employment, completing shortterm certification programs or obtaining the appropriate licensure or certifications to compete
 in the job market.
 - The numerous training programs available to military personnel resulted in TWC making the hard decision to discontinue the program, and focus efforts on other veteran projects available to the agency. Only one grant was awarded to Central Texas College, which is located near Fort Hood, Texas, the largest military base in the nation. This \$500,000 grant award, of allows the college to continue with its successful training to transitioning military personnel by providing training in Automotive Service Technicians and Mechanics, Automotive Body and related Repairers, and Network and Computer Systems.

25 Dual Credit Program

- 26 The TWC Dual Credit grant program addresses local industry demands through expanded joint credit
- courses in partnership with local independent school districts and public community, state, or technical
- 28 colleges.

4

5

6

7

8

9

10

11

12

13 14

15

16

17

18 19

20

21

22

23

24

- 29 The program gives grantees the opportunity to enhance career and technical education (CTE) dual credit
- 30 programs through equipment purchases utilizing Skills Development Funds.
- 31 In FY 2020, TWC's Dual Credit Program:
 - received 41 proposals totaling \$7,020,612; and
- awarded 5 grants, with an average award of \$185,884.

1 Foundational Skills

- 2 The TWC Foundational Skills grant project was designed to provide employment readiness training
- 3 focused on industry skills to address the high demand for skilled workers in the construction industry
- 4 throughout the State of Texas. During the 86th Legislature (Regular Session), Rider 47 was approved,
- 5 allowing for up to \$500,000 to be awarded to a grantee that presented a project responding to certain
- 6 requirements, including entities accredited by the National Center for Construction Education and
- 7 Research (NCCER) as training sponsors; entities located in and serving urban centers to provide industry-
- 8 specific employment readiness targeting underserved communities in Texas. 10 proposal applications
- 9 were received in responses to a competitive procurement and one project was awarded to Galveston
- 10 College in the amount of \$401,288, providing training to 224 participants.

11 Skills Development Fund COVID-19 Special Initiative Grant Program

- 12 In 2020, the COVID-19 pandemic presented a unique challenge to the state and nation. To assist
- businesses with their retooling efforts in response to the pandemic, TWC developed the Skills
- 14 Development Fund COVID-19 Special Initiative Program, setting aside up to \$10 million in SDF funds that
- 15 remained available for grants after a majority of eligible entities and business partners shut-down due to
- 16 mandates put into place to help stop the spread of the pandemic. TWC implemented a streamlined
- 17 application process awarding funds to eligible grantees that allowed them to respond to immediate
- 18 training needs. During the fourth quarter of the Fiscal Year, almost 100% of the \$10 million set aside for
- 19 the initiative was awarded in grant funds, with awards ranging from \$50,000 \$250,000 (plus
- administrative fees). The overwhelming response to the program led the Commission to approve an
- 21 additional \$5 million for this Special Initiative enabling the agency to respond to continued business
- training needs during the pandemic.

23 In FY 2020, TWC's Skills COVID-19 Grants:

- Received applications for and awarded 49 COVID-19 grants from eligible applicants. This
 includes:
 - o 40 community and technical colleges; and
 - 9 local workforce development boards first time grantees as a result of H.B. 700, passed during the 86th Texas Legislature, Regular Session (2019)
- \$9,659,500 was awarded to the 49 grantees, with an average award of: \$197,133
- During the terms of these grant awards, over 5,700 individuals are expected to be trained.
- 31 As businesses struggled to re-open and remain open, active grantees also participated in retooling by
- 32 restructuring training in active grants to an online and hybrid platform, depending on the needs of the
- business partner. This allowed grantees to be ready to provide training as businesses re-engaged in
- 34 training projects.

24

25

26

27

28 29

1 Highlights

- 2 Skills Development Fund COVID-19 Training Initiative Highlights
- 3 The following projects played a vital role in the success for the COVID-19 Initiative:

4 Austin Community College

- 5 Austin Community College submitted an application for funding under COVID-19 Special Initiative after
- 6 quickly preparing and implementing a lengthy curriculum designed to be provided online. Training
- 7 focused on manufacturing, safety, leadership, and management. All training contained components
- 8 targeting business disaster recovery.

9 Lone Star College

- 10 Lone Star College submitted an application for funding, prepared to respond to a variety of training
- requests, from driver training, to healthcare, Information Technology, and oil and gas industry needs.
- 12 Companies have sought training focusing on retooling manufacturing lines to produce needed COVID-19
- 13 response products, and include a focus on hazardous materials, chemical formulations, programmable
- logic controllers, troubleshooting equipment failures, safety, logistics and supply chain management.

15 Workforce Solutions South Texas

- Workforce Solutions South Texas (Workforce Solutions) was one of nine Local Workforce Development
- 17 Areas applying for Skills funds for the first time. Workforce Solutions had access to a variety of
- 18 curriculum through various training providers, including the Texas A&M Engineering Extension Service.
- 19 Training focused on laid off and furloughed employees needing to reskill to enter alternative
- 20 employment sectors such as transportation, logistics, healthcare, information technology, and
- 21 construction. Additionally, training focused on businesses intent on reopening and requesting business
- 22 continuity training and disinfection protocols.
- 23 Skills Development Fund Highlights
- 24 McLennan Community College Waco and McGregor
- 25 Vossloh Fastening Systems America Corporation and Sonoco Flexible Packaging, Co., Inc. was awarded
- an SDF grant in the amount of \$329,683 to train 111 employees which included 24 new and 86
- 27 incumbents to address the manufacturing industry. Operations differ from Vossloh Fastening Systems
- American Corporation in McGregor and Sonoco Flexible Packaging, Co., Inc. in Waco. However, training
- 29 goals align. Vossloh manufactures rail-to-tie fasteners for the railroad industry. Sonoco prints
- 30 recloseable bags and specialty pouches. The grant gave both companies the business expansion and
- 31 equipment purchase necessary in specialized manufacturing with emphasis on operational efficiency,
- 32 organizational safety, and Lean initiatives. Upon completion of training, business partners anticipate

- 1 increased efficiency and output; cross-trained team members; improved safety and customer service;
- 2 and increased technical skills.
- 3 "Alps Logistics (USA), Inc., Universal Metal Products, Inc., and Kenneth Fox Supply Company, like the rest
- 4 of Texas, need skilled workers who can continue adapting in an everchanging and highly competitive
- 5 market. This Skills grant helps ensure local employers have access to the workers they need while also
- 6 providing opportunities for our workforce to receive training that will lead to fulfilling careers in high
- 7 demand fields." -State Senator Juan "Chuy" Hinojosa
- 8 "This grant is a wonderful example of collaboration across government, education and private sector
- 9 employers to strengthen our workforce and grow our economy. Through this partnership, we're able to
- 10 assist key, local employers in developing high-skilled workers and create stable, high-paying jobs right
- 11 here in South Texas." State Representative Bobby Guerra

12

13

South Texas College – McAllen and Pharr

- 14 Alps Logistics (USA), Inc., Universal Metal Products, Inc. and Kenneth Fox Supply Company were
- awarded an SDF grant in the amount of \$332,042 to train 181 employees which included 45 new and
- 16 136 incumbents to address productivity and efficiency in business operations. Alps Logistics (USA), Inc.
- 17 and Universal Metal Products, Inc., are both in McAllen and Kenneth Fox Supply Company is in Pharr.
- 18 Alps specializes in just-in-time manufacture and delivery of electronic components. Universal Metal
- 19 Products manufactures automotive and appliance products. Kenneth Fox Supply Company manufactures
- 20 packaging solutions for fresh produce. Upon the completion of the training, business partners anticipate
- 21 decreased accidents; reduced waste; increased productivity; increased financial gains; improved
- 22 customer turn-around time, and increased innovation.
- 23 "This grant is a wonderful example of collaboration across government, education and private sector
- 24 employers to strengthen our workforce and grow our economy. Through this partnership, we're able to
- 25 assist key, local employers develop high-skilled workers and create stable, high-paying jobs right here in
- 26 South Texas." Senator
- 27 "Alps Logistics (USA), Inc., Universal Metal Products, Inc. and Kenneth Fox Supply Company, like the rest
- 28 of Texas, needs skilled workers who can continue adapting in an everchanging and highly competitive
- 29 market. This Skills grant helps ensure local employers have access to the workers they need while also
- 30 providing opportunities for our workforce to receive training that will lead to fulfilling careers in high
- 31 demand fields." State Representative

Trade Adjustment Assistance

2 Summary and Introduction

- 3 The Trade Adjustment Assistance (TAA) program helps workers impacted by international competition
- 4 due to increased imports or outsourcing of U.S. jobs transition into long-term suitable employment.
- 5 These workers will find resources for retraining, relocation allowances and job search assistance while
- 6 also gaining access to Trade Readjustment Allowances, Reemployment Trade Adjustment Assistance and
- 7 Health Coverage Tax Credits. The number of participants receiving services and benefits varies, based on
- 8 the specific TAA-related certification. 74% of workers who completed TAA services in FY 2020 found
- 9 employment within 6 months after program completion exit.
- 10 This report describes the services and outcomes for TAA-certified workers who participated in or
- completed training in the TAA program during FY 2020. During FY 2020, 183 workers applied for TAA
- services or benefits and an estimated 1,214 workers participated in TAA-supported training services for
- 13 occupations such as truck driving, cosmetologist, heating, air conditioning and refrigeration mechanic,
- 14 welders, network and computer systems administrators and business operations managers.
- 15 TAA-certified workers addressed in this report were certified under and subject to the rules of the Trade
- 16 Act of 1974, the Trade Act of 2002, the Trade and Globalization Adjustment Assistance Act of 2009, the
- 17 Trade Adjustment Assistance Extension Act of 2011, or the Trade Adjustment Assistance Reauthorization
- 18 Act of 2015.

27

28

29

1

19 Program Reports

- 20 TAA Program Eligibility
- 21 A TAA petition identifies a specific worker group at a firm and potentially covers all individuals in that
- 22 group. If a worker is laid off, a petition must be submitted within one year of the layoff for that worker
- 23 to be covered and certified under a US Department of Labor (DOL)—approved TAA petition.
- 24 A group of workers may be eligible for TAA if their jobs are lost or threatened due to trade-related
- 25 circumstances, as determined by a DOL investigation. These circumstances may include:
- an increased number of imports of articles or products;
 - a shift in production to or an acquisition of services or articles from any foreign country by the worker group's company;
 - an employer's loss of business from a customer with TAA-certified workers; or
- the International Trade Commission's identification of the employer as trade-injured.
- 31 After the investigation, DOL determines group eligibility to apply for TAA benefits and services. Once
- 32 DOL issues a determination, the Texas Workforce Commission (TWC) contacts the employer to secure

- 1 individual worker eligibility, which is predicated on separation due to lack of work (that is, a layoff). TWC
- 2 notifies workers of their potential eligibility, at which time the workers may apply for services at
- 3 Workforce Solutions Offices.

4 TAA Benefits and Services

- 5 If a worker is a member of a DOL TAA-certified group, the worker may be eligible for the following
- 6 benefits and services at a Workforce Solutions Office:

7 Employment and Case Management Services

8 Skill assessments, career counseling, support services, information on training, and more.

9 Training

10 Up to 130 weeks of occupational training.

11 Trade Readjustment Allowances

- 12 Up to 130 weeks of wage subsidies for workers enrolled in training within 26 weeks of their trade-
- related layoff or the petition certification, whichever date is later.

14 Alternative/Reemployment Trade Adjustment Assistance

- 15 A wage subsidy, available to workers age 50 or over who are reemployed at annual wages of \$50,000 or
- 16 less.

17 Job Search Allowance

18 Reimbursement for costs of job search outside the worker's local commuting area.

19 Relocation Allowance

20 Reimbursement for relocation costs for a job outside the worker's local commuting area.

21 Health Coverage Tax Credit

- 22 Administered by the Internal Revenue Service, this program provides assistance with the payment of
- 23 premiums for qualifying health insurance.
- 24 For additional information on TAA benefits and services, visit TWC's website at www.twc.state.tx.us,
- 25 click on the *Programs & Services* tab, and select the **Trade Adjustment Assistance** link.

26 Highlights

- 27 During FY 2020, the Texas workforce system provided the following TAA services and outcomes:
 - 1,621 workers were determined potentially TAA eligible and outreached for service provision.

- 183 workers applied for TAA services or benefits.
 - 1,214 workers participated in TAA-supported training services. The most common training occupations supported were:
 - o Truck Drivers, Heavy Equipment Drivers, and Tractor-Trailer Drivers;
 - Hairdressers, Hairstylists, and Cosmetologists;
 - Heating, Air-Conditioning, and Refrigeration Mechanics and Installers;
 - Network and Computer Systems Administrators; and
 - General and Operations Managers.
- 9 104 workers participated in vocational and remedial training programs, either integrated or conducted concurrently at the same school.
- 11 The following TAA performance results were attained in FY 2020:
- 584 workers (74.3 percent) entered employment.
- 93 percent of workers entering employment retained employment over the following three
 quarters.
- Workers securing employment regained 93 percent of pre-program-participation wage levels,
 based on a six-month follow-up.
 - 75 workers participated in basic skills enhancement during TAA-supported training.
- 18 The following were the most common sectors in which workers secured employment:
- Manufacturing

2

3

4

5

6

7

8

17

- Administrative and Support
- Waste Management and Remediation Services
- Health Care and Social Assistance
- Wholesale Trade

24 Supplemental

- 25 TAA is a federal program that assists US workers who have lost or may lose their jobs as a result of
- 26 foreign trade. TAA seeks to provide adversely affected workers with opportunities to obtain the skills,
- 27 credentials, resources, and support necessary to become reemployed. TAA services and benefits are
- 28 administered by TWC in cooperation with Texas' 28 Local Workforce Development Boards.
- 29 The first step to receiving TAA benefits and services is to file a petition online or by mail with DOL.
- 30 Petitions may be obtained online or at Workforce Solutions Offices and may be filed by:
- three or more workers in the same firm or subdivision;
- the workers' employer;
- a union official or other duly authorized workers' representative; or

- designated TWC or Workforce Solutions Office staff.
- 2 Upon receiving a petition, DOL initiates an investigation to determine whether the circumstances of the
- 3 layoff meet the group eligibility criteria established by the Trade Act of 1974, as amended.



WorksWonders: Texas Purchasing from People with Disabilities program

3 Summary and Introduction

1

2

- 4 The Texas Purchasing from People with Disabilities, commonly referred to as State Use Program, assists
- 5 individuals with disabilities transition toward independence and provides direct benefits to these
- 6 individuals by offering stable, vocational rehabilitation in their own communities. This training results in
- 7 meaningful employment and fair wages which promotes self-sufficiency for employees of the program.
- 8 Administered by TWC, its daily operations are managed by WorkQuest, a central nonprofit agency, and
- 9 the program is marketed as WorksWonders.
- 10 Through a partnership with Community Rehabilitation Programs (CRPs), 5,475 Texans with a wide range
- 11 of disabilities were employed in 106 local nonprofit CRPs in FY 2020. These individuals, whose disabilities
- include mental health condition (1,393), intellectual disability (1,103), physical impairment (777),
- 13 chemical disorder (452), learning disability (475), visual impairment (370), deaf or hard of hearing (135),
- brain injury (37) and varying other disabilities (733), earned a combined total of more than \$50.8 million
- in wages from products or services purchased by city, county, state or federal agencies, schools, and
- 16 political subdivisions through the WorksWonders program.
- 17 In FY 2020 efforts to increase TWC's purchase of products sold through the State use program resulted
- in TWC being recognized as one of the top 10 customers of the program during the 2020 Annual Artie
- 19 Lee Hinds Awards.

20 Program Reports

- 21 Comptroller Cooperation and Exception Reporting
- 22 Due to the interlocking roles and responsibilities of TWC and the Texas Comptroller of Public Accounts
- 23 (CPA) regarding the State Use Program, both entities entered into a Memorandum of Understanding in
- 24 2020. The further defines each agency's responsibilities in administering the WorksWonders Program. It
- 25 also outlines duties and responsibilities related to communications and oversite of the CNA and CRPs
- 26 certified to participate in the Program.
- 27 To ensure customer satisfaction, TWC entered into a quality testing contract with Texas State University.
- 28 The university's Engineering Department will provide third-party testing services for new and existing
- 29 products to help maintain the highest quality standards for the Program.
- 30 There are 106 CRPs employing individuals with disabilities who produce products or provide services for
- 31 the Program. State agencies are required by statute to purchase these products and services.

- 1 Agencies are not required to purchase State Use products or services that do not meet agency
- 2 specifications for Quality, Quantity, Delivery Time, Life Cycle Cost, or Testing/Inspection. If a State Use
- 3 product or service is purchased from another source, the agency must document which of the five
- 4 allowable exceptions is the reason.
- 5 **Exception for Quantity.** Quantity exceptions can be made when WorkQuest has a minimum order
- 6 requirement that is more than is needed by the agency, or when an agency has a need for a quantity
- 7 greater than WorkQuest is able to fill.
- 8 **Exception for Quality.** Quality exceptions can be made when a WorkQuest good or service does not
- 9 meet specific performance standards.
- 10 Exception for Delivery Time. Exceptions based on delivery time may only be made after WorkQuest has
- 11 been contacted and WorkQuest has confirmed its inability to meet an essential schedule or delivery
- 12 date requirement.
- 13 Exception for Life Cycle Costs. Life cycle cost exceptions can be made when the purchaser determines
- the WorkQuest product or service is not the most cost-effective option to meet the business
- 15 requirements of the agency.
- 16 Exception for Testing/Inspection. Testing/Inspection exceptions can be made when a WorkQuest good
- 17 or service has been tested or inspected and does not meet the customer's need.
- 18 CPA provides a monthly purchasing summary, and a record of agencies reporting exceptions, not
- 19 reporting, or those having no exceptions. For more information, go to the Texas Comptroller of Public
- 20 Accounts: Texas Purchasing from People with Disabilities (State Use Exceptions Report). Link:
- 21 http://www.txsmartbuy.com/tppd/exceptions
- 22 WorksWonders: Employment Initiatives
- 23 To best align the mission of the Program with TWC's employment initiatives related to individuals with
- 24 disabilities, WorksWonders Program oversight was transitioned to TWC-VR in October, and the Office of
- 25 Disability Employment Strategies was created. This new department oversees both the PPD Program
- and the BET Program. The PPD Program also accomplished its goal of fully staffing the newly created
- 27 division.
- 28 Through TWC-VR's oversight, the Program will further expand the employment of individuals with
- 29 disabilities while promoting WorksWonders competitive integrated employment initiatives. One
- 30 important component of this relates to staff development and career counseling provided by CRPs to
- their employees with disabilities working on WorksWonders contracts. As a requirement of the Program,
- 32 each of these individuals must have a Person-Centered Plan on file to document steps the CRP will take
- 33 to assist the employee in meeting their individual employment goals and match their skills and desires
- with the tasks being performed at the CRP.

- 1 In collaboration with WorkQuest, TWC has developed an Employee-Centered Vocational Assessment
- 2 Plan tool which will assist CRPs in fulfilling this requirement. This new standardized assessment tool will
- 3 promote staff development and career counseling initiatives and identify the supports needed to help
- 4 match individuals with their desired employment outcomes. CRPs are required to have an Employee-
- 5 Centered Vocational Assessment Plan on file for each individual with a disability working on
- 6 WorksWonders contracts.
- 7 To promote integrated employment opportunities in the community, TWC entered into a work training
- 8 contract with WorkQuest and a CRP. Under this contract, individuals with disabilities are placed into
- 9 contracts within the community which have been identified to provide on-site vocational training
- 10 opportunities while earning competitive wages. Individuals employed through this contract earn
- valuable skills through placements in businesses, such as HEB, Walgreens, and Doubletree Hotels.
- 12 Matching the goals and desired employment outcomes of individuals with disabilities is an important
- 13 function provided by CRPs. Through vocational assessments and other supports, CRP staff provide
- 14 Program employees with the skills necessary to ensure that they can perform effectively in competitive
- and integrated work environments.
- 16 Of the 106 CRPs participating in the WorksWonders Program, 99 offer vocational rehabilitation and
- outplacement services to their employees in an attempt to secure competitive employment that meets
- 18 their strengths and capabilities. These services include but are not limited to: adaptive visual equipment
- 19 training, chemical/alcohol dependency counseling, educational training, financial planning, high school
- 20 equivalency prep courses, interview coaching, job coaching, job placement services, job skills training,
- 21 and supported employment services.
- 22 Placing individuals with disabilities in jobs they want as a career and are ideally suited for, through
- 23 vocational rehabilitation and outplacement services, has resulted in better retention, higher
- 24 productivity, more consistency, and higher overall team satisfaction. These individuals are great hires,
- 25 because they thrive on routine and standardization.
- 26 Due to the influence of these services and the positive effect they have on the employees who use
- them, 2,940 individuals with disabilities were placed in either competitive integrated employment or
- 28 non-direct labor positions within their CRP.

| CRPs providing career counseling or other related services for employees with | 99 |
|---|----|
| disabilities | |
| CRPs not providing career counseling or other related services for employees with | 7 |
| disabilities | |

- 1 Wages and Hours for Employees with Disabilities
- 2 A small number of CRPs participating in the WorksWonders Program utilize a special wage certificate
- 3 issued by the U.S. Department of Labor under Section 14(c) of the Fair Labor Standards Act (29
- 4 U.S.C.214(c)) to pay certain workers with significant disabilities at a rate below the federal minimum
- 5 wage. The allowable "commensurate" wage rate involves documentation and calculations of a worker's
- 6 abilities and productivity and permits the CRP-employer to pay a lower hourly wage rate approved by
- 7 the Department of Labor. The process is subject to regular auditing and oversight and permits certain
- 8 CRPs to offer employment to individuals who may otherwise be unemployed.
- 9 Senate Bill 753 passed by the 86th Legislature became effective September 1, 2019 and amended
- 10 Chapter 122 of the Human Resources Code to require CRPs that are participating in the State Use
- 11 Program to pay their employees not less than the federal minimum wage. The bill also requires TWC to
- assist CRPs with the development of transition plans to address the payment of subminimum wages to
- 13 workers employed under State Use contracts through the WorksWonders Program and provide
- information to ensure the increased wages will not affect the worker's eligibility to receive federal
- 15 benefits.
- 16 TWC successfully established a Transition and Retention Plan tool for those CRPs paying less than
- 17 minimum wage to increase employee wages to at or above the federal minimum wage. PPD and
- 18 WorkQuest staff will assist the affected CRPs in developing goals and milestones which will help the
- 19 CRPs transition these employees with the objective of retaining as many workers on WorksWonders
- 20 contracts as possible.
- 21 The number of CRPs paying wages below the federal minimum wage continues to decrease year-over-
- 22 year, as more CRPs work to increase employee wages. The number of CRPs participating in the
- 23 WorksWonders Program paying special minimum wages utilizing a 14(c) certificate decreased by 50% or
- 24 2 CRPs last year. The direct labor hours worked by individuals making less than minimum wage
- decreased almost 42% compared to the previous year. This number will continue to decrease as the
- remaining CRPs transition employees to the federal minimum wage by September 2022, if possible.
- 27 Program Response to COVID-19 Challenges
- 28 Despite unexpected challenges linked to the onset of COVID-19, the WorksWonders Program continued
- 29 to successfully serve its customers and the individuals with disabilities employed at CRPs during the
- 30 pandemic. As new information was released related to public health concerns, Program stakeholders
- 31 worked closely with TWC to monitor current restrictions, information, and best practices. The utmost
- 32 priority was always to maintain a safe work environment for Program employees and customers.
- 33 During the initial spread of the virus, and while public offices were unable to allow outside visitors,
- 34 contracts were affected in multiple ways. Some customers reduced the frequency of their services,
- 35 while other contracts were temporarily suspended. Reacting to these challenges required WorkQuest

- 1 and CRPs to work daily with agencies to understand office closures, emergency needs, and facilitate
- 2 changes in scopes of work. TWC, WorkQuest, and CRPs also transitioned essential employees to remote
- 3 work environments when possible, while continuing to meet the mission of the Program and provide
- 4 products and services to customers.
- 5 Reduced or suspended services resulted in the possible loss of wages for individuals working under the
- 6 Program. To reduce the financial hardships on their employees with disabilities unable to work, CRPs
- 7 utilized grants, government loans, or other resources to maintain wages when possible. WorkQuest also
- 8 made available technical assistance grant funds to relieve unforeseen costs or lost revenues. Because of
- 9 these efforts, the Program was able to avoid the loss of income for many individuals.
- 10 Due to public health concerns related to the spread of COVID-19, WorkQuest was deemed an essential
- 11 provider and received multiple emergency requests for services and products. CRPs worked rapidly to
- 12 increase inventory on essential items such as personal protective equipment (PPE) and
- cleaning/disinfecting products. The Austin Lighthouse, for example, added additional work shifts to
- 14 accommodate the dramatically increased demand for products in its hand sanitizer line.
- 15 CRPs providing essential cleaning services to WorksWonders customers educated their employees on
- 16 constantly evolving CDC best practices. To assist in promoting a safe work environment and quality
- 17 services for customers, WorkQuest provided CRPs free training from industry experts on proper ISSA
- 18 (International Sanitary Supply Association)-approved cleaning procedures during a COVID-19 outbreak.
- 19 Front line employees received up-to-date training on avoiding the virus and how to adequately disinfect
- a possibly contaminated location.
- 21 With employee health and safety being the top priority, CRPs ensured all employees were given
- 22 appropriate PPE while working. A nationwide PPE shortage during the initial months of the pandemic
- 23 created challenges in purchasing this equipment. Working with a national partner, WorkQuest provided
- sources for CRPs to purchase PPE and, in some cases, acquired the PPE for distribution at no cost.
- 25 Due to the vulnerability of the population the Program serves, many individuals were forced into self-
- 26 isolation and unable to come to work. Several group homes were locked down and State Supported
- 27 Living Centers were unable to leave their facilities and had to suspend crew operations. Some CRPs, for
- 28 example, used supervisors to temporarily continue work for employees sheltering-in-place on essential
- 29 contracts. To meet increased customer needs, while being mindful of employee concerns, TWC took into
- 30 consideration that CRPs may have not been able to fully staff contracts and meet some Program staffing
- 31 requirements. Making these considerations allowed necessary contracts to continue and ensured jobs
- would still be available when individuals with disabilities were able to return to work.
- 33 TWC, WorkQuest, CRPs, and most importantly, WorksWonders Program employees worked
- 34 determinedly to continue producing essential products and services, while maintaining worker safety

- during the unprecedented public health crisis. Through these efforts, state agencies and other entities
- were able to safeguard their own employees' health and carry on providing valuable services to Texans.

Highlights

3

- 4 In 2020, 5,475 Texans with disabilities were employed in 106 nonprofit Community Rehabilitation
- 5 Programs (CRPs) across the state that participate in the WorksWonders Program. These individuals,
- 6 whose disabilities include mental health condition (1,393), intellectual disability (1,103), physical
- 7 impairment (777), chemical disorder (452), learning disability (475), visual impairment (370), deaf or
- 8 hard of hearing (135), brain injury (37) and varying other disabilities (733), earned a combined total of
- 9 more than \$50.8 million in wages in 2020, an increase of almost 4% over the previous year.

| Year | Texans Employed Through WorksWonders Sate Use Program: |
|------|--|
| 1980 | 22 |
| 1985 | 1,575 |
| 1990 | 3,236 |
| 1995 | 4,602 |
| 2000 | 5,301 |
| 2005 | 7,811 |
| 2010 | 6,936 |
| 2015 | 6,268 |
| 2020 | 5,475 |

10

- E.Q.U.I.P. Enterprises, Inc.: Providing Training and Opportunity for Texans with Disabilities
- 12 The southbound Live Oak County Safety Rest Area just outside of San Antonio is consistently busy as
- those on road trips or lengthy commutes stop to stretch their legs or use the restroom. Fernando
- 14 Rodriguez is there to greet as many of them as he can—while adhering to social distancing guidelines.
- 15 Rodriguez is an employee of E.Q.U.I.P. Enterprises, Inc., a San Antonio-based vocational rehabilitation
- nonprofit that is also part of the State Use WorksWonders Program. Since he began at E.Q.U.I.P., a
- 17 Community Rehabilitation Program (CRP), Rodriguez has overseen the rest area. He makes sure it's
- clean, that restrooms are stocked with soap and paper products, and the grounds are maintained. As
- part of his daily tasks, he replaces toilet paper, takes out trash, scrubs windows, mops floors, rakes

- 1 gravel, sweeps sidewalks and pressure washes the parking lots. Since the onset of the coronavirus
- 2 pandemic, his job has been especially crucial in keeping people healthy and safe. It keeps him busy, but
- 3 that's how he prefers it.
- 4 "I like to do it all," Rodriguez said. "I don't want to stay home all day. I'd rather be busy, and I'm a bit of
- 5 a workaholic!"
- 6 E.Q.U.I.P.'s mission is to provide a purpose and a passion for people with disabilities, something that
- 7 rest area manager Jeff Croom sees as an honor.
- 8 "What we do is important and relevant because you can see how much it means to our employees,"
- 9 Croom said. "It makes me proud to work for a company that places that kind of emphasis on helping
- 10 people."
- 11 Since 2007, E.Q.U.I.P. has provided employment for individuals with disabilities in order to help them
- 12 become more independent, productive and accomplished. The jobs its employees do serve the wider
- public, creating a valuable relationship between the CRP and its customers.
- 14 Currently, E.Q.U.I.P. oversees 20 safety rest areas through contracts with the Texas Department of
- 15 Transportation (TxDOT), and the organization's reach is still growing. In addition to TxDOT facilities, the
- 16 company also services Texas Health and Human Services offices and Texas military bases.
- 17 One of the organization's main goals is to provide job training for employees so they can obtain jobs in
- 18 the private sector if they want to.
- "Our company culture is a compassionate one," Croom said. "We are excited to see our employees take
- 20 what they learn from us and go on to other positions, but we love having them here for a while, too!"
- 21 Being a CRP in the WorksWonders Program helps E.Q.U.I.P. gain contracts with the state agencies they
- serve, as well as find new employees through referrals from those state agencies. This help allows the
- organization to focus on making a difference in the lives of people with disabilities.
- 24 The Lighthouse for the Blind of Fort Worth: A beacon of hope and opportunity
- 25 The Lighthouse for the Blind of Fort Worth has long been a place where people come to find a sense of
- 26 fulfilment and purpose.
- 27 The community rehabilitation program (CRP) got its start in 1935, when a blind woman named Willie
- 28 Faye Lewis came to Fort Worth from Dallas to meet with city leaders and propose putting blind
- 29 individuals to work. Since then, the Lighthouse has been a beacon of hope and opportunity for blind and
- 30 visually impaired people in the area.
- 31 The president and CEO of the Lighthouse, Platt Allen, is proud of the Lighthouse's long history of serving
- 32 the blind community.

- 1 "This organization has just two tasks," Allen said. "One, to provide rewarding, meaningful and
- 2 challenging employment opportunities for people who are blind and visually impaired, and two, to
- 3 provide services to the community that help people attain the level of independence they desire."
- 4 As a CRP with the State Use WorksWonders Program, the Lighthouse offers three distinct programs:
- 5 Industrial Operations and Sales, Client Services and Community Outreach.
- 6 Allen says diversification of products is important to the success of the organization.
- 7 "We cross-train most of our employees on more than one product, so there's always a job for them to
- 8 do. Because we can move folks around instead of sending them home, we are able to maintain full
- 9 employment."
- 10 At the Lighthouse, Kara Botschon can be found assembling drug testing kits, inputting data on a
- computer in the optical lab, moving boxes on a pallet jack, grinding lenses to fit specific prescriptions or
- working on any number of other tasks.
- 13 A true chameleon at her job, Botschon jumps in to assist with any number of roles.
- 14 "I'm a perfectionist and very detail-oriented, which makes this job a good fit for me," Botschon said.
- "When I leave for the day, I feel like I've accomplished something that's going to help people."
- 16 The Lighthouse also serves the wider vision-impaired community of Fort Worth in various ways,
- 17 including providing eyeglasses for the Alexander Vision Center at Cook Children's Hospital. The
- organization is also part of the North Texas Vision Coalition, comprised of businesses serving the blind
- 19 community and helping identify any gaps in service.
- 20 While some of the products that Lighthouse employees make are distributed all over the country, most
- of the volume is provided to organizations within the state of Texas. For example, employees work on
- 22 copy paper contracts for state agencies, such as the comptroller and Attorney General's office, Texas
- 23 Health and Human Services Commission, Texas Department of Insurance, Texas Department of Criminal
- 24 Justice and Texas Department of Agriculture. The CRP manufactures 36 different styles of foam cushion
- 25 boxes, 30 different diameters of paper wound tubes and end caps, 18 styles of drug testing devices, zip-
- ties, pen and pencil sets, digital watches, flashlights, shooting targets for the Texas Department of Public
- 27 Safety, a full line of weed killers for the Texas Department of Transportation and the Texas Parks and
- 28 Wildlife Department, and more.
- 29 Allen, Botschon and others at the Lighthouse want people to realize that a lack of vision doesn't mean a
- 30 lack of independence or purpose. Lighthouse employees have jobs that are rewarding, financially
- 31 competitive and fulfilling—while also being an essential service to the state agencies they supply.

College Credit for Heroes Appendices

2 College Credit for Heroes Appendix 1: CCH Partner Schools

- 3 1. Alamo Community College District (San Antonio College)
- 4 2. Angelo State University
- 5 3. Austin Community College District (Eastview College)
- 6 4. Brookhaven College

- Cedar Valley College
- 8 6. Central Texas College
- 9 7. Clarendon College
- 10 8. College of the Mainland
- 9. Dallas County Community College District
- 12 10. Del Mar College
- 13 11. Eastfield College
- 14 12. El Centro College
- 15 13. Galveston College
- 16 14. Grayson College
- 17 15. Houston Community College
- 18 16. Lee College
- 19 17. Lone Star College System
- 20 18. McLennan Community College
- 21 19. MediSend College of Biomedical Engineering
- 22 20. Mountain View College
- 23 21. National University, Texas locations
- 24 22. Northwood University
- 25 23. Our Lady of the Lake University
- 26 24. Parker University
- 27 25. Prairie View A&M University
- 28 26. Richland College
- 29 27. Tarleton State University
- 30 28. Tarrant County College District
- 31 29. Temple College
- 32 30. Texas A&M International University
- 33 31. Texas A&M University
- 32. Texas A&M University at Galveston
- 35 33. Texas A&M University Health Science Center
- 36 34. Texas A&M University–Central Texas
- 37 35. Texas A&M University–Commerce

- 1 36. Texas A&M University—Corpus Christi
- 2 37. Texas A&M University–Kingsville
- 3 38. Texas A&M University—San Antonio
- 4 39. Texas A&M University—Texarkana
- 5 40. Texas State Technical College System
- 6 41. Texas State Technical College–Harlingen
- 7 42. Texas State University
- 8 43. Texas Tech University
- 9 44. Texas Women's University
- 10 45. Vernon College
- 11 46. West Texas A&M University
- 12 47. Western Governor's University–Texas

13 CCH Acceleration Curricula Partner Schools

- 14 1. Alamo Community College District (San Antonio College)
- 15 2. Angelo State University
- 16 3. Austin Community College District (Eastview College)
- 17 4. College of the Mainland
- 18 5. Dallas County Community College District
- 19 6. Grayson College
- 7. Houston Community College
- 21 8. Lee College
- 22 9. Lone Star College System
- 23 10. Tarrant County College District
- 24 11. Temple College
- 25 12. Texas A&M University—San Antonio
- 26 13. Texas State Technical College—Harlingen
- 27 14. Texas State University

1 College Credit for Heroes Appendix 2: House Bill 493 Report, 2018–2019

2 Academic Year

- 3 Number of Academic or Workforce Education Semester Credit Hours Awarded
- 4 Listed below are "the number of academic or workforce education semester credit hours awarded
- 5 under the program and applied toward a degree or certification program at an institution of higher
- 6 education during the most recent academic year, disaggregated by the subject area for which the credit
- 7 hours are awarded" in accordance with HB 493, 85th Texas Legislature, Regular Session (2017).
- 8 Per reporting from CCH partner schools, 11,815 semester credits were awarded for the 2018–2019
- 9 academic year. The hours reported are the result of a variety of policies and procedures established by
- 10 the reporting institutions.

| Subject Area | Semester Credits Awarded 2019 | Semester Credits Awarded 2018 | Semester Credits Awarded 2017 |
|---|--|--|--|
| Liberal Arts and Sciences, General Studies and Humanities | 1,083 | 7,161 | 215 |
| 2. Unspecified Credit-Electives | 0 | 5,696 | 0 |
| 3. Business, Management, Marketing, And Related Support Services | 1,287 | 3,553 | 1,407 |
| 4. Health Professions and Related Programs | 2,897 | 2,213 | 673 |
| 5. Homeland Security, Law Enforcement, Firefighting and Related Protective Services | 291 | 1,625 | 333 |
| 6. Engineering/Engineering-Related Technologies/Technicians | 350 | 1,132 | 595 |
| 7. Computer and Information Sciences and Support Services | 564 | 898 | 844 |
| 8. Parks, Recreation, Leisure, Fitness, And Kinesiology | 1,951 | 742 | 203 |
| 9. Mechanic and Repair Technologies/Technicians | 278 | 669 | 415 |
| 10. Engineering | 1,309 | 329 | 35 |
| 11. Education | 452 | 241 | 11 |
| 12. Multi/Interdisciplinary Studies | 9 | 209 | 52 |
| 13. Leisure and Recreational Activities | 28 | 180 | 174 |
| 14. Technical Electives | 0 | 162 | 0 |
| 15. Precision Production | 134 | 151 | 167 |
| 16. Public Administration and Social Service Professions | 20 | 145 | 53 |
| 17. Visual and Performing Arts | 55 | 126 | 63 |
| 18. English Language and Literature/Letters | 28 | 99 | 137 |

| 19. Communication, Journalism, And Related Programs | 324 | 85 | 27 |
|---|--------|--------|-------|
| 20. Biological and Biomedical Sciences | 71 | 70 | 28 |
| 21. Legal Professions and Studies | 65 | 64 | 61 |
| 22. Psychology | 2 | 64 | 3 |
| 23. Science Technologies/Technicians | 35 | 61 | 3 |
| 24. Transportation and Materials Moving | 33 | 58 | 50 |
| 25. Family and Consumer Sciences/Human Sciences | 7 | 56 | 51 |
| 26. History | 3 | 50 | 21 |
| 27. Agricultural/Animal/Plant/Veterinary Science and Related Fields | 0 | 38 | 12 |
| 28. Construction Trades | 13 | 28 | 14 |
| 29. Military Science, Leadership and Operational Art | 83 | 18 | 46 |
| 30. Culinary, Entertainment, And Personal Services | 20 | 15 | 24 |
| 31. Social Sciences | 15 | 15 | 15 |
| 32. Mathematics and Statistics | 5 | 8 | 3 |
| 33. Philosophy and Religious Studies | 0 | 3 | 6 |
| 34. Physical Sciences | 15 | 3 | 11 |
| 35. Communications Technologies/Technicians and Support | 16 | 0 | 3 |
| Services | | | |
| 36. Foreign Languages, Literatures, And Linguistics | 11 | 0 | 6 |
| 37. Military Technologies and Applied Sciences | 355 | 0 | 20 |
| 38. Natural Resources and Conservation | 6 | 0 | 0 |
| Totals | 11,815 | 25,967 | 5,781 |

Data Sources: HB 493 Study 2017, 2018, and 2019

2 Totals may not sum with previous reporting due to exclusion of outlier data.

3 Number of Transfer Credit Hours

- 4 Listed below are "the number of transfer credit hours awarded under the program and applied toward a
- 5 degree or certification program at an institution of higher education during the most recent academic
- 6 year" in accordance with HB 493, 85th Texas Legislature, Regular Session (2017).
- 7 For this report, "transfer credit hours" was defined as "the number of credit hours a school receives
- 8 from another IHE as the result of a student veteran transferring from one institution to another" (for
- 9 example, transferring from a two-year institution to a four-year institution).
- 10 Per reporting from CCH partner schools, 6,253 semester credits were transferred for the 2018–2019
- 11 academic year. The hours reported are the result of a variety of policies and procedures established by
- the reporting institutions.

| Subject Area | Semester Credits Transferred 2019 | Semester Credits Transferred 2018 | Semester Credits Transferred 2017 |
|---|--|--|--|
| Liberal Arts and Sciences, General Studies and Humanities | 29 | 2,429 | 51 |
| 2. Unspecified Credit-Electives | 23 | 1,610 | 0 |
| 3. Business, Management, Marketing, And Related Support Services | 1,026 | 368 | 354 |
| 4. Homeland Security, Law Enforcement, Firefighting and Related Protective Services | 195 | 93 | 53 |
| 5. Engineering/Engineering-Related Technologies/Technicians | 429 | 89 | 28 |
| 6. Computer and Information Sciences and Support Services | 541 | 66 | 160 |
| 7. Health Professions and Related Programs | 776 | 66 | 73 |
| 8. English Language and Literature/Letters | 279 | 57 | 153 |
| 9. Parks, Recreation, Leisure, Fitness, And Kinesiology | 633 | 47 | 205 |
| 10. Biological and Biomedical Sciences | 85 | 41 | 65 |
| 11. Social Sciences | 232 | 36 | 93 |
| 12. History | 192 | 32 | 101 |
| 13. Visual and Performing Arts | 79 | 29 | 47 |
| 14. Mechanic and Repair Technologies/Technicians | 368 | 26 | 0 |
| 15. Culinary, Entertainment, And Personal Services | 43 | 25 | 25 |
| 16. Engineering | 197 | 25 | 30 |
| 17. Science Technologies/Technicians | 25 | 22 | 0 |
| 18. Military Science, Leadership and Operational Art | 19 | 21 | 23 |
| 19. Public Administration and Social Service Professions | 26 | 21 | 0 |
| 20. Foreign Languages, Literatures, And Linguistics | 70 | 15 | 33 |
| 21. Physical Sciences | 92 | 15 | 50 |
| 22. Communication, Journalism, And Related Programs | 132 | 14 | 105 |
| 23. Mathematics and Statistics | 84 | 13 | 46 |
| 24. Psychology | 129 | 12 | 30 |
| 25. Family and Consumer Sciences/Human Sciences | 10 | 9 | 9 |
| 26. Philosophy and Religious Studies | 51 | 9 | 27 |

| 27. Agricultural/Animal/Plant/Veterinary Science and Related Fields | 45 | 8 | 18 |
|---|-------|-------|-------|
| 28. Natural Resources and Conservation | 8 | 6 | 6 |
| 29. Precision Production | 4 | 6 | 19 |
| 30. Transportation and Materials Moving | 0 | 6 | 0 |
| 31. Construction Trades | 235 | 3 | 0 |
| 32. Leisure and Recreational Activities | 100 | 3 | 3 |
| 33. Communications Technologies/Technicians and | 0 | 0 | 0 |
| Support Services | | | |
| 34. Education | 46 | 0 | 2 |
| 35. Legal Professions and Studies | 12 | 0 | 0 |
| 36. Military Technologies and Applied Sciences | 29 | 0 | 0 |
| 37. Multi/Interdisciplinary Studies | 9 | 0 | 80 |
| 38. Technical Electives | 0 | 0 | 63 |
| Total | 6,253 | 5,222 | 1,952 |

Data Sources: HB 493 Study 2017, 2018, and 2019

² Totals may not sum with previous reporting due to exclusion of outlier data.

| 1 | College Credit for Heroes Appendix 3: Senate Bill 1/36, 82nd Texas | | |
|----------------------------|---|--|--|
| 2 | Legislature, Regular Session (2011) | | |
| 3 | AN ACT | | |
| 4 | relating to the establishment of the CCH program. | | |
| 5 | BE IT ENACTED BY THE LEGISLATURE OF THE STATE OF TEXAS: | | |
| 6 7 | SECTION 1. Subchapter A, Chapter 302, Labor Code, is amended by adding Section 302.0031 to read as follows: | | |
| 8 9 | Sec. 302.0031. CCH PROGRAM. (a) In this section, "institution of higher education" has the meaning assigned by Section 61.003, Education Code. | | |
| 10 11 12 13 14 | (b) The commission shall establish and administer the CCH demonstration program to identify, develop, and support methods to maximize academic or workforce education credit awarded by institutions of higher education to veterans and military servicemembers for military experience, education, and training obtained during military service in order to expedite the entry of veterans and military servicemembers into the workforce. | | |
| 15 16 17 | (c) The commission shall work cooperatively with other state agencies, including the Texas Higher Education Coordinating Board, public junior colleges, and other institutions of higher education, to accomplish the purposes of this section. | | |
| 18 19 | (d) The commission may award grants to state, local, or private entities that perform activities related to the purposes of this section. | | |
| 20 21 | (e) The commission shall administer the program using money previously appropriated to the commission or received from federal or other sources. | | |
| 22 | (f) The commission may adopt rules as necessary for the administration of this section. | | |
| 23 24 | (g) Not later than November 1, 2012, the commission, after consultation with the Texas Higher Education Coordinating Board, shall report to the legislature and the governor on: | | |
| 25 | (1) the results of any grants awarded under this section; | | |
| 26 | (2) the best practices for veterans and military servicemembers to achieve maximum | | |
| 27 | academic or workforce education credit at institutions of higher education for military | | |
| 28 | experience, education, and training obtained during military service; | | |

| 1 | (3) measures needed to facilitate the award of academic or workforce education credit |
|---|--|
| 2 | by institutions of higher education for military experience, education, and training obtained |
| 3 | during military service; and |
| 4 | (4) other related measures needed to facilitate the entry of trained, qualified veterans |
| 5 | and military servicemembers into the workforce. |
| 6 | (h) This subsection and Subsection (g) expire January 1, 2013. |
| 7 | SECTION 2. This Act takes effect immediately if it receives a vote of two-thirds of all the |
| 8 | members elected to each house, as provided by Section 39, Article III, Texas Constitution. If this Act |
| 9 | does not receive the vote necessary for immediate effect, this Act takes effect September 1, 2011. |

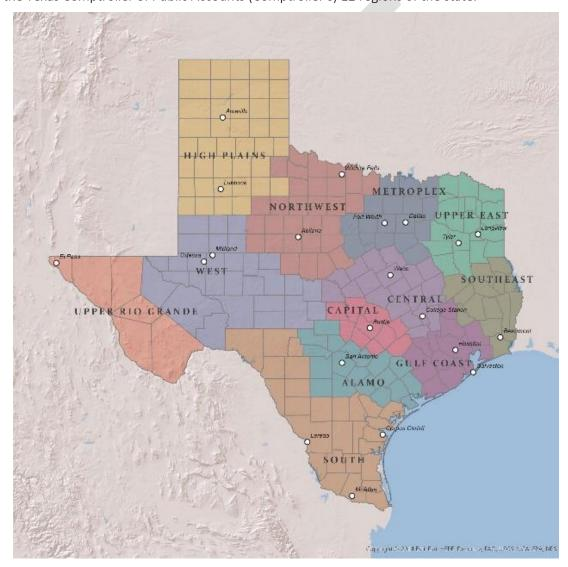
| 1 | College Credit for Heroes Appendix 4: Senate Bill 806, 84th Texas |
|--------------------------|---|
| 2 | Legislature, Regular Session (2015) |
| 3 | AN ACT |
| 4 | relating to the CCH program. |
| 5 | BE IT ENACTED BY THE LEGISLATURE OF THE STATE OF TEXAS: |
| 6 7 | SECTION 1. Section 302.0031, Labor Code, is amended by amending Subsection (b) and adding Subsection (g) to read as follows: |
| 8 9 10 11 12 | (b) The commission shall establish and administer the CCH [demonstration] program to identify, develop, and support methods to maximize academic or workforce education credit awarded by institutions of higher education to veterans and military servicemembers for military experience, education, and training obtained during military service in order to expedite the entry of veterans and military servicemembers into the workforce. |
| 13 14 | (g) Not later than November 1 of each year, the commission, after consultation with the Texas Higher Education Coordinating Board, shall report to the legislature and the governor on: |
| 15 | (1) the results of any grants awarded under this section; |
| 16 17 18 | (2) the best practices for veterans and military servicemembers to achieve maximum academic or workforce education credit at institutions of higher education for military experience, education, and training obtained during military service; |
| 19 20 21 | (3) measures needed to facilitate the award of academic or workforce education credit by institutions of higher education for military experience, education, and training obtained during military service; and |
| 22 23 | (4) other related measures needed to facilitate the entry of trained, qualified veterans and military servicemembers into the workforce. |
| 24 25 26 | SECTION 2. This Act takes effect immediately if it receives a vote of two-thirds of all the members elected to each house, as provided by Section 39, Article III, Texas Constitution. If this Act does not receive the vote necessary for immediate effect, this Act takes effect September 1, 2015. |
| 27 | |

| 1 | College Credit for Heroes Appendix 5: House Bill 493, 85th Texas |
|----------------------|--|
| 2 | Legislature, Regular Session (2017) |
| 3 | AN ACT |
| 4 | relating to reporting requirements for the CCH program. |
| 5 | BE IT ENACTED BY THE LEGISLATURE OF THE STATE OF TEXAS: |
| 6 | SECTION 1. Section 302.0031(g), Labor Code, is amended to read as follows: |
| 7 8 | (g) Not later than November 1 of each year, the commission, after consultation with the Texas Higher Education Coordinating Board, shall report to the legislature and the governor on: |
| 9 | (1) the results of any grants awarded under this section; |
| 10 11 12 | (2) the best practices for veterans and military servicemembers to achieve maximum academic or workforce education credit at institutions of higher education for military experience, education, and training obtained during military service; |
| 13 14 15 | (3) measures needed to facilitate the award of academic or workforce education credit by institutions of higher education for military experience, education, and training obtained during military service; [and] |
| 16 17 | (4) other related measures needed to facilitate the entry of trained, qualified veterans and military servicemembers into the workforce; |
| 18 19 20 21 | (5) the number of academic or workforce education semester credit hours awarded under the program and applied toward a degree or certification program at an institution of higher education during the most recent academic year, disaggregated by the subject area for which the credit hours are awarded; and |
| 22 23 24 | (6) the number of transfer credit hours awarded under the program and applied toward a degree or certification program at an institution of higher education during the most recent academic year. |
| 25 26 | SECTION 2. The change in law made by this Act to Section 302.0031(g), Labor Code, applies beginning with the report due under that subsection not later than November 1, 2018. |
| 27 | SECTION 3. This Act takes effect January 1, 2018. |

Skills Development Fund Appendices

2 Skills Development Fund Appendix 1 - Comptroller's 12 Regions of Texas

- 3 The following data satisfies the requirements set forth by the 76th Texas Legislature, Regular Session
- 4 (1999), for an annual report of Skills Development Fund program statistics. The data in all tables align
- 5 with the Texas Comptroller of Public Accounts (Comptroller's) 12 regions of the state.



- Skills Development Fund Appendix 2 Data and Tables, Texas Labor
- 2 Code Section 303.006
- 3 Skills Development Fund TABLE 1: Shows the total number of applications submitted
- and approved for funding in FY 2020 for each region of the State

| Comptroller Region | Total Number of Applications Submitted | Number of Applications Approved | Applications Withdrawn |
|--------------------|--|------------------------------------|---------------------------|
| Alamo | 3 | 2 | |
| Capital | 5 | 5 | |
| Central | 12 | 10 | 1 |
| Gulf Coast | 26 | 19 | 1 |
| High Plains | 8 | 4 | |
| Metroplex | 39 | 27 | |
| Northwest | 5 | 5 | |
| South | 28 | 19 | |
| Southeast | 8 | 1 | |
| Upper East | 13 | 10 | |
| Upper Rio Grande | 6 | 4 | |
| West | 1 | 1 | |
| Statewide Total | 154 | 107 | 2 |

- Skills Development Fund TABLE 1a: Shows the number of Skills for Small Business
- 2 applications received and awarded per college by region.

Skills for Small Business

| Comptroller Region | Number of Applications Submitted | Number of Applications Approved. |
|--------------------|-------------------------------------|----------------------------------|
| Alamo | 1 | 1 |
| Capital | 0 | 0 |
| Central | 2 | 2 |
| Gulf Coast | 2 | 2 |
| High Plains | 2 | 2 |
| Metroplex | 6 | 6 |
| Northwest | 2 | 2 |
| South | 4 | 4 |
| Southeast | 2 | 2 |
| Upper East | 5 | 5 |
| Upper Rio Grande | 1 | 1 |
| West | 2 | 2 |
| Statewide Total | 29 | 29 |

- Skills Development Fund Table 2: Shows the total amount of funding awarded in each
- 2 region of the State, and the percentage those amounts represent of total dollars awarded on a
- 3 statewide basis. The second and third columns show data for FY 2020 only, and the last two columns
- 4 show cumulative data from FY96 (program inception) through FY 2020.

| Comptroller Region | Amount Awarded by Region FY 2020 | Percent of Statewide Funds Awarded FY 2020 | Total Amount of Funds Awarded by Region, Cumulative Since Inception FY 1996-2020 | Percent of Total Statewide Funds Awarded, Cumulative FY 1996-2020 |
|--------------------|---|--|--|--|
| Alamo | \$455,000 | 2% | \$58,077,393 | 12% |
| Capital | \$2,489,092 | 10% | \$22,405,055 | 5% |
| Central | \$2,054,580 | 7% | \$37,833,674 | 8% |
| Gulf Coast | \$4,073,395 | 17% | \$73,919,125 | 16% |
| High Plains | \$718,814 | 3% | \$11,370,085 | 2% |
| Metroplex | \$5,198,679 | 22% | \$132,445,666 | 28% |
| Northwest | \$1,041,216 | 4% | \$16,781,730 | 4% |
| South | \$4,017,263 | 17% | \$50,384,176 | 11% |
| Southeast | \$99,500 | 0% | \$12,938,986 | 3% |
| Upper East | \$2,280,344 | 10% | \$32,178,263 | 7% |
| Upper Rio Grande | \$1,640,930 | 7% | \$13,694,127 | 3% |
| West | \$42,000 | 0% | \$13,622,740 | 3% |
| Statewide | \$115,000 | 0% | \$115,000 | 0% |
| Statewide Total | \$24,225,813 | 100% | \$475,766,019 | 100% |

- Skills Development Fund Table 3: Shows the percentage of total funding awarded to
- 2 each region of the State, as well as each region's percentage of the:
- State's population;

5

- Civilian labor force;
- Number of unemployed people; and
- Number of grant applications submitted to TWC by public community and technical colleges.

| Comptroller Region | *Percent of Statewide Funds Awarded FY 2020 | Percent of State's Population | Percent of State's Civilian Labor Force | Percent of Statewide Unemployed | Percent of Grant Applications FY 2020 | Percent of Statewide Funds Awarded FY 1996-2020 |
|-----------------------|---|-------------------------------------|---|---------------------------------------|--|---|
| Alamo | 2% | 10% | 10% | 8% | 2% | 12% |
| Capital | 10% | 8% | 9% | 7% | 3% | 5% |
| Central | 7% | 3% | 4% | 4% | 8% | 8% |
| Gulf Coast | 17% | 26% | 25% | 27% | 17% | 16% |
| High Plains | 3% | 3% | 3% | 2% | 5% | 2% |
| Metroplex | 22% | 30% | 29% | 27% | 25% | 28% |
| Northwest | 4% | 2% | 2% | 2% | 3% | 4% |
| South | 17% | 8% | 7% | 11% | 18% | 11% |
| Southeast | 0% | 3% | 2% | 3% | 5% | 3% |
| Upper East | 10% | 4% | 4% | 4% | 8% | 7% |
| Upper Rio Grande | 7% | 1% | 3% | 3% | 4% | 3% |
| West | 0% | 2% | 2% | 2% | 1% | 3% |
| Statewide | 0% | | | | | 0% |
| Statewide Total | 100% | 100% | 100% | 100% | 100% | 100% |

- Skills Development Fund Table 4: Shows the statewide average and median weekly
- 2 wage levels of individuals to be trained under new FY 2020 grants. The data include wages for current
- 3 employees that will be retrained and those who will be hired into new positions.

| All Trainees | Statewide Average Weekly Wage | Statewide Median Weekly Wage |
|---------------|----------------------------------|---------------------------------|
| New Jobs | \$1,115 | \$1,018 |
| Upgraded Jobs | \$1,407 | \$1,367 |

Important Notes:

4

5 6

7

8 9

- Does not include Dual Credit or Skills for Transition projects due to the unique nature of these programs.
- Does not include Skills for Small Business due to the unique nature of these programs.
- Does not include COVID-19 Special Initiative projects due to the unique nature of these programs.

- Skills Development Fund Table 5: Shows the average and median weekly wage levels of
- 2 all individuals to be trained under new FY 2020 grants. These wage levels are presented for each region
- 3 of the State awarded projects.

| Comptroller Region | Average Weekly Wage | Median Weekly Wage |
|--------------------|------------------------|-----------------------|
| Alamo | \$0 | \$0 |
| Capital | \$2,571 | \$2,674 |
| Central | \$951 | \$957 |
| Gulf Coast | \$1,302 | \$1,243 |
| High Plains | \$1,213 | \$1,213 |
| Metroplex | \$1,104 | \$944 |
| Northwest | \$940 | \$992 |
| South | \$914 | \$849 |
| Southeast | \$0 | \$0 |
| Upper East | \$1,241 | \$1,159 |
| Upper Rio Grande | \$1,002 | \$1,042 |
| West | \$0 | \$0 |

- Skills Development Fund Table 5a: Shows the number of new jobs and the number of
- 2 incumbent jobs by wage level. Wage levels are listed in five-dollar increments.

| Average Wage | Total # New Jobs | Total # Retrained Jobs |
|--------------------|------------------|------------------------|
| \$10.00 to \$15.00 | 57 | 162 |
| \$15.01 to \$20.00 | 31 | 245 |
| \$20.01 to \$25.00 | 134 | 621 |
| \$25.01 to \$30.00 | 487 | 1738 |
| \$30.01 to \$35.00 | 251 | 826 |
| \$35.00 to \$40.00 | 76 | 852 |
| \$40.00 to \$50.00 | 54 | 339 |
| \$50.00+ | 0 | 690 |
| Total | 1090 | 5473 |

- Skills Development Fund Table 6: Shows the total amount of funds awarded in FY 2020
- 2 to micro-employers, small employers, medium employers, and large employers, as defined by the
- 3 number of employees working for each business. The data are presented for each region of the State.

| Comptroller Region | Micro (<21 Employees) | Small (21-99 Employees) | Medium (100-499 Employees) | Large (500+ Employees) |
|-----------------------|-----------------------------|-------------------------------|----------------------------------|---------------------------|
| Alamo | \$8,706 | \$0 | \$0 | \$0 |
| Capital | \$0 | \$0 | \$0 | \$2,201,592 |
| Central | \$0 | \$115,467 | \$0 | \$401,310 |
| Gulf Coast | \$0 | \$0 | \$484,927 | \$2,052,213 |
| High Plains | \$22,500 | \$400,709 | \$0 | \$33,814 |
| Metroplex | \$46,270 | \$0 | \$542,278 | \$1,906,692 |
| Northwest | \$199 | \$0 | \$0 | \$233,026 |
| South | \$43,832 | \$0 | \$325,034 | \$395,580 |
| Southeast | \$0 | \$0 | \$0 | \$0 |
| Upper East | \$9,997 | \$516,176 | \$126,684 | \$893,410 |
| Upper Rio Grande | \$0 | \$0 | \$0 | \$1,044,930 |
| West | \$1,950 | \$0 | \$0 | \$0 |
| Statewide Totals | \$133,454 | \$1,032,352 | \$1,478,923 | \$9,162,567 |

Important Notes:

4

5

6 7

- The above table now includes Skills for Small Business awards, broken out by Micro and Small Business Sizes.
- Dual Credit projects and Skills for Transition projects are not included in the data due to the unique nature of these projects.

- Skills Development Fund Table 7: Shows the total number of individuals to be trained
- 2 under new FY 2020 grants by regions of the State. The total for each region includes the number of
- 3 trainees who will enter new jobs and the number of current workers to be retrained.

| Comptroller Region | Total Number of Trainees |
|--------------------|--------------------------|
| Alamo | 0 |
| Capital | 959 |
| Central | 150 |
| Gulf Coast | 1762 |
| High Plains | 29 |
| Metroplex | 1622 |
| Northwest | 134 |
| South | 459 |
| Southeast | 0 |
| Upper East | 801 |
| Upper Rio Grande | 647 |
| West | 0 |
| Statewide Total: | 6563 |

Important Notes:

4

5 6

7 8

- Does not include Dual Credit projects; these are equipment only with no trainees attached.
- Does not include Skills for Small Business projects. See Table 7a below for SSB trainee counts.

- Skills Development Fund Table 7a: Shows the total number of individuals requesting
- 2 training through the Skills for Small Business program.

| Comptroller Region | Total Number of Trainees |
|--------------------|--------------------------|
| Alamo | 36 |
| Capital | 0 |
| Central | 12 |
| Gulf Coast | 0 |
| High Plains | 17 |
| Metroplex | 124 |
| Northwest | 1 |
| South | 486 |
| Southeast | 0 |
| Upper East | 12 |
| Upper Rio Grande | 0 |
| West | 6 |
| Statewide Totals: | 694 |

- Skills Development Fund Table 8: Shows the total number of individuals to be trained
- 2 under the FY 2020 program by industry classification. The total for each industry includes the number of
- 3 trainees who will enter new jobs and the number of current workers to be retrained.

| Industry | Total Number of Trainees |
|--------------------------------|--------------------------|
| Construction | 215 |
| Healthcare & Social Assistance | 615 |
| Information Technology | 1483 |
| Manufacturing | 2870 |
| Transportation & Warehousing | 662 |
| Utilities | 718 |
| Statewide Total | 6563 |

4 Other Notes:

5

6

7

- 6,563, or 100% of trainees in regular Skills training projects were provided medical insurance.
- Out of the 51 businesses served, one was considered "New."

Skills Development Fund Appendix 3 – College Biennial Review

2 (Texas Labor Code §303.004)

- 3 Chapter 303-Sec. 303.004 (b) of the Labor Code requires the Texas A&M Engineering Extension Service
- 4 and each public community or technical college that provides workforce training under this chapter to
- 5 conduct a review of their training programs (Skills Development Fund project(s)) to determine and
- 6 identify the following:
 - 1. Determine the effectiveness of the programs in improving wages of participants who complete the programs; and
 - 2. identify strategies for improving the delivery of workforce training to more effectively impact economic development in this state.
- 11 This Fiscal Year (FY) '20 Biennial Review covers projects closed in FY '18 and FY '19.
- 12 A total of 11 reports were received from colleges with projects that closed within the FY '18 and FY '19
- 13 period.

1

7

8

9

- 14 The responses to the two items Colleges are asked to respond to are summarized below.
- 15 **ITEM 1**
- 16 Summaries on the effectiveness of the programs in improving wages of participants who complete the
- 17 programs
- 18 The Skills Development Fund grants had a financial impact on employees of the business partners by
- 19 providing opportunity to move into the career ladders of the businesses. The business career ladders
- 20 required continuing education hours in their specialty fields and in some cases specialty certificates.
- 21 Moving into the new career ladders provided increased salary of participating employees. Of the 11
- 22 colleges reporting 9 reported that participants received a wage increase as a result of participating in a
- 23 Skills Development Fund project. The two colleges that didn't report wage increase the information was
- 24 unavailable from the businesses. Those that did not report a wage increase noted other benefits such as,
- 25 increased productivity, increased opportunity for job advancement and more job openings from
- 26 participating businesses.
- 27 Eight colleges reported wage increases from 1% to 5%. One college reported a 26.33% increase with
- wages going from \$22.53 to \$28.45 due to the training.
- 29 <u>ITEM 2</u>
- 30 Strategies for improving the delivery of workforce training to more effectively impact economic
- 31 development in the state

- 1 Colleges reported that program personnel and employers participating in Skills programming, strategies
- 2 for improving the delivery of workforce training to more effectively impact economic development in
- 3 the state include:

5

6

7

8

9

10

11

- 1. Provide training in multiple platforms such as in-person, virtual-live, and self-paced.
- 2. Continue to work with college partners in business and industry along with local and regional Economic Development organizations to assess the needs of employers who are looking to relocate into college services areas.
- 3. Conduct economic impact studies based on training outcomes.
- 4. Share resources from colleges across the state to expand programs that have been proven effective in other training areas.
- 5. A process similar, or akin to the current strategy being utilized for Skills with the COVID-19 changes. It has made it easier for college to administer and get training started quicker.
- 13 Additional comments were recommended, but not specific to the issue of economic development,
- 14 include items that propose improvements to the administration of the program. The items have been
- noted and remain will be presented to management and staff for consideration by TWC.

WorksWonders: Texas Purchasing from People with Disabilities Appendices

3 WorksWonders Appendix 1 – FY 2020 Numbers

| Total number of Texans with disabilities employed in the program making minimum wage or higher: | 5,390 |
|---|-----------|
| Total number of Texans with Disabilities Employed in the Program Making Less than Minimum Wage: | 85 |
| Hours worked on State Use contracts by individuals with disabilities employed at CPRs paying at minimum wage or higher: | 3,441,008 |
| Hours worked on State Use contracts by individuals with disabilities employed at CPRs paying less than minimum wage: | 67,627 |
| Individuals with disabilities that receive at least one type of non-mandatory benefit | 2118 |
| Individuals without disabilities that receive at least one type of non-mandatory benefit | 541 |

- WorksWonders Appendix 2 Benefits Paid by CRPs to Individuals
- 2 Employed on Sate Use Contracts in FY 2020

| Type of Benefit | CRPs paying Benefits to Individuals with Disabilities | # of Individuals with Disabilities Receiving Benefits | CRPs paying Benefits to Individuals without Disabilities | # of Individuals without Disabilities Receiving Benefits |
|-----------------|---|---|--|--|
| Medical | 33 | 788 | 30 | 243 |
| Dental | 17 | 505 | 14 | 124 |
| Vision | 16 | 430 | 11 | 86 |
| Retirement | 17 | 591 | 16 | 133 |
| Paid Vacation | 30 | 905 | 27 | 258 |
| Bonuses | 16 | 900 | 12 | 160 |
| Other | 17 | 1244 | 11 | 127 |

1 WorksWonders Appendix 3 – Texans Employed Through the Program in

2 FY 2020

| Type of Disability | Persons Employed 2019 | Persons Employed 2020 |
|---|-----------------------|-----------------------|
| Mental Health Condition | 1,461 | 1,393 |
| Intellectual Disability | 1,286 | 1,103 |
| Physical Impairment | 805 | 777 |
| Chemical Disorder | 576 | 452 |
| Learning Disability | 547 | 475 |
| Visual Impairment | 511 | 370 |
| Deaf or Hard of Hearing | 137 | 135 |
| Brain Injury | 44 | 37 |
| Other | 437 | 733 |
| Total Number of Texans with Disabilities Employed Through the Program | 5,804 | 5,475 |
| Total Number of Non-disabled Texans Employed Through the Program | 1,589 | 1,390 |

- 3 Note: The category of "Other" is comprised of disabilities such as emotionally disturbed, emotionally
- 4 disturbed with criminal offenses coming from half-way houses, dyslexic, accidental injury, poisoning,
- 5 attention deficit disorder, severe diabetes, and metabolism disorder. The number employed reflects
- 6 those individuals who may work part- or full-time on State Use contracts. Employees who have multiple
- 7 disabilities are listed only once under their primary disability.

| Wages and Benefits Paid to Texans Employed Through the Program | 2019 | 2020 |
|---|--------------|--------------|
| Amount of annual wages and benefits paid to Texans with disabilities* | \$48,994,181 | \$50,806,443 |
| Amount of annual wages and benefits paid to non-disabled Texans** | \$14,510,119 | \$15,419,234 |

| Total Wages Paid Through the | \$63,504,300 | \$66,225,677 |
|------------------------------|--------------|--------------|
| Program *** | | |

- 1 *The average of weekly earnings (including benefits) paid to Texans with disabilities is \$14.48 per hour.
- The range of weekly earnings (including benefits) is \$7.25 \$27.97 per hour.
- **The average of weekly earnings (including benefits) paid to non-disabled Texans is \$15.98 per hour.
- 4 The range of weekly earnings (including benefits) is \$7.49 \$36.96 per hour.
- 5 ***The benefits paid in this time period were \$4,737,676 for Texans with disabilities and \$1,420,069 for
- 6 Texans without disabilities.
- 7 Piece rates are calculated and considered on the federal commensurate labor rate standards, which are
- 8 calculated using a base rate of the federal minimum wage rate.

1 WorksWonders Appendix 4 - Individual Outplacement / Supported

2 Employment

7

8

9

| Persons with Disabilities Outplaced from CRPs | |
|---|-----|
| Persons with Disabilities who previously worked on State Use Contracts Outplaced | 803 |
| Persons with Disabilities Promoted within the CRPs | |
| Persons with Disabilities Promoted with the CRPs who Previously Worked on State Use | 175 |
| Contracts | |

- 3 Individual Outplacement is the number of State Use related individuals with disabilities that have been
- 4 placed in competitive or supported employment positions in the community or within the community
- 5 rehabilitation program (and who no longer work on State Use contracts). This number includes
- 6 outplacements for the total facility.

| Type of Disability | Persons Promoted CRP | Persons Promoted State Use | Persons Outplaced CRP | Persons Outplace State Use |
|-------------------------|-------------------------|----------------------------------|-----------------------------|----------------------------|
| Mental Health Condition | 20% | 25% | 14% | 13% |
| Intellectual Disability | 7% | 9% | 13% | 15% |
| Physical Impairment | 12% | 28% | 22% | 22% |
| Chemical Disorder | 8% | 8% | 4% | 7% |
| Learning Disability | 6% | 11% | 13% | 14% |
| Visual Impairment | 1% | 1% | 1% | 2% |
| Deaf or Hard of Hearing | 2% | 4% | 1% | 1% |
| Brain Injury | 3% | 3% | 13% | 8% |
| Other* | 41% | 11% | 19% | 18% |

*The category of "Other" is comprised of disabilities such as emotionally disturbed, emotionally disturbed with criminal offenses coming from half-way houses, dyslexic, accidental injury, poisoning, attention deficit disorder, severe diabetes, and metabolism disorder.

| Hour Range | Persons Promoted CRP | Persons Promoted State Use | Persons Outplaced CRP | Persons Outplace State Use |
|------------|-------------------------|----------------------------|-----------------------|----------------------------|
| 0-9 | 2% | 6% | 0% | 0% |

| 10 – 9 | 5% | 9% | 0% | 0% |
|---------|-----|-----|-----|-----|
| 20 - 29 | 15% | 11% | 10% | 7% |
| 30 - 39 | 6% | 7% | 10% | 7% |
| 40 + | 72% | 67% | 80% | 86% |

| Wage Range | Persons Promoted CRP | Persons Promoted State Use | Persons Outplaced CRP | Persons Outplace State Use |
|---------------------|-------------------------|----------------------------|-----------------------|----------------------------|
| \$7.25 – 7.99/ Hour | 1% | 2% | 12.50% | 23.50% |
| \$8.00 – 8.99/ Hour | 5% | 9% | 17.50% | 4% |
| \$9.00 – 9.99/ Hour | 16% | 25% | 19% | 13% |
| \$10.00 +/ Hour | 78% | 64% | 51% | 59.50% |

1 WorksWonders Appendix 5 - Number of Community Rehabilitation

2 Programs in Cities Across the State

| City | Number of CRPs |
|----------------|----------------|
| Abilene | 1 |
| Alice | 1 |
| Amarillo | 1 |
| Austin | 10 |
| Beaumont | 3 |
| Big Springs | 1 |
| Brownwood | 1 |
| Bryan | 1 |
| Canton | 1 |
| Corpus Christi | 7 |
| Crawford | 1 |
| Crystal City | 1 |
| Dallas | 8 |
| Devine | 1 |
| Dilley | 1 |
| Eagle Pass | 1 |
| Early | 1 |
| El Paso | 5 |
| Floresville | 1 |
| Fort Worth | 6 |
| Glidden | 1 |
| Houston | 12 |
| Humble | 1 |

| Huntsville | 2 |
|----------------|---|
| Jacksonville | 1 |
| Katy | 1 |
| Lubbock | 2 |
| Lufkin | 4 |
| Mexia | 1 |
| Midland | 1 |
| Mount Pleasant | 1 |
| Pantego | 1 |
| Pflugerville | 1 |
| Pittsburg | 1 |
| Poteet | 1 |
| Round Rock | 1 |
| San Angelo | 1 |
| San Antonio | 6 |
| Seguin | 1 |
| Sherman | 2 |
| Tyler | 4 |
| Universal City | 1 |
| Waco | 2 |
| Weslaco | 1 |
| Wharton | 1 |
| Wichita Falls | 2 |
| | |

1 WorksWonders Appendix 6 - Wages & Hours for Employees with

2 Disabilities

- 3 A few Texas CRPs participating in the WorksWonders Program utilize a special wages certificate issued
- 4 by the U.S. Department of Labor under Section 14(c) of the Fair Labor Standards Act (29 U.S.C. 214(c)) to
- 5 pay certain workers with significant disabilities at a rate below the federal minimum wage. The
- 6 allowable "commensurate" wage rate involves documentation and calculations of a worker's abilities
- 7 and productivity and permits the CRP-employer to pay a lower hourly wage rate approved by the
- 8 Department of Labor. The process is subject to regular auditing and oversight and permits certain CRPs
- 9 to offer employment to individuals who may otherwise be unemployed. These day jobs often permit the
- worker's parent or guardian to secure their own employment to support the family.

CRPs paying less than minimum wage on state use contracts

| CRP | Total Contract \$ | Total Employees with Disabilities | Employees paid less than minimum wage | Employees without Disabilities |
|--|----------------------|---|---|--------------------------------------|
| VRC Industries - Austin State Supported Living Center | \$237,073 | 82 | 82 | 4 |
| Work Services Corporation | \$3,511,155 | 90 | 3 | 59 |
| TOTAL | \$3,748,228 | 172 | 85 | 63 |

1 WorksWonders Appendix 7 – Financial Statement for the Purchasing

2 from People with Disabilities Program

- 3 The Financial Statement for the Purchasing from People with Disabilities Program is provided to satisfy
- 4 the reporting requirement of Texas Human Resource Code, Title 8, Section 122.022.
- 5 The Purchasing from People with Disabilities program is included as part of the general fund activity of
- 6 the Texas Workforce Commission. As a general fund the accompanying financial statements are
- 7 accounted for using the modified accrual method basis of accounting. Under the modified accrual,
- 8 revenues are recognized in the period in which they become both measurable and available to finance
- 9 operations at fiscal year-end.

| Durchasing from Doon | lo with Dischilities | | | | | | | |
|---|----------------------|--|--|--|--|--|--|--|
| Purchasing from People with Disabilities September 1, 2019 - August 31, 2020 | | | | | | | | |
| ASSETS | FY 2020 | | | | | | | |
| Current Assets: | | | | | | | | |
| Cash in State Treasury | \$144,696.45 | | | | | | | |
| Total Current Assets | \$144,696.45 | | | | | | | |
| Total Assets | \$144,696.45 | | | | | | | |
| | | | | | | | | |
| LIABILITIES AND FUND BALANCES | | | | | | | | |
| Current Liabilities: | | | | | | | | |
| Deferred Revenues | \$144,696.45 | | | | | | | |
| Total Current Liabilities | \$144,696.45 | | | | | | | |
| Total Liabilities | \$144,696.45 | | | | | | | |
| FUND FINANCIAL STATEMENT -FUND BALANCES | | | | | | | | |
| | | | | | | | | |
| Total Fund Balances | \$0.00 | | | | | | | |
| | | | | | | | | |
| REVENUES: | | | | | | | | |
| Total Fund Balance at September 1 st | \$0.00 | | | | | | | |
| Revenues from TIBH | \$269,553.6 | | | | | | | |
| Total Revenues | \$269,553.6 | | | | | | | |
| | | | | | | | | |
| EXPENDITURES | | | | | | | | |
| Salaries and Wages | \$192,529.61 | | | | | | | |
| Payroll Related Costs | \$70,705.46 | | | | | | | |

| Professional Fees and Services | \$16.44 |
|-----------------------------------|--------------|
| Travel | \$3,524.77 |
| Materials and Supplies | \$324.39 |
| Communication and Utilities | \$235.69 |
| Repairs and Maintenance | \$242.77 |
| Other Operating Expenditures | \$1,974.47 |
| Total Expenditures | \$269,553.60 |
| | |
| EXCESS (DEFICIT) OF REVENUES OVER | **** |
| EXPENDITURES | \$0.00 |

- 2 WorksWonders Appendix 8 Community Rehabilitation Program (CRP)
- 3 Contract Listing for FY 2020
- 4 Listed Alphabetically by City

| | nunity Rehabilitation Program act Listing | (CRP |) | | | | |
|----|--|------|---|-----------|--------------------------------|-------------------------------------|--|
| | Listed Alphabetically by City September 1, 2019 - August 31, 2020 | | | | | | |
| | Community Rehabilitation Program | | Contract Services | \$ Amount | Total Contract \$ Amount | Individuals with Disabilities | Individuals without Disabilities |
| 1. | Abilene Goodwill Industries, Inc. 2200 North First Street | • | Grounds Maintenance Texas Department of Public Safety | 4,505 | 164,362 | 21 | 14 |
| | Abilene, Texas 79603 (325) 676-7925 | • | Janitorial Maintenance Health and Human Services Commission | 38,394 | | | |
| | | | Janitorial Maintenance Texas Department of Public Safety | 5,505 | | | |
| | | • | Janitorial Maintenance Texas Juvenile Justice Department | 29,259 | | | |
| | | • | Landscape Maintenance City of Abilene | 79,058 | | | |
| | | • | Landscape Maintenance Texas State Technical College System | 7,641 | | | |

| | T | | | 1 | _ | 1 | 1 |
|----|--|---|---|---------|-----------|----|----|
| 2. | Upper Valley Helpsource, Inc. 1809 Walker Drive | • | Right of Way Mowing Texas Department of Transportation | 90,932 | 583,470 | 33 | 2 |
| | Alice, Texas 78332 (361) 668-6818 | • | Roadside Mowing Texas Department of Transportation | 492,538 | | | |
| 3. | Fresh Start Of Monroe, Inc. 6500 Canyon Drive, Suite 500 | • | Janitorial Maintenance Texas Department of Transportation | 60,591 | 1,013,566 | 17 | 1 |
| | Amarillo, Texas 79109 (817) 243-9661 | • | Janitorial/Grounds Maintenance Texas Department of Transportation | 69,508 | | | |
| | | • | Litter Pickup Texas Department of Transportation | 550,904 | | | |
| | | • | Picnic Area Maintenance Texas Department of Transportation | 332,563 | | | |
| 4. | Austin Task, Inc. Reliable Facilities Service, | • | Document Destruction Adjutant General's Department | 14,656 | 2,703,903 | 40 | 37 |
| | Inc. 7305-B Burleson Road Austin, Texas 78744 | • | Document Destruction Bell County | 1,686 | | | |
| | (512) 389-3333 | • | Document Destruction Board of Plumbing Examiners | 134 | | | |
| | | • | Document Destruction Brazos River Authority | 108 | | | |
| | | • | Document Destruction Brushy Creek Municipal Utility District | 180 | | | |
| | | • | Document Destruction Caldwell County | 189 | | | |
| | | • | Document Destruction City of Austin | 3,891 | | | |
| | | • | Document Destruction City of Temple | 2,749 | | | |
| | | • | Document Destruction Commission on Jail Standards | 99 | | | |
| | | • | Document Destruction Commission on State Emergency Communications | 324 | | | |
| | | • | Document Destruction Comptroller of Public Accounts | 9,047 | | | |

| Document Destruction Court of Appeals – Third Court of | 36 |
|--|---------|
| Appeals District Document Destruction Court of Criminal Appeals | 504 |
| Document Destruction Credit Union Department | 468 |
| Document Destruction Department of Agriculture | 2,552 |
| Document Destruction Department of Family and Protective Services | 4,137 |
| Document Destruction Department of Information Resources | 1,000 |
| Document Destruction Department of State Health Services | 807 |
| Document Destruction Employees Retirement System of Texas | 1,367 |
| Document Destruction Executive Council of Physical and Occupational Therapy Examiners | 1,764 |
| Document Destruction General Land Office | 2,379 |
| Document Destruction Health and Human Services Commission | 187,141 |
| Document Destruction Lampasas ISD | 141 |
| Document Destruction Lee County | 432 |
| Document Destruction Lockhart ISD | 89 |
| Document Destruction Office of Court Administration | 460 |
| Document Destruction Office of Public Insurance Counsel | 252 |
| Document Destruction Office of Public Utility Counsel | 468 |
| Document Destruction Office of the Attorney General | 28,815 |

| | • | Document Destruction Public Utility Commission of | 432 | | |
|--|---|--|-------|--|--|
| | • | Texas Document Destruction Railroad Commission of Texas | 883 | | |
| | • | Document Destruction San Saba County | 360 | | |
| | • | Document Destruction Secretary of State | 133 | | |
| | • | Document Destruction Senate | 13 | | |
| | • | Document Destruction State Auditor | 306 | | |
| | • | Document Destruction State Board of Dental Examiners | 720 | | |
| | • | Document Destruction State Board of Veterinary Medical Examiners | 288 | | |
| | • | Document Destruction State Commission on Judicial Conduct | 725 | | |
| | | Document Destruction State Office of Administrative Hearings | 1,663 | | |
| | • | Document Destruction State Office of Risk Management | 972 | | |
| | • | Document Destruction State Preservation Board | 180 | | |
| | | Document Destruction State Securities Board | 828 | | |
| | • | Document Destruction Teacher Retirement System of Texas | 5,444 | | |
| | • | Document Destruction Texas Alcoholic Beverage Commission | 3,241 | | |
| | • | Document Destruction Texas Animal Health Commission | 36 | | |
| | • | Document Destruction Texas Board of Architectural Examiners | 396 | | |
| | • | Document Destruction Texas Board of Chiropractic Examiners | 216 | | |
| | • | Document Destruction Texas Board of Nursing | 1,836 | | |

| | ı | | | ı | ı | 1 | _ |
|---|----------|---|-------------------------------|--------|---|---|---|
| | | • | Document Destruction | | | | |
| | | | Texas Board of Professional | 828 | | | |
| | | | Engineers | | | | |
| | | • | Document Destruction | | | | |
| | | | Texas Commission on | 2,345 | | | |
| | | | Environmental Quality | ĺ | | | |
| | | • | Document Destruction | | | | |
| | | | Texas Commission on Fire | 468 | | | |
| | | | Protection | 400 | | | |
| | | • | Document Destruction | | | | |
| | | • | | 86 | | | |
| | | | Texas Commission on the Arts | | | | |
| | | • | Document Destruction | | | | |
| | | | Texas Department of Banking | 800 | | | |
| | - | | | | | | |
| | | • | Document Destruction | | | | |
| | | | Texas Department of Housing | 1,152 | | | |
| | <u> </u> | | and Community Affairs | | | | |
| | | • | Document Destruction | E E01 | | | |
| | | | Texas Department of Insurance | 5,591 | | | |
| | † | • | Document Destruction | | | | |
| | | | Texas Department of Licensing | 2,155 | | | |
| | | | | 2,133 | | | |
| | - | | and Regulation | | | | |
| | | • | Document Destruction | 0.070 | | | |
| | | | Texas Department of Motor | 3,276 | | | |
| | | | Vehicles | | | | |
| | | • | Document Destruction | | | | |
| | | | Texas Department of Public | 8,325 | | | |
| | | | Safety | | | | |
| | | • | Document Destruction | | | | |
| | | | Texas Department of | 13,655 | | | |
| | | M | Transportation | | | | |
| | | • | Document Destruction | | | | |
| | | | Texas Division of Emergency | 3,337 | | | |
| | | | Management | | | | |
| | | • | Document Destruction | | | | |
| | | | Texas Education Agency | 823 | | | |
| | | | | | | | |
| | | • | Document Destruction | | | | |
| | | | Texas Emergency Services | 432 | | | |
| | | | Retirement System | | | | |
| | | • | Document Destruction | 004 | | | |
| | | | Texas Facilities Commission | 924 | | | |
| | - | • | Document Destruction | | | | + |
| | | • | Document Destruction | 276 | | | |
| | | | Texas Higher Education | 376 | | | |
| | | | Coordinating Board | | | | |
| | | • | Document Destruction | 324 | | | |
| | | | Texas Historical Commission | 324 | | | |
| | | • | Document Destruction | | | | |
| | | | Texas Juvenile Justice | 46,455 | | | |
| ı | | | Department | | | | |
| | | | | | | i contract of the contract of | |

| | • | Document Destruction | 2.076 | | |
|--|---|---|---------|--|--|
| | | Texas Lottery Commission | 2,076 | | |
| | • | Document Destruction Texas Medical Board | 2,145 | | |
| | • | Document Destruction Texas Parks and Wildlife Department | 2,139 | | |
| | • | Document Destruction Texas Public Finance Authority | 144 | | |
| | • | Document Destruction Texas Real Estate Commission | 822 | | |
| | • | Document Destruction Texas School for the Blind and Visually Impaired | 536 | | |
| | • | Document Destruction Texas School for the Deaf | 444 | | |
| | • | Document Destruction Texas State Board of Pharmacy | 792 | | |
| | • | Document Destruction Texas State Board of Public Accountancy | 2,323 | | |
| | | Document Destruction Texas State Library and Archives Commission | 3,003 | | |
| | • | Document Destruction Texas State University – San Marcos | 6,691 | | |
| | • | Document Destruction Texas Veterans Commission | 1,692 | | |
| | • | Document Destruction Texas Water Development Board | 636 | | |
| | | Document Destruction Texas Workforce Commission | 27,376 | | |
| | • | Document Destruction Travis County | 3,509 | | |
| | 1 | Document Destruction University of Texas at Austin | 46,256 | | |
| | • | Document Destruction University of Texas Health Science Center at San Antonio | 535 | | |
| | • | Document Destruction University of Texas M. D. Anderson Cancer Center | 118,092 | | |

| | | • | Document Destruction Upper Brushy Creek Water Control | 72 | | | |
|----|---|---|---|-----------|-----------|-----|----|
| | | • | Furniture Cleaning/Reupholstering Texas Facilities Commission | 130 | | | |
| | | • | Janitorial Maintenance City of Austin | 26,082 | | | |
| | | • | Janitorial Maintenance Health and Human Services Commission | 28,782 | | | |
| | | • | Janitorial Maintenance Texas Department of Transportation | 1,504,574 | | | |
| | | • | Janitorial Maintenance Texas Facilities Commission | 549,153 | | | |
| 5. | Easter Seals Central Texas, Inc. 8505 Cross Park Drive, Suite 120 Austin, Texas 78754 (512) 615-6801 | • | Grounds Maintenance Texas Department of Transportation | 12,392 | 2,605,915 | 119 | 10 |
| | | • | Grounds Maintenance Texas Historical Commission | 10,775 | | | |
| | | • | Janitorial Maintenance City of Austin | 109,768 | | | |
| | | • | Janitorial Maintenance Credit Union Department | 7,692 | | | |
| | | • | Janitorial Maintenance Health and Human Services Commission | 69,171 | | | |
| | | | Janitorial Maintenance Texas Department of Transportation | 25,507 | | | |
| | | | Janitorial Maintenance Texas Historical Commission | 51,211 | | | |
| | | • | Janitorial Maintenance Texas Juvenile Justice Department | 61,103 | | | |
| | | • | Janitorial Maintenance Texas Workforce Commission | 20,461 | | | |
| | | • | Landscape Maintenance Adjutant General's Department | 36,881 | | | |
| | | • | Landscape Maintenance City of Austin | 431,015 | | | |
| | | • | Landscape Maintenance Texas Parks and Wildlife Department | 31,090 | | | |

| | | | T | | | 1 | 1 |
|----|--|---|---|---------|-----------|----|---|
| | | • | Landscape Maintenance Texas Workforce Commission | 32,647 | | | |
| | | • | Litter Pickup Texas Department of Transportation | 46,400 | | | |
| | | • | Litter Pickup Travis County | 38,322 | | | |
| | | • | Mowing Maintenance City of Kyle | 41,400 | | | |
| | | • | Tree and Brush Control Adjutant General's Department | 3,590 | | | |
| | | • | Vegetation Control City of Austin | 803,280 | | | |
| | | • | Vegetation Control City of San Marcos | 773,210 | | | |
| 6. | Enterprise Professional Services, Inc. 7710 Rialto Boulevard | • | Grounds Maintenance Texas Department of Transportation | 192,502 | 1,342,624 | 17 | 8 |
| | Austin, Texas 78735 (512) 614-6116 | • | Janitorial Maintenance Department of State Health Services | 30,762 | | | |
| | | • | Janitorial Maintenance Health and Human Services Commission | 45,526 | | | |
| | | • | Janitorial Maintenance Office of the Attorney General | 315,313 | | | |
| | | • | Janitorial Maintenance Texas Department of Motor Vehicles | 307,695 | | | |
| | | • | Janitorial Maintenance Texas Department of Transportation | 12,480 | | | |
| | | • | Landscape Maintenance City of Austin | 9,002 | | | |
| | | ٠ | Landscape Maintenance Texas Department of Motor Vehicles | 30,134 | | | |
| | | • | Landscape Maintenance Texas Department of Public Safety | 10,021 | | | |
| | | • | Litter Pickup City of Austin | 77,539 | | | |
| | | • | Litter Pickup Texas Department of Transportation | 300,274 | | | |

| | | • | Tree and Brush Control | 0.400 | | | |
|----|--|---|---|---------|-----------|-----|----|
| | | | Texas Department of Transportation | 9,488 | | | |
| | | • | Tree Pruning/Trimming City of Austin | 375 | | | |
| | | • | Vegetation Control City of Austin | 1,513 | | | |
| 7. | Goodwill Temporary Services, Inc. Goodwill - Service Contracts | • | Carpet Cleaning Adjutant General's Department | 3,082 | 4,445,858 | 179 | 76 |
| | 1015 Norwood Park Boulevard Austin, Texas 78753 | • | Carpet Cleaning Texas Parks and Wildlife Department | 1,259 | | | |
| | (512) 637-7100 | • | Carpet Cleaning Texas Treasury Safekeeping Trust Company | 184 | | | |
| | | • | Data Entry Services Texas Commission on Environmental Quality | 1,010 | | | |
| | | • | Janitorial Maintenance Adjutant General's Department | 728,298 | | | |
| | | • | Janitorial Maintenance City of San Marcos | 513,664 | | | |
| | | • | Janitorial Maintenance Department of Agriculture | 6,060 | | | |
| | | • | Janitorial Maintenance Health and Human Services Commission | 568,340 | | | |
| | | • | Janitorial Maintenance Office of the Attorney General | 7,106 | | | |
| | | • | Janitorial Maintenance Texas A&M AgriLife Research | 1,644 | | | |
| | | | Janitorial Maintenance Texas Department of Motor Vehicles | 19,743 | | | |
| | | • | Janitorial Maintenance Texas Department of Public Safety | 144,917 | | | |
| | | • | Janitorial Maintenance Texas Department of Transportation | 143,533 | | | |
| | | • | Janitorial Maintenance Texas Parks and Wildlife Department | 307,994 | | | |
| | | • | Janitorial Maintenance University of Texas at Austin | 1,370 | | | |

| | | | T . | 1 | 1 | 1 | |
|----|---|---|---|-----------|-----------|-----|-----|
| | | • | Mail Room Services Health and Human Services Commission | 1,288,724 | | | |
| | | • | Mail Room Services Texas Commission on Environmental Quality | 14,611 | | | |
| | | • | Mail Room Services Texas Department of Motor Vehicles | 662,617 | | | |
| | | • | Mail Room Services Texas State Board of Pharmacy | 31,702 | | | |
| 8. | Goodwill Temporary Services, Inc. 1015 Norwood Park | • | Temporary Employment Services Adjutant General's Department | 79,855 | 9,275,624 | 364 | 145 |
| | Boulevard Austin, Texas 78753 | • | Temporary Employment Services City of Austin | 288,084 | | | |
| | (512) 637-7100 | • | Temporary Employment Services Department of Family and Protective Services | 517,951 | | | |
| | | • | Temporary Employment Services Department of State Health Services | 2,594,843 | | | |
| | | • | Temporary Employment Services Employees Retirement System of Texas | 3,074 | | | |
| | | • | Temporary Employment Services Governor – Executive | 8,549 | | | |
| | | • | Temporary Employment Services Health and Human Services Commission | 1,838,059 | | | |
| | | • | Temporary Employment Services Office of Injured Employee Counsel | 3,285 | | | |
| | | | Temporary Employment Services Office of the Attorney General | 1,916,780 | | | |
| | | • | Temporary Employment Services Railroad Commission of Texas | 10,842 | | | |
| | | • | Temporary Employment Services Teacher Retirement System of Texas | 91,678 | | | |
| | | • | Temporary Employment Services Texas Commission on Environmental Quality | 1,115,768 | | | |
| | | • | Temporary Employment Services Texas Department of Housing and Community Affairs | 9,196 | | | |

| | | 1 | T | l | | | |
|----|--|---|---|-----------|------------|-----|----|
| | | • | Temporary Employment Services Texas Department of Insurance | 251,079 | | | |
| | | • | Temporary Employment Services Texas Department of Transportation | 507,604 | | | |
| | | • | Temporary Employment Services Texas Facilities Commission | 5,490 | | | |
| | | • | Temporary Employment Services Texas Higher Education Coordinating Board | 26,338 | | | |
| | | • | Temporary Employment Services Texas Juvenile Justice Department | 7,149 | | | |
| 9. | Peak Performers St. Vincent DePaul Rehabilitation Service of | • | Temporary Employment Services Adjutant General's Department | 196,748 | 23,969,236 | 414 | 99 |
| | Texas, Inc. 4616 Triangle Avenue, Suite | • | Temporary Employment Services Board of Plumbing Examiners | 136,521 | | | |
| | 405 Austin, Texas 78751 | • | Temporary Employment Services Bond Review Board | 10,380 | | | |
| | (512) 453-8833 | • | Temporary Employment Services Brazoria County | 84,355 | | | |
| | | • | Temporary Employment Services Cancer Prevention and Research Institute of Texas | 354,118 | | | |
| | | • | Temporary Employment Services City of Houston | 212,691 | | | |
| | | • | Temporary Employment Services Comptroller of Public Accounts | 1,986,533 | | | |
| | | • | Temporary Employment Services Department of Agriculture | 720,959 | | | |
| | | | Temporary Employment Services Department of Family and Protective Services | 532,984 | | | |
| | | | Temporary Employment Services Department of Information Resources | 115,379 | | | |
| | | • | Temporary Employment Services Department of Savings and Mortgage Lending | 28,912 | | | |
| | | • | Temporary Employment Services Department of State Health Services | 2,477,108 | | | |
| | | • | Temporary Employment Services Employees Retirement System of Texas | 112,919 | | | |

| General Land Office Temporary Employment Services Governor – Executive Temporary Employment Services Health and Human Services Office of Consumer Credit Commissione Temporary Employment Services Office of Consumer Credit Commissioner Temporary Employment Services Office of Court Administration Temporary Employment Services Office of the Attorney General Temporary Employment Services Public Utility Commission of Texas Temporary Employment Services Railroad Commission of Texas Temporary Employment Services Railroad Commission of Texas Temporary Employment Services Secretary of State Temporary Employment Services Secretary of State Temporary Employment Services State Board of Dental Examiners State Office of Administrative Hearings Temporary Employment Services Teacher Retirement System of Texas Temporary Employment Services Teacher Retirement System of Texas Temporary Employment Services Teacher Retirement System of Texas Temporary Employment Services Texas Alcoholic Beverage Texas Alcoholic Beverage Texas Board of Chropractic Examiners Temporary Employment Services Texas Board of Nursing Temporary Employment Services Texas Commission on Environmental Quality Temporary Employment Services | General Land Office Temporary Employment Services Governor – Executive Temporary Employment Services Health and Human Services Office of Consumer Credit Commissione Temporary Employment Services Office of Consumer Credit Commissioner Temporary Employment Services Office of Consumer Credit Commissioner Temporary Employment Services Office of the Attorney General Office of the Attorney General Temporary Employment Services Public Utility Commission of Texas Temporary Employment Services Rallroad Commission of Texas Temporary Employment Services Rallroad Commission of Texas Temporary Employment Services Secretary of State Temporary Employment Services State Board of Dental Examiners Temporary Employment Services State Board of Dental Examiners Temporary Employment Services State Office of Administrative Hearings Temporary Employment Services Texas Alcoholic Beverage Commission Texas Temporary Employment Services Texas Board of Chiropractice Texas Board of Chiropractices Texas Board of Professional Geoscientists Temporary Employment Services Texas Board of Professional Geoscientists Temporary Employment Services Texas Board of Professional Geoscientists Temporary Employment Services Texas Commission Dental Examiners Temporary Employment Services Texas Commission Dental Exami | | | | 1 | 1 | |
|--|--|--|---|--|-----------|---|--|
| • Temporary Employment Services Public Utility Commission • Temporary Employment Services Office of Consumer Credit Commission • Temporary Employment Services Office of Court Administration • Temporary Employment Services Office of Court Administration • Temporary Employment Services Office of the Attorney General • Temporary Employment Services Public Utility Commission of Texas • Temporary Employment Services Public Utility Commission of Texas • Temporary Employment Services Railroad Commission of Texas • Temporary Employment Services Secretary of State • Temporary Employment Services Secretary of State • Temporary Employment Services State Board of Dental Examiners • Temporary Employment Services State Office of Administrative Hearings • Temporary Employment Services Texas Alcoholic Beverage Commission • Temporary Employment Services Texas Board of Chriopractic Examiners • Temporary Employment Services Texas Board of Chriopractic Examiners • Temporary Employment Services Texas Board of Professional Geoscientists • Temporary Employment Services Texas Board of Professional Geoscientists • Temporary Employment Services Texas Board of Professional Geoscientists • Temporary Employment Services Texas Board of Professional Geoscientists • Temporary Employment Services Texas Commission on Environmental Quality • Temporary Employment Services Texas Commission on Environmental Quality • Temporary Employment Services Texas Commission on Environmental Quality • Temporary Employment Services Texas Commission on Environmental Quality | Governor – Executive 37,357 • Temporary Employment Services Health and Human Services Commission • Temporary Employment Services Office of Consumer Credit Commissioner • Temporary Employment Services Office of Court Administration • Temporary Employment Services Office of Court Administration • Temporary Employment Services Office of the Attorney General • Temporary Employment Services Public Utility Commission of Texas • Temporary Employment Services Railroad Commission of Texas • Temporary Employment Services Secretary of State • Temporary Employment Services Secretary of State • Temporary Employment Services State Board of Dental Examiners • Temporary Employment Services State Office of Administrative Hearings • Temporary Employment Services State Office of Administrative Hearings • Temporary Employment Services Texas Alcoholic Beverage Commission • Temporary Employment Services Texas Board of Chiropractic Examiners • Temporary Employment Services Texas Board of Chiropractic Examiners • Temporary Employment Services Texas Board of Professional Geoscientists • Temporary Employment Services Texas Board of Professional Geoscientists • Temporary Employment Services Texas Board of Professional Geoscientists • Temporary Employment Services Texas Board of Professional Geoscientists • Temporary Employment Services Texas Board of Professional Geoscientists • Temporary Employment Services Texas Commission on Environmental Quality • Temporary Employment Services Texas Commission on Environmental Quality • Temporary Employment Services Texas Commission on Environmental Quality | | • | Temporary Employment Services General Land Office | 4,167,988 | | |
| Health and Human Services Commission Temporary Employment Services Office of Consumer Credit Commissioner Temporary Employment Services Office of Court Administration Temporary Employment Services Office of the Attorney General Temporary Employment Services Public Utility Commission of Texas Temporary Employment Services Railroad Commission of Texas Temporary Employment Services Secretary of State Temporary Employment Services Secretary of State Temporary Employment Services State Board of Dental Examiners Temporary Employment Services State Office of Administrative Hearings Temporary Employment Services Texas Temporary Employment Services Texas Alcoholic Beverage Commission Temporary Employment Services Texas Alcoholic Beverage Texas Alcoholic Beverage Texas Board of Chiropractic Examiners Temporary Employment Services Texas Board of Professional Geoscientists Temporary Employment Services Texas Commission On Environmental Quality | Health and Human Services Commission Temporary Employment Services Office of Consumer Credit Commissioner Temporary Employment Services Office of Court Administration Temporary Employment Services Office of Court Administration Temporary Employment Services Office of the Attorney General Temporary Employment Services Public Utility Commission of Texas Temporary Employment Services Railroad Commission of Texas Temporary Employment Services Secretary of State Temporary Employment Services Secretary of State Temporary Employment Services State Board of Dental Examiners Temporary Employment Services State Office of Administrative Hearings Temporary Employment Services Texas Commission Temporary Employment Services Texas Alcoholic Beverage Commission Temporary Employment Services Texas Board of Chiropractic Examiners Temporary Employment Services Texas Board of Nursing Soormal Examiners Temporary Employment Services Texas Board of Nursing Soormal Soormal Services Texas Board of Pofessional Geoscientists Temporary Employment Services Texas Board of Pofessional Geoscientists Temporary Employment Services Texas Board of Pofessional Geoscientists Temporary Employment Services Texas Commission on Environmental Quality Temporary Employment Services Texas Commission on Environmental Quality Temporary Employment Services | | • | | 37,357 | | |
| Office of Consumer Credit Commissioner Temporary Employment Services Office of Court Administration Temporary Employment Services Office of the Attorney General Temporary Employment Services Public Utility Commission of Texas Temporary Employment Services Railroad Commission of Texas Temporary Employment Services Railroad Commission of Texas Temporary Employment Services Secretary of State Temporary Employment Services State Board of Dental Examiners Temporary Employment Services State Office of Administrative Hearings Temporary Employment Services Texas Pasa Actoholic Beverage Commission Temporary Employment Services Texas Board of Chiropractic Examiners Temporary Employment Services Texas Board of Nursing Sandra of Nursing Temporary Employment Services Texas Board of Forfessional Geoscientists Temporary Employment Services Texas Commission on Environmental Quality Temporary Employment Services Texas Commission on Environmental Quality | Office of Consumer Credit Commissioner Temporary Employment Services Office of Court Administration Temporary Employment Services Office of the Attorney General Temporary Employment Services Public Utility Commission of Texas Temporary Employment Services Railroad Commission of Texas Temporary Employment Services Secretary of State Temporary Employment Services State Board of Dental Examiners Temporary Employment Services State Office of Administrative Hearings Temporary Employment Services Texas Alcoholic Beverage Commission Temporary Employment Services Texas Board of Chiroractic Texas Temporary Employment Services Texas Board of Nursing Temporary Employment Services Texas Board of Nursing Temporary Employment Services Texas Board of Portessional Geoscientists Temporary Employment Services Texas Board of Porfessional Geoscientists Temporary Employment Services Texas Board of Porfessional Geoscientists Temporary Employment Services Texas Board of Professional Geoscientists Temporary Employment Services Texas Commission on Environmental Quality Temporary Employment Services Texas Evan Commission on Environmental Quality Temporary Employment Services Texas Evan Environmental Coulality Temporary Employment Services Texas Temporary Employment Services Texas Texas Commission on Environmental Quality Temporary Employment Services Texas Evan Commission on Environmental Quality Temporary Employment Services | | • | Health and Human Services | 3,438,624 | | |
| Office of Court Administration 85,192 Temporary Employment Services Office of the Attorney General 221,342 Temporary Employment Services Public Utility Commission of Texas 12,419 Temporary Employment Services Railroad Commission of Texas 28,652 Temporary Employment Services Secretary of State Poard of Dental Examiners 28,404 Temporary Employment Services State Board of Dental Examiners 38,404 Temporary Employment Services State Office of Administrative Hearings 49,395 Temporary Employment Services Texas Alcoholic Beverage 75,595 Temporary Employment Services Texas Board of Chiropractic 2,138 Examiners 75,595 Temporary Employment Services Texas Board of Chiropractic 2,138 Examiners 91 Temporary Employment Services Texas Board of Professional Geoscientists 12,236 Temporary Employment Services Texas Board of Professional Geoscientists 12,236 Temporary Employment Services Texas Board of Professional Geoscientists 12,236 Temporary Employment Services Texas Board of Professional Geoscientists 12,236 Temporary Employment Services Texas Board of Professional Geoscientists 12,236 Temporary Employment Services Texas Board of Professional Geoscientists 12,236 Temporary Employment Services Texas Board of Professional Geoscientists 12,236 Temporary Employment Services Texas Board of Professional Geoscientists 12,236 Temporary Employment Services Texas Board of Professional Geoscientists 12,236 Temporary Employment Services Texas Board of Professional Geoscientists 12,236 Temporary Employment Services Texas Board of Professional Geoscientists 12,236 Temporary Employment Services Texas Board of Professional Geoscientists 12,236 Temporary Employment Services Texas Board of Professional Geoscientists 12,236 Temporary Employment Services Texas Board of Professional Geoscientists 12,236 Temporary Employment Services Texas Board of Professional Geoscientists 12,236 Temporary Employment Services Texas Board of Professional Geoscientists 12,236 Temporary Employment Services Texas Board of Professional Geo | Office of Court Administration Temporary Employment Services Office of the Attorney General Temporary Employment Services Public Utility Commission of Texas Temporary Employment Services Railroad Commission of Texas Temporary Employment Services Secretary of State Temporary Employment Services State Board of Dental Examiners Temporary Employment Services State Board of Dental Examiners Temporary Employment Services State Office of Administrative Hearings Temporary Employment Services Texacher Retirement System of Texas Temporary Employment Services Texas Alcoholic Beverage Commission Temporary Employment Services Texas Board of Chiropractic Examiners Temporary Employment Services Texas Board of Chiropractic Examiners Temporary Employment Services Texas Board of Professional Geoscientists Temporary Employment Services Texas Board of Professional Geoscientists Temporary Employment Services Texas Board of Professional Geoscientists Temporary Employment Services Texas Roard of Professional Geoscientists Temporary Employment Services Texas Roard of Professional Geoscientists Temporary Employment Services Texas Commission on Environmental Quality Temporary Employment Services Texas Commission on Environmental Quality Temporary Employment Services Texas Commission on Environmental Quality Temporary Employment Services | | • | Office of Consumer Credit Commissioner | 12,850 | | |
| Office of the Attorney General Temporary Employment Services Public Utility Commission of Texas Temporary Employment Services Railroad Commission of Texas Temporary Employment Services Secretary of State Temporary Employment Services State Board of Dental Examiners Temporary Employment Services State Office of Administrative Hearings Temporary Employment Services Teacher Retirement System of Texas Temporary Employment Services Texas Alcoholic Beverage Commission Temporary Employment Services Texas Board of Chiropractic Examiners Temporary Employment Services Texas Board of Chiropractic Examiners Temporary Employment Services Texas Board of Post Services Texas Commission on Environmental Quality Temporary Employment Services Texas Commission on Environmental Quality Temporary Employment Services Texas Commission on Environmental Quality | Office of the Attorney General Temporary Employment Services Public Utility Commission of Texas Temporary Employment Services Railroad Commission of Texas Temporary Employment Services Railroad Commission of Texas Temporary Employment Services Secretary of State Temporary Employment Services State Board of Dental Examiners Temporary Employment Services State Office of Administrative Hearings Temporary Employment Services Texacher Retirement System of Texas Temporary Employment Services Texas Alcoholic Beverage Commission Temporary Employment Services Texas Board of Chiropractic Examiners Temporary Employment Services Texas Board of Nursing Temporary Employment Services Texas Board of Nursing Temporary Employment Services Texas Board of Professional Geoscientists Temporary Employment Services Texas Board of Professional Geoscientists Temporary Employment Services Texas Board of Professional Geoscientists Temporary Employment Services Texas Commission on Environmental Quality Temporary Employment Services Texas Commission on Environmental Quality Temporary Employment Services Texas Commission on Environmental Quality Temporary Employment Services | | • | | 85,192 | | |
| Public Utility Commission of Texas Temporary Employment Services Railroad Commission of Texas Temporary Employment Services Secretary of State Temporary Employment Services Secretary of State Temporary Employment Services State Board of Dental Examiners Temporary Employment Services State Office of Administrative Hearings Temporary Employment Services Teacher Retirement System of Texas Temporary Employment Services Texas Alcoholic Beverage Commission Temporary Employment Services Texas Board of Chiropractic Examiners Temporary Employment Services Texas Board of Nursing Temporary Employment Services Texas Board of Professional Geoscientists Temporary Employment Services Texas Commission on Environmental Quality Temporary Employment Services Texas Commission on Environmental Quality Temporary Employment Services Texas Commission on Environmental Quality | Public Utility Commission of Texas Temporary Employment Services Railroad Commission of Texas Temporary Employment Services Secretary of State Temporary Employment Services Secretary of State Temporary Employment Services State Board of Dental Examiners Temporary Employment Services State Office of Administrative Hearings Temporary Employment Services Teacher Retirement System of Texas Temporary Employment Services Texas Alcoholic Beverage Commission Temporary Employment Services Texas Board of Chiropractic Examiners Temporary Employment Services Texas Board of Nursing Temporary Employment Services Texas Board of Professional Geoscientists Temporary Employment Services Texas Board of Professional Geoscientists Temporary Employment Services Texas Commission Days Geoscientists Temporary Employment Services Texas Board of Professional Geoscientists Temporary Employment Services Texas Commission on Environmental Quality | | • | | 221,342 | | |
| Railroad Commission of Texas Temporary Employment Services Secretary of State Temporary Employment Services State Board of Dental Examiners Temporary Employment Services State Office of Administrative Hearings Temporary Employment Services Teacher Retirement System of Texas Temporary Employment Services Texas Alcoholic Beverage Texas Alcoholic Beverage Texas Alcoholic Beverage Texas Board of Chiropractic Examiners Temporary Employment Services Texas Board of Chiropractic Examiners Temporary Employment Services Texas Board of Nursing Sa0,788 Temporary Employment Services Texas Board of Professional Geoscientists Temporary Employment Services Texas Board of Professional Geoscientists Temporary Employment Services Texas Commission on Environmental Quality Temporary Employment Services Texas Commission on Environmental Quality Temporary Employment Services | Railroad Commission of Texas Temporary Employment Services Secretary of State Temporary Employment Services State Board of Dental Examiners Temporary Employment Services State Office of Administrative Hearings Temporary Employment Services Texacher Retirement System of Texas Temporary Employment Services Texas Alcoholic Beverage Commission Temporary Employment Services Texas Board of Chiropractic Examiners Temporary Employment Services Texas Board of Professional Geoscientists Temporary Employment Services Texas Board of Professional Geoscientists Temporary Employment Services Texas Board of Professional Geoscientists Temporary Employment Services Texas Commission on Environmental Quality | | • | Public Utility Commission of | 12,419 | | |
| Secretary of State Temporary Employment Services State Board of Dental Examiners Temporary Employment Services State Office of Administrative Hearings Temporary Employment Services Teacher Retirement System of Texas Temporary Employment Services Texas Alcoholic Beverage Commission Temporary Employment Services Texas Board of Chiropractic Examiners Temporary Employment Services Texas Board of Nursing Temporary Employment Services Texas Board of Professional Geoscientists Temporary Employment Services Texas Commission On Environmental Quality | Secretary of State Temporary Employment Services State Board of Dental Examiners Temporary Employment Services State Office of Administrative Hearings Temporary Employment Services Teacher Retirement System of Texas Temporary Employment Services Teacher Retirement System of Texas Temporary Employment Services Texas Alcoholic Beverage Commission Temporary Employment Services Texas Board of Chiropractic Examiners Temporary Employment Services Texas Board of Professional Geoscientists Temporary Employment Services Texas Board of Professional Geoscientists Temporary Employment Services Texas Commission On Environmental Quality | | • | | 28,652 | | |
| State Board of Dental Examiners 8,404 • Temporary Employment Services State Office of Administrative Hearings • Temporary Employment Services Teacher Retirement System of Texas • Temporary Employment Services Texas Alcoholic Beverage Commission • Temporary Employment Services Texas Board of Chiropractic Examiners • Temporary Employment Services Texas Board of Nursing • Temporary Employment Services Texas Board of Professional Geoscientists • Temporary Employment Services Texas Board of Professional Geoscientists • Temporary Employment Services Texas Commission on Environmental Quality • Temporary Employment Services | State Board of Dental Examiners 8,404 • Temporary Employment Services State Office of Administrative Hearings • Temporary Employment Services Teacher Retirement System of Texas • Temporary Employment Services Texas Alcoholic Beverage Commission • Temporary Employment Services Texas Board of Chiropractic Examiners • Temporary Employment Services Texas Board of Nursing • Temporary Employment Services Texas Board of Nursing • Temporary Employment Services Texas Board of Professional Geoscientists • Temporary Employment Services Texas Commission on Environmental Quality • Temporary Employment Services Texas Commission on Environmental Quality • Temporary Employment Services | | • | | 92,996 | | |
| State Office of Administrative Hearings Temporary Employment Services Teacher Retirement System of Texas Temporary Employment Services Texas Alcoholic Beverage Commission Temporary Employment Services Texas Board of Chiropractic Examiners Temporary Employment Services Texas Board of Nursing Temporary Employment Services Texas Board of Professional Geoscientists Temporary Employment Services Texas Commission on Environmental Quality Temporary Employment Services | State Office of Administrative Hearings Temporary Employment Services Teacher Retirement System of Texas Temporary Employment Services Texas Alcoholic Beverage Commission Temporary Employment Services Texas Board of Chiropractic Examiners Temporary Employment Services Texas Board of Nursing Temporary Employment Services Texas Board of Professional Geoscientists Temporary Employment Services Texas Commission on Environmental Quality Temporary Employment Services Texas Commission on Environmental Quality Temporary Employment Services | | • | | 8,404 | | |
| Teacher Retirement System of Texas Temporary Employment Services Texas Alcoholic Beverage Commission Temporary Employment Services Texas Board of Chiropractic Examiners Temporary Employment Services Texas Board of Nursing Temporary Employment Services Texas Board of Nursing Temporary Employment Services Texas Board of Professional Geoscientists Temporary Employment Services Texas Commission on Environmental Quality Temporary Employment Services | Teacher Retirement System of Texas Temporary Employment Services Texas Alcoholic Beverage Commission Temporary Employment Services Texas Board of Chiropractic Examiners Temporary Employment Services Texas Board of Nursing Temporary Employment Services Texas Board of Professional Geoscientists Temporary Employment Services Texas Board of Professional Geoscientists Temporary Employment Services Texas Commission on Environmental Quality Temporary Employment Services Texas Commission on Environmental Quality Temporary Employment Services | | • | State Office of Administrative Hearings | 58,168 | | |
| Texas Alcoholic Beverage Commission Temporary Employment Services Texas Board of Chiropractic Examiners Temporary Employment Services Texas Board of Nursing Temporary Employment Services Texas Board of Professional Geoscientists Temporary Employment Services Texas Commission on Environmental Quality Temporary Employment Services | Texas Alcoholic Beverage Commission Temporary Employment Services Texas Board of Chiropractic Examiners Temporary Employment Services Texas Board of Nursing Temporary Employment Services Texas Board of Professional Geoscientists Temporary Employment Services Texas Board of Professional Geoscientists Temporary Employment Services Texas Commission on Environmental Quality Temporary Employment Services | | • | Teacher Retirement System of Texas | 49,395 | | |
| Texas Board of Chiropractic Examiners Temporary Employment Services Texas Board of Nursing Temporary Employment Services Texas Board of Professional Geoscientists Temporary Employment Services Texas Commission on Environmental Quality Temporary Employment Services Texas Commission on Environmental Quality Temporary Employment Services | Texas Board of Chiropractic Examiners Temporary Employment Services Texas Board of Nursing Temporary Employment Services Texas Board of Professional Geoscientists Temporary Employment Services Texas Board of Professional Geoscientists Temporary Employment Services Texas Commission on Environmental Quality Temporary Employment Services | | • | Texas Alcoholic Beverage | 75,595 | | |
| Texas Board of Nursing Temporary Employment Services Texas Board of Professional Geoscientists Temporary Employment Services Texas Commission on Environmental Quality Temporary Employment Services Texas Commission on Environmental Quality Temporary Employment Services | Texas Board of Nursing Temporary Employment Services Texas Board of Professional Geoscientists Temporary Employment Services Texas Commission on Environmental Quality Temporary Employment Services Texas Commission on Environmental Quality | | | Texas Board of Chiropractic | 2,138 | | |
| Texas Board of Professional 939 Geoscientists Temporary Employment Services Texas Commission on 207,236 Environmental Quality Temporary Employment Services | Texas Board of Professional 939 Geoscientists Temporary Employment Services Texas Commission on 207,236 Environmental Quality Temporary Employment Services | | | , , , , | 530,788 | | |
| Texas Commission on 207,236 Environmental Quality Temporary Employment Services | Texas Commission on 207,236 Environmental Quality Temporary Employment Services | | • | Texas Board of Professional Geoscientists | 939 | | |
| | | | • | Texas Commission on Environmental Quality | 207,236 | | |
| Texas Department of Banking | | | • | | 40,834 | | |

| | _ | Temporary Employment Services | | | |
|--|---|---|-----------|--|--|
| | • | Texas Department of Insurance | 294,752 | | |
| | • | Temporary Employment Services Texas Department of Licensing and Regulation | 16,828 | | |
| | • | Temporary Employment Services Texas Department of Motor Vehicles | 1,090,145 | | |
| | • | Temporary Employment Services Texas Department of Public Safety | 519,577 | | |
| | • | Temporary Employment Services Texas Department of Transportation | 1,394,883 | | |
| | • | Temporary Employment Services Texas Division of Emergency Management | 550,344 | | |
| | • | Temporary Employment Services Texas Education Agency | 239,221 | | |
| | • | Temporary Employment Services Texas Facilities Commission | 63,496 | | |
| | • | Temporary Employment Services Texas Higher Education Coordinating Board | 31,383 | | |
| | • | Temporary Employment Services Texas Historical Commission | 67,449 | | |
| | • | Temporary Employment Services Texas Lottery Commission | 173,926 | | |
| | • | Temporary Employment Services Texas Parks and Wildlife Department | 453,345 | | |
| | • | Temporary Employment Services Texas Real Estate Commission | 8,079 | | |
| | | Temporary Employment Services Texas State Board of Public Accountancy | 31,356 | | |
| | | Temporary Employment Services Texas Treasury Safekeeping Trust Company | 112,491 | | |
| | • | Temporary Employment Services Texas Veterans Commission | 239,254 | | |
| | • | Temporary Employment Services Texas Water Development Board | 26,511 | | |
| | • | Temporary Employment Services Texas Workforce Commission | 2,418,668 | | |

| | | • | Temporary Employment Services Travis County | 25,153 | | | |
|-----|---|---|--|---------|-----------|-----|----|
| | | • | Temporary Employment Services University of Texas at Arlington | 171,851 | | | |
| 10. | Professional Contract Services, Inc. 718 FM 1626 West, Building | • | Air Filter Service Texas Department of Transportation | 160,714 | 1,086,029 | 45 | 4 |
| | 100 Austin, Texas 78748 | • | Janitorial Maintenance City of El Paso | 816,723 | | | |
| | (512) 358-8887 | • | Janitorial Maintenance Texas Department of Transportation | 108,592 | | | |
| 11. | Relief Enterprise of Texas, Inc. 6448 Highway 290 East, | • | Bat Guano Removal Texas Department of Transportation | 53,087 | 3,768,210 | 146 | 90 |
| | Suite E-107 Austin, Texas 78723 (512) 467-0115 | • | Debris Pickup Texas Department of Transportation | 409,253 | | | |
| | | • | Grounds Maintenance Texas Department of Transportation | 111,096 | | | |
| | | • | Grounds Maintenance Texas Juvenile Justice Department Janitorial Maintenance | 2,936 | | | |
| | | | Health and Human Services Commission | 693,726 | | | |
| | | • | Janitorial Maintenance Texas Department of Motor Vehicles | 5,625 | | | |
| | | | Janitorial Maintenance Texas Department of Public Safety | 15,731 | | | |
| | | | Janitorial Maintenance Texas Department of Transportation | 226,661 | | | |
| | | · | Janitorial Maintenance Texas Historical Commission | 24,522 | | | |
| | | • | Janitorial Maintenance Texas Juvenile Justice Department | 195,280 | | | |
| | | • | Janitorial/Grounds Maintenance Texas Department of Transportation | 35,860 | | | |
| | | • | Landscape Maintenance Angelo State University | 47,132 | | | |

| | | • | Landscape Maintenance Texas Department of | 443,475 | | | |
|-----|----------------------------------|---|--|-----------|-----------|----|---|
| | | | Transportation | 443,473 | | | |
| | | • | Litter Pickup City of Austin | 378,091 | | | |
| | | • | Litter Pickup Texas Department of Transportation | 661,238 | | | |
| | | • | Moving Maintenance Adjutant General's Department | 33,826 | | | |
| | | • | Moving Maintenance Office of Consumer Credit Commissioner | 628 | | | |
| | | • | Moving Maintenance Office of Public Utility Counsel | 6,363 | | | |
| | | • | Moving Maintenance Office of the Attorney General | 101,185 | | | |
| | | • | Moving Maintenance Texas Lottery Commission | 21,066 | | | |
| | | • | Picnic Area Maintenance Texas Department of Transportation | 268,399 | | | |
| | | • | Service Station Attendant Texas Department of Transportation | 33,030 | | | |
| 12. | Travis Association for the | • | Air Freshener | 346 | 3,079,748 | 44 | 3 |
| | Blind 2307 Business Center Drive | • | Binders, 3 Ring Pressboard | 5,799 | | | |
| | Austin, Texas 78744 | • | Binders, Recycled | 222,040 | | | |
| | (512) 442-2329 | • | Cleaner/Degreaser, Environmentally Safe | 7,541 | | | |
| | | • | Clipboards/Padholders | 922 | | | |
| | | • | Coffee, Instant | 2,912 | | | |
| | | • | Correctpac Cleaning Products | 1,305 | | | |
| | | • | Detergent, Laundry | 59,291 | | | |
| | | • | Glass Cleaner | 321 | | | |
| | | • | Hand Sanitizer - Instant | 1,314,785 | | | |
| | | • | Hand Soap | 238,364 | | | |
| | | • | Liquid Soap/Dispensers | 759,069 | | | |
| | | • | Portion Pac Cleaning Products | 406,271 | | | |
| | | • | Service Awards, Specialty Type | 28,543 | | | |
| | | • | Sheet Lifters | 5 | | | |
| | | • | Sunscreen | 32,234 | | | |

| 13. | VRC Industries | • | Backup Horns | 5,107 | 237,073 | 82 | 4 |
|-----|---|---|---|---------|---------|----|----|
| | Austin State Supported Living Center | • | Binding, Wide Back Plastic | 1,739 | | | |
| | 2203 West 35th Street | • | Compact Discs | 31,604 | | | |
| | Austin, Texas 78703 (512) 374-6667 | • | Toothbrushes | 198,623 | | | |
| 14. | Beaumont Products & Services, Inc. 1305 Washington | • | Grounds Maintenance City of Beaumont | 256,136 | 511,814 | 29 | 7 |
| | Boulevard Beaumont, Texas 77705 | • | Litter Pickup City of Beaumont | 253,528 | | | |
| | (409) 838-2029 | • | Litter Pickup Jefferson County | 2,150 | | | |
| 15. | Opportunities for Deserving Individuals, Inc. 5925 Phelan Boulevard | • | Janitorial Maintenance Health and Human Services Commission | 160,983 | 360,459 | 26 | 11 |
| | Beaumont, Texas 77706 (409) 835-3547 | • | Janitorial Maintenance Texas Department of Motor Vehicles | 21,799 | | | |
| | | • | Janitorial Maintenance Texas Department of Public Safety | 10,362 | | | |
| | | • | Janitorial Maintenance Texas Department of Transportation | 120,321 | | | |
| | | | Janitorial Maintenance Texas Juvenile Justice Department | 46,994 | | | |
| 16. | Spindletop Center | • | Litter Pickup Sticks | 333 | 20,785 | 6 | 1 |
| | 655 South Eighth Street Beaumont, Texas 77701 (409) 784-5400 | | Janitorial Maintenance Health and Human Services Commission | 10,544 | | | |
| | | | Janitorial Maintenance Texas Department of Transportation | 9,908 | | | |
| 17. | West Texas Centers for MHMR 501 Birdwell Lane, Suite 28- | • | Janitorial Maintenance Health and Human Services Commission | 8,811 | 62,963 | 34 | 21 |
| | F Big Spring, Texas 79720 (432) 264-2676 | • | Janitorial Maintenance Texas Department of Transportation | 16,032 | | | |
| | | • | Picnic Area Maintenance Texas Department of Transportation | 38,120 | | | |

| | I | 1 | | | | | |
|-----|---|---|---|---------|-----------|----|----|
| 18. | Center for Life Resources/ | • | Brassieres | 192,836 | 590,324 | 24 | 12 |
| | Janie Clements Industries Central Texas MHMR | • | Panties | 114,124 | | | |
| | Center 408 Mulberry Street Brownwood, Texas 76804 | • | Grounds Maintenance Texas Department of Transportation | 3,380 | | | |
| | (325) 643-3526 | • | Janitorial Maintenance Texas Department of Transportation | 203,426 | | | |
| | | • | Picnic Area Maintenance Texas Department of Transportation | 76,558 | | | |
| 19. | Junction Five-O-Five 4410 College Main Street Bryan, Texas 77801 | • | Grounds Maintenance Texas Department of Transportation | 1,425 | 94,989 | 9 | 2 |
| | (979) 846-3670 | • | Landscape Maintenance Texas Department of Transportation | 2,039 | | | |
| | | • | Picnic Area Maintenance Texas Department of Transportation | 65,852 | | | |
| | | • | Recycling Maintenance City of Bryan | 25,673 | | | |
| 20. | SDR & Associates, Inc. 22281 State Highway 64 Canton, Texas 75103 | • | Grounds Maintenance Texas Department of Public Safety | 11,473 | 1,262,789 | 10 | 3 |
| | (214) 405-9097 | | Grounds Maintenance Texas Department of Transportation | 13,137 | | | |
| | | • | Janitorial Maintenance Adjutant General's Department | 288,110 | | | |
| | | | Janitorial Maintenance Texas Department of Public Safety | 4,500 | | | |
| | | | Litter Pickup Texas Department of Transportation | 595,649 | | | |
| | | ٠ | Tree and Brush Control Adjutant General's Department | 223,170 | | | |
| | | • | Vegetation Control Adjutant General's Department | 126,750 | | | |
| 21. | G & H EQUITAS Foundation 7413 Elizondo Drive | • | Janitorial Maintenance Health and Human Services Commission | 67,604 | 115,602 | 15 | 3 |

| | Corpus Christi, Texas 78414 (361) 549-3434 | • | Janitorial/Grounds Maintenance Texas Department of Transportation | 47,998 | | | |
|-----|---|---|---|--------|---------|----|---|
| 22. | Goodwill Industries of South Texas, Inc. 2961 South Port Avenue | • | Document Destruction Adjutant General's Department | 1,980 | 612,215 | 33 | 3 |
| | Corpus Christi, Texas 78405 (361) 884-4068 | • | Document Destruction Comptroller of Public Accounts | 1,785 | | | |
| | | • | Document Destruction Department of Aging and Disability Services | 1,842 | | | |
| | | • | Document Destruction Department of Agriculture | 361 | | | |
| | | • | Document Destruction Health and Human Services Commission | 77,798 | | | |
| | | • | Document Destruction Office of the Attorney General | 9,830 | | | |
| | | • | Document Destruction State Office of Administrative Hearings | 281 | | | |
| | | | Document Destruction Texas A&M University – Corpus Christi | 6,967 | | | |
| | | | Document Destruction Texas Alcoholic Beverage Commission | 425 | | | |
| | | · | Document Destruction Texas Department of Insurance | 1,229 | | | |
| | | | Document Destruction Texas Department of Public Safety | 1,348 | | | |
| | | | Document Destruction Texas Department of Transportation | 7,595 | | | |
| | | | Document Destruction Texas Juvenile Justice Department | 5,692 | | | |
| | | • | Document Destruction Texas Parks and Wildlife Department | 311 | | | |
| | | • | Document Destruction Texas Workforce Commission | 5,464 | | | |
| | | • | Grounds Maintenance Texas Department of Public Safety | 9,358 | | | |

| Janitorial Maintenance Health and Human Services Commission Janitorial Maintenance Texas Department of Public Safety Janitorial Maintenance Texas Department of | |
|---|----|
| Commission Janitorial Maintenance Texas Department of Public Safety Janitorial Maintenance Texas Department of 29,134 | |
| Janitorial Maintenance Texas Department of Public 305,028 Safety Janitorial Maintenance Texas Department of 29,134 | |
| Texas Department of Public 305,028 Safety Ianitorial Maintenance Texas Department of 29,134 | |
| Safety I Janitorial Maintenance Texas Department of 29,134 | |
| Janitorial Maintenance Texas Department of 29,134 | |
| Texas Department of 29,134 | |
| | |
| | |
| Transportation | |
| Janitorial Maintenance | |
| Texas Juvenile Justice 17,957 | |
| Department | |
| Janitorial Maintenance | |
| Texas Parks and Wildlife 8,113 | |
| | |
| Department Landscape Maintenance | |
| Landscape Maintenance To the Country of th | |
| Texas Department of Public 2,163 | |
| Safety | |
| Technical Assistance | |
| Texas Department of 27,450 | |
| Transportation | |
| | |
| 23. Goodwill Industries of • Temporary Employment Services 48 | 14 |
| South Texas, Inc. Department of Family and 683 1,146,551 | 14 |
| Goodwill Temporary Protective Services | |
| Services • Temporary Employment Services | |
| 2961 South Port Avenue Department of State Health 84,352 | |
| Corpus Christi, Texas 78405 Services | |
| (361) 884-4068 • Temporary Employment Services | |
| Health and Human Services 42,481 | |
| Commission | |
| Temporary Employment Services | |
| Office of the Attorney General 904,691 | |
| Office of the Attorney deficial | |
| Temporary Employment Services 2 206 | |
| Texas Animal Health Commission 2,806 | |
| Temporary Employment Services | |
| Texas Department of Public 288 | |
| Safety | |
| | |
| | |
| Temporary Employment Services Toyos Parastment of 15,703 | |
| Texas Department of 15,702 | l |
| Texas Department of 15,702 Transportation | |
| Texas Department of 15,702 Transportation • Temporary Employment Services | |
| Texas Department of 15,702 Transportation Temporary Employment Services Texas Division of Emergency 71,562 | |
| Texas Department of 15,702 Transportation Temporary Employment Services Texas Division of Emergency 71,562 Management | |
| Texas Department of 15,702 Transportation Temporary Employment Services Texas Division of Emergency 71,562 Management Temporary Employment Services | |
| Texas Department of 15,702 Transportation Temporary Employment Services Texas Division of Emergency 71,562 Management | |

| 24. | Nueces Center for Mental Health and Intellectual Disabilities | • | Grounds Maintenance Texas Department of Transportation | 55,330 | 194,546 | 10 | 2 |
|----------|---|---|--|-----------|------------|----|----|
| | MHMR of Nueces County | • | Litter Pickup | | | | |
| | 1630 South Brownlee | | Texas Department of | | | | |
| | Boulevard | | Transportation | 139,216 | | | |
| | Corpus Christi, Texas 78404 (361) 886-6900 | | | | | | |
| | \ <u>-</u> / | | | | | | |
| 25. | South Texas Lighthouse for | • | Bag, Paper | 950,845 | 11,103,815 | 14 | 2 |
| | the Blind | • | Bathroom Tissue | 4,877,339 | | | |
| | 4421 Agnes Street Corpus Christi, Texas 78405 | • | Biodegradable Cleaners | 1,036,556 | | | |
| | (361) 883-6553 | • | Blood Alcohol Test Kit | 243,509 | | | |
| | • | • | Cleaner, Carpet | 234 | | | |
| | | • | Cleaner, Disinfectant | 168,039 | | | |
| | | • | Cleaner/Degreaser, Environmentally Safe | 67,618 | | | |
| | | • | Detergent, Laundry | 6,841 | | | |
| | | • | DNA Collection Kit | 489,644 | | | |
| | | • | DVD and CD Sleeves | 17,533 | | | |
| | | • | Envelopes | 35,236 | | | |
| | | • | Floor Wax/Stripper/Spray Buff | 171,804 | | | |
| | | • | Index Tabs | 37,491 | | | |
| | | • | Labels | 140,744 | | | |
| | | • | Lunch Tray | 1,060,550 | | | |
| | | • | Mouse Pads, Computer | 3,813 | | | |
| | | • | Odor Eliminator | 43,065 | | | |
| | | • | Padlock | 103,516 | | | |
| | | • | Restock Fee CRP | 7 | | | |
| | | • | Service Awards, Specialty Type | 264 | | | |
| | | • | Toilet Bowl Cleaner | 27,113 | | | |
| | | • | Trash Can Liners | 1,622,054 | | | |
| 26. | The EB Foundation | , | Grounds Maintenance | | | 30 | 14 |
| | 4402 Crosstown Expressway | | Texas Parks and Wildlife | 2,686 | 724,757 | 30 | 14 |
| <u> </u> | Corpus Christi, Texas 78415 | | Department | | | | |
| | (361) 857-6633 | ٠ | Janitorial Maintenance Health and Human Services | 10,560 | | | |
| | | | Commission | 10,500 | | | |
| | | • | Janitorial Maintenance | | | | |
| | | | Texas Department of Public | 8,345 | | | |
| | | | Safety | | | | |
| | | • | Janitorial Maintenance Texas Department of | 128,331 | | | |
| | | | Transportation | 120,331 | | | |
| | <u> </u> | | <u>'</u> | 1 | -1 | 1 | 85 |

| | | _ | Janitarial/Crounds Maintaras | T | 1 | 1 | 1 |
|-----|---|---|--------------------------------|---------|--------|----|---|
| | | • | Janitorial/Grounds Maintenance | 217 170 | | | |
| | | | Texas Department of | 217,170 | | | |
| | | | Transportation | | 1 | | |
| | | • | Landscape Maintenance | 764 | | | |
| | | | Texas Parks and Wildlife | 764 | | | |
| | | | Department | | | | |
| | | • | Litter Pickup | | | | |
| | | | Texas Department of | 278,209 | | | |
| | | | Transportation | | | | |
| | | • | Picnic Area Maintenance | | | | |
| | | | Texas Department of | 59,508 | | | |
| | | | Transportation | | | | |
| | | • | Service Station Attendant | | | | |
| | | | Texas Department of | 16,684 | | | |
| | | | Transportation | | | | |
| | | • | Tree Pruning/Trimming | | | | |
| | | | Adjutant General's Department | 2,500 | | | |
| | | | , | | | | |
| 27 | Wasda Fts | | Dustrian Cat | | | 29 | 0 |
| 27. | Woods Etc. | • | Dustpan Set | 3,347 | 89,339 | 23 | |
| | Corpus Christi State Supported Living Center | • | Folder, Classification | 4,516 | | | |
| | 902 Airport Road | • | Shredder Oil | 8,601 | | | |
| | Corpus Christi, Texas 78405 | • | Table, Folding Work | 41,617 | | | |
| | (361) 883-1540 | • | Document Destruction | | | | |
| | | | Texas Parks and Wildlife | 120 | | | |
| | | | Department | | | | |
| | | • | Grounds Maintenance | | | | |
| | | | Texas Department of Public | 2,150 | | | |
| | | | Safety | , | | | |
| | | • | Janitorial Maintenance | | | | |
| | | | General Land Office | 1,000 | | | |
| | | | | | | | |
| | | • | Janitorial Maintenance | 4,530 | | | |
| | | | Texas Department of Insurance | 7,550 | | | |
| | | • | Janitorial Maintenance | | | | |
| | | | Texas Department of Public | 7,904 | | | |
| | | | Safety | 1 | | | |
| | | • | Janitorial Maintenance | | | | |
| | | | Texas Department of | 3,965 | | | |
| | | | Transportation | -, | | | |
| | | • | Janitorial Maintenance | 1 | | | 1 |
| | | | Texas Lottery Commission | 2,593 | | | |
| | | | · | | | - | |
| | | • | Janitorial Maintenance | 1 | | | |
| | | | Texas Parks and Wildlife | 5,086 | | | |
| | | | Department | ļ | | ļ | 1 |
| | | • | Janitorial/Grounds Maintenance | | | | |
| | | | Texas Department of | 3,910 | | | |
| | | 1 | Transportation | | | | |

| 28. | Bootstraps Occupation Services, Inc. 5785 Old McGregor Crawford Road Crawford, Texas 76638 (254) 366-6256 | • | Janitorial/Grounds Maintenance Texas Department of Transportation Litter Pickup Texas Department of Transportation Picnic Area Maintenance Texas Department of Transportation | 22,150 1,431,260 143,513 | 1,596,923 | 30 | 7 |
|-----|---|---|---|--------------------------------|-----------|----|---|
| 29. | Dimmit/Zavala County IDD Work Center Camino Real Community Services 613 West Zavala Street Crystal City, Texas 78839 (830) 876-2421 | • | Raisins | 1,549,967 | 1,549,967 | 8 | 0 |
| 30. | A Lift for Life Outreach Center, Inc. 230 Turin Street | • | Grounds Maintenance Texas Department of Transportation | 48,489 | 1,688,015 | 53 | 8 |
| | Dallas, Texas 75217 (214) 367-0600 | • | Janitorial Maintenance Health and Human Services Commission | 112,122 | | | |
| | | • | Janitorial Maintenance Office of the Attorney General | 16,146 | | | |
| | | • | Janitorial Maintenance Texas Department of Public Safety | 158,551 | | | |
| | | • | Janitorial Maintenance Texas Department of Transportation | 73,321 | | | |
| | | • | Janitorial Maintenance Texas Juvenile Justice Department | 29,503 | | | |
| | | • | Janitorial Maintenance Texas Workforce Commission | 11,940 | | | |
| | | • | Janitorial/Grounds Maintenance Health and Human Services Commission | 12,425 | | | |
| | | • | Janitorial/Grounds Maintenance Texas Department of Transportation | 117,680 | | | |
| | | • | Litter Pickup Texas Department of Transportation | 1,107,838 | | | |

| 31. | Achieve Citizens Development Center | • | Janitorial Maintenance Texas Department of Transportation | 6,249 | 25,502 | 19 | 3 |
|-----|--|---|---|-----------|-----------|----|---|
| | 880 Ambassador Row Dallas, Texas 75247 | • | Janitorial Maintenance Texas Workforce Commission | 5,660 | | | |
| | (214) 637-2911 | • | Janitorial/Grounds Maintenance Texas Department of Transportation | 13,593 | | | |
| 32. | Achieve Citizens Development Center Temporary Services 880 Ambassador Row Dallas, Texas 75247 (214) 637-2911 | • | Temporary Employment Services Texas Workforce Commission | 38,670 | 38,670 | 43 | 0 |
| 33. | Dallas Lighthouse for the | • | Binders, Award | 9,462 | 5,584,620 | 39 | 6 |
| | 4306 Capitol Avenue | • | Bottled Water | 293,543 | | | |
| | Dallas, Texas 75204 | • | Dry Erase Starter Kit | 1,454 | | | |
| | (214) 420-9401 | • | DVD and CD Sleeves | 77 | | | |
| | | • | Erasers, Cleaners | 9,818 | | | |
| | | • | File Organizer | 59,477 | | | |
| | | • | Fish | 2,329,426 | | | |
| | | • | Hanging Wall Pocket | 2,944 | | | |
| | | • | Highlighters & Markers | 180,892 | | | |
| | | • | Mailer, Bubble | 14,695 | | | |
| | | • | Paperboard Mailer | 5,477 | | | |
| | | • | Protective Helmets | 145,976 | | | |
| | | • | Restock Fee CRP | 451 | | | |
| | | • | Road Side Stand | 59,344 | | | |
| | | • | Safety Shirts and Vests | 1,295,419 | | | |
| | | • | Safety Sign | 756,884 | | | |
| | | • | Safety Trousers | 49,571 | | | |
| | | • | Service Awards, Specialty Type | 2,486 | | | |
| | | • | Toothpaste | 366,911 | | | |
| | | • | VuRyte Workstation | 313 | | | |
| 34. | Goodwill Industries of Dallas, Inc. 3020 North Westmoreland Dallas, Texas 75212 (214) 638-2800 | • | Janitorial Maintenance Department of Agriculture | 17,922 | 17,922 | 10 | 0 |

| | | | | | T | 1 | |
|-----|--|---|---|-------------------|-----------|----|----|
| 35. | Precious Gems Services, Inc. 7702 Los Gatos Drive Dallas, Texas 75232 (972) 224-5638 | • | Janitorial/Grounds Maintenance Texas Department of Transportation Litter Pickup Texas Department of Transportation Mowing Maintenance | 18,073 205,825 | 276,698 | 21 | 5 |
| | | | Adjutant General's Department | 52,800 | | | |
| 36. | Rising Star Resource Development 4308 Bryan Street Dallas, Texas 75204 | • | Furniture Cleaning/Reupholstering Texas Workforce Commission Grounds Maintenance | 504 | 1,288,124 | 44 | 35 |
| | (972) 679-2965 | | Texas Department of Public | 1,520 | | | |
| | | • | Safety Janitorial Maintenance Health and Human Services Commission | 521,786 | | | |
| | | • | Janitorial Maintenance Texas Animal Health Commission | 17,945 | | | |
| | | • | Janitorial Maintenance Texas Department of Public Safety | 110,260 | | | |
| | | • | Janitorial Maintenance Texas Department of Transportation | 576,362 | | | |
| | | • | Janitorial Maintenance Texas Lottery Commission | 9,278 | | | |
| | | • | Janitorial Maintenance Texas Parks and Wildlife Department | 4,355 | | | |
| | | | Janitorial Maintenance Texas Workforce Commission | 39,624 | | | |
| | | | Moving Maintenance Texas Juvenile Justice Department | 4,800 | | | |
| | | • | Moving Maintenance Texas Workforce Commission | 1,690 | | | |
| 37. | Rising Star Resource Development Temporary Services | • | Temporary Employment Services Office of the Attorney General | 543,323 | 552,385 | 17 | 14 |
| | 4308 Bryan Street Dallas, Texas 75204 (972) 679-2965 | • | Temporary Employment Services Texas Department of Public Safety | 9,062 | | | |
| 38. | Tex-Spice | | Headphones | 192 | 1,310,587 | 24 | 9 |

| | Medina County Shelter Workshop 198 County Road 6702 Devine, Texas 78016 (830) 663-9248 | • | Spices | 1,310,395 | | | |
|-----|--|---|--|-----------|-----------|----|----|
| 39. | Frio County IDD Work | • | Chairs, Big and Tall Series | 18,804 | 221,161 | 4 | 0 |
| | Center Camino Real Community | • | Chairs, Ergonomic | 172,323 | | | |
| | Services | • | Chairs, Folding | 1,876 | | | |
| | 509 Martin Branch Road | • | Chairs, MS Office | 26,481 | | | |
| | Dilley, Texas 78017 | • | Restock Fee CRP | 71 | | | |
| | (830) 965-4004 | • | Stools, Laboratory | 754 | | | |
| | | • | Walkers | 195 | | | |
| | | • | Wheelchairs | 657 | | | |
| 40. | Maverick County IDD Work | • | Dip, Packaged | 140,540 | 182,824 | 31 | 0 |
| | Center Camino Real Community | • | Motivational Art | 553 | | | |
| | Services | • | Picture Frames, Aluminum | 7,010 | | | |
| | 757 Rio Grande Street | • | Picture Frames, Hardwood | 34,608 | | | |
| | Eagle Pass, Texas 78852 (830) 752-1346 | • | Restock Fee CRP | 113 | | | |
| 41. | Aldersgate Enrichment Center | • | Air Filters | 9,693 | 627,784 | 18 | 4 |
| | 5001 Highway 183/84 East Early, Texas 76802 (325) 646-5608 | • | Grounds Maintenance Texas Department of Public Safety | 1,495 | | | |
| | (523) 040-3008 | • | Grounds Maintenance Texas Department of Transportation | 184,359 | | | |
| | | • | Litter Pickup Texas Department of Transportation | 386,626 | | | |
| | | | Picnic Area Maintenance Texas Department of Transportation | 45,611 | | | |
| 42. | Goodwill Services, Inc. 9611 Acer Avenue El Paso, Texas 79925 | | Bus Cleaning City of El Paso | 131,315 | 1,059,480 | 44 | 12 |
| | (915) 778-3371 | • | Document Destruction Comptroller of Public Accounts | 325 | | | |
| | | • | Document Destruction Department of Agriculture | 38 | | | |
| | | • | Document Destruction Health and Human Services Commission | 24,583 | | | |

| | | • | Document Destruction Texas Alcoholic Beverage Commission Grounds Maintenance | 127 | | | |
|-----|--|---|--|---------|---------|----|----|
| | | | Texas Department of Public Safety | 8,905 | | | |
| | | • | Janitorial Maintenance Adjutant General's Department | 167,058 | | | |
| | | • | Janitorial Maintenance City of El Paso | 403,500 | | | |
| | | • | Janitorial Maintenance Health and Human Services Commission | 65,276 | | | |
| | | • | Janitorial Maintenance Texas Alcoholic Beverage Commission | 12,223 | | | |
| | | • | Janitorial Maintenance Texas Department of Public Safety | 52,888 | | | |
| | | • | Janitorial Maintenance Texas Department of Transportation | 92,050 | | | |
| | | • | Janitorial Maintenance Texas Juvenile Justice Department | 46,340 | | | |
| | | • | Landscape Maintenance Texas Department of Transportation | 54,852 | | | |
| 43. | Goodwill Services, Inc. Goodwill Temporary Services | • | Temporary Employment Services Health and Human Services Commission | 28,841 | 409,750 | 11 | 8 |
| | 9611 Acer Avenue El Paso, Texas 79925 (915) 778-1858 | • | Temporary Employment Services Office of the Attorney General | 221,536 | | | |
| | (515) 110-1000 | | Temporary Employment Services Texas Commission on Environmental Quality | 159,373 | | | |
| 44. | PRIDE Industries, Inc. 10737 Gateway West, Suite 340 El Paso, Texas 79935 (916) 788-2134 | | Janitorial Maintenance Health and Human Services Commission | 286,420 | 286,420 | 15 | 11 |
| 45. | Readyone Industries 1414 Ability Drive El Paso, Texas 79936 | • | Document Destruction City of El Paso | 46,553 | 52,387 | 6 | 0 |
| | (915) 858-7277 | • | Document Destruction City of Socorro | 59 | | | |

| | | • | Document Destruction Office of the Attorney General Document Destruction Socorro ISD Document Destruction Texas Department of Insurance Document Destruction | 3,648 845 496 | | | |
|-----|--|---|--|---------------------|-----------|-----|----|
| 46. | Xceed Resources Border TM Industries, Inc. | • | Texas Juvenile Justice Department Janitorial Maintenance City of El Paso | 100,913 | 2,682,149 | 103 | 40 |
| | 201 North Clark, Suite B El Paso, Texas 79905 (915) 779-6431 | • | Janitorial Maintenance Texas Department of Transportation | 39,203 | | | |
| | | • | Landscape Maintenance City of El Paso | 27,787 | | | |
| | | • | Landscape Maintenance Texas Department of Transportation | 702,472 | | | |
| | | • | Litter Pickup City of El Paso | 1,260,132 | | | |
| | | • | Litter Pickup Texas Department of Transportation | 551,642 | | | |
| 47. | Wilson County IDD Work Center Camino Real Community Services 1323 Third Street Floresville, Texas 78114 (830) 216-7402 | • | Sauces | 612,376 | 612,376 | 51 | 0 |
| 48. | ABG Fulfillment | , | Dessert, Snack | 8,930 | 44,396 | 17 | 0 |
| | MHMR of Tarrant County 2716 Cullen Street Fort Worth, Texas 76107 (817) 569-4819 | • | Sheet Protectors | 35,466 | | | |
| 49. | Amplify | • | Booster Cables | 3,845 | 478,624 | 11 | 8 |
| | Expanco, Inc. 3005 Wichita Court | • | Hygiene Packs | 6,620 | | | |
| | Fort Worth, Texas 76140 | • | Storage Boxes | 186,614 | | | |
| | (817) 293-9486 | • | Document Destruction Adjutant General's Department | 23,363 | | | |

| ' | • | Document Destruction City of Dallas | 3,764 | | |
|---|---|--|---------|--|--|
| • | • | Document Destruction City of Grand Prairie | 9,860 | | |
| • | • | Document Destruction Comptroller of Public Accounts | 6,021 | | |
| • | • | Document Destruction Department of Agriculture | 541 | | |
| • | • | Document Destruction Health and Human Services Commission | 173,152 | | |
| • | • | Document Destruction Office of the Attorney General | 19,879 | | |
| | • | Document Destruction Railroad Commission of Texas | 100 | | |
| • | • | Document Destruction State Office of Administrative Hearings | 432 | | |
| | • | Document Destruction State Securities Board | 184 | | |
| | • | Document Destruction Texas Alcoholic Beverage Commission | 690 | | |
| | • | Document Destruction Texas Animal Health Commission | 140 | | |
| | • | Document Destruction Texas Department of Insurance | 3,373 | | |
| | • | Document Destruction Texas Department of Motor Vehicles | 610 | | |
| | • | Document Destruction Texas Department of Public Safety | 631 | | |
| | | Document Destruction Texas Department of Transportation | 2,789 | | |
| | • | Document Destruction Texas Juvenile Justice Department | 21,383 | | |
| | • | Document Destruction Texas Workforce Commission | 12,351 | | |
| • | • | Document Destruction University of Texas at Arlington | 1,918 | | |
| • | • | Document Destruction University of Texas at Austin | 364 | | |

| 50. | Goodwill Industries of Fort Worth Goodwill Temporary | • | Temporary Employment Services Department of Agriculture | 21,944 | 3,059,379 | 152 | 21 |
|-----|--|---|--|-----------|-----------|-----|----|
| | Services 4005 Campus Drive | • | Temporary Employment Services Department of State Health Services | 34,286 | | | |
| | Fort Worth, Texas 76119 (817) 332-7866 | • | Temporary Employment Services Health and Human Services Commission | 164,242 | | | |
| | | • | Temporary Employment Services Office of Court Administration | 5,638 | | | |
| | | • | Temporary Employment Services Office of the Attorney General | 1,529,512 | | | |
| | | • | Temporary Employment Services Texas Commission on Environmental Quality | 7,842 | | | |
| | | • | Temporary Employment Services Texas Department of Public Safety | 2,909 | | | |
| | | • | Temporary Employment Services Texas Department of Transportation | 1,164,440 | | | |
| | | • | Temporary Employment Services Texas Division of Emergency Management | 30,880 | | | |
| | | • | Temporary Employment Services Texas Juvenile Justice Department | 22,433 | | | |
| | | • | Temporary Employment Services Texas Tech University | 16,472 | | | |
| | | • | Temporary Employment Services Texas Woman's University | 12,701 | | | |
| | | | Temporary Employment Services University of Texas at Arlington | 46,080 | | | |
| 51. | Liberty Proclaimed Ministry 5817 East Berry Street Fort Worth, Texas 76119 | | Grounds Maintenance Texas Department of Transportation | 254,021 | 2,986,194 | 140 | 17 |
| | (817) 922-8238 | • | Janitorial Maintenance Texas Commission on Environmental Quality | 63,441 | | | |
| | | • | Janitorial Maintenance Texas Department of Motor Vehicles | 32,858 | | | |
| | | • | Janitorial Maintenance Texas Department of Public Safety | 149,000 | | | |

| | | • | Janitorial Maintenance Texas Department of Transportation Janitorial/Grounds Maintenance Texas Department of Transportation Litter Pickup City of Weatherford Litter Pickup Texas Department of Transportation Picnic Area Maintenance Texas Department of Transportation | 91,491 282,351 7,144 2,012,902 92,986 | | | |
|-----|---|---|---|---|-----------|----|---|
| 52. | Lighthouse for the Blind of | • | Cable Ties | 7,747 | 5,897,665 | 13 | 0 |
| | Fort Worth | • | Copy Paper | 5,626,654 | | | |
| | Tarrant County Association for the Blind | • | Desk Accessories | 1,327 | | | 1 |
| | 912 West Broadway Avenue | • | Drug Test Kit | 74,183 | | | |
| | Fort Worth, Texas 76104 | • | Flashlights | 15,472 | | | |
| | (817) 332-3341 | • | Icemelt, Blue | 379 | | | |
| | | • | Insecticide, Herbicide, Spectricide | 11,059 | | | |
| | | • | LED Safety Lights | 412 | | | |
| | | • | Medical Supplies | 14,167 | | | |
| | | • | Mouse Trap | 24 | | | |
| | | • | Privacy Shield | 4,316 | | | |
| | | • | Restock Fee CRP | 133 | | | |
| | | • | Restraints | 5,152 | | | |
| | | • | Safety Baton, Traffic | 122 | | | |
| | | • | Shipping Tube | 40 | | | |
| | | • | Target Shooting | 14,503 | | | |
| | | • | Watch, Wrist | 121,975 | | | |
| 53. | New Hope Academy of Fort Worth | • | Envelopes | 204 | 309 | 1 | 0 |
| | 6917 Battle Creek Road Fort Worth, Texas 76116 (817) 377-8094 | • | Folder, Classification | 105 | | | |
| 54. | Woodcreek Outreach Rehabilitation Development | • | Janitorial Maintenance Health and Human Services Commission | 73,204 | 695,046 | 23 | 5 |
| | 3575 FM 2434 Glidden, Texas 78943 (936) 661-0405 | • | Janitorial Maintenance Texas Department of Transportation | 106,064 | | | |

| | | Ι. | In the sight Comment Maintenance | | | 1 | 1 |
|-----|--------------------------|----|----------------------------------|-----------|-----------|----|----|
| | | • | Janitorial/Grounds Maintenance | 26 427 | | | |
| | | | Health and Human Services | 26,427 | | | |
| | | | Commission | | | | |
| | | • | Litter Pickup | | | | |
| | | | Texas Department of | 401,959 | | | |
| | | | Transportation | | | | |
| | | • | Picnic Area Maintenance | | | | |
| | | | Texas Department of | 87,392 | | | |
| | | | Transportation | | | | |
| | | | | | | | |
| 55. | Center for Recovery and | • | Janitorial Maintenance | | | 18 | 1 |
| | Wellness Resources | | Health and Human Services | 31,518 | 142,981 | | _ |
| | 170 Heights Boulevard | | Commission | | | | |
| | Houston, Texas 77007 | • | Janitorial Maintenance | | | | |
| | (713) 819-0699 | | Texas Department of Public | 111,463 | | | |
| | | | Safety | , | | | |
| | | | | | | | |
| 56. | Goodwill Industries of | | Temporary Employment Services | | | | |
| 50. | Houston | • | | 136 | 1,325,563 | 49 | 13 |
| | | | Department of Agriculture | 130 | 1,323,303 | | |
| | Goodwill Temporary | • | Temporary Employment Services | | | | |
| | Services | | Department of Family and | 27,458 | | | |
| | 1140 West Loop North | | Protective Services | | | | |
| | Houston, Texas 77055 | • | Temporary Employment Services | | | | |
| | (281) 480-3930 | | Department of State Health | 23,012 | | | |
| | | | Services | 10,011 | | | |
| - | | • | Temporary Employment Services | | | | |
| | | | Health and Human Services | 3,385 | | | |
| | | | Commission | 3,303 | | | |
| | | | Temporary Employment Services | | | | |
| | | | Office of the Attorney General | 1,188,428 | | | |
| | | | | | | | |
| | | • | Temporary Employment Services | | | | |
| | | | Texas Commission on | 3,167 | | | |
| | | | Environmental Quality | | | | |
| | | | Temporary Employment Services | | | | |
| | | | Texas Department of Criminal | 79,977 | | | |
| | | | Justice | | | | |
| | | | | | | | |
| 57. | Lending Helping Hands to | • | Janitorial Maintenance | | | 17 | 2 |
| | Others | | Health and Human Services | 80,194 | 245,629 | 1/ | - |
| | 505 North Sam Houston | | Commission | | | | |
| | Parkway, Suite 264A | • | Janitorial Maintenance | | | | |
| | Houston, Texas 77060 | ľ | Texas Department of Public | 20,202 | | | |
| | (281) 405-5527 | L | Safety | | | | |
| | | • | Janitorial Maintenance | | | | |
| | | | Texas Department of | 29,705 | | | |
| | | | Transportation | | | | |
| | | • | Janitorial Maintenance | | | | |
| | | | Texas Juvenile Justice | 97,829 | | | |
| | | | Department | , - | | | |
| | l . | 1 | | <u> </u> | 1 | 1 | |

| | | • | Janitorial Maintenance Texas Workforce Commission | 17,699 | | | |
|-----|--|---|---|-----------|-----------|-----|---|
| 58. | Lieutenant's House David & Ivory Ministries, Inc. | • | Janitorial Maintenance Health and Human Services Commission | 6,188 | 2,079,321 | 319 | 0 |
| | 4728 Gunter Street Houston, Texas 77020 (713) 675-3823 | • | Janitorial Maintenance Texas Department of Transportation | 123,135 | | | |
| | | • | Landscape Maintenance City of Bellaire | 104,643 | | | |
| | | • | Landscape Maintenance Texas Department of Transportation | 62,206 | | | |
| | | • | Litter Pickup Galveston County | 44,800 | | | |
| | | • | Litter Pickup Texas Department of Transportation | 1,738,349 | | | |
| 59. | Link Labor and Construction 10101 Fondren Road #265 | • | Graffiti Removal Texas Parks and Wildlife Department | 7,694 | 2,589,249 | 52 | 8 |
| | Houston, Texas 77096 (832) 202-4447 | • | Grounds Maintenance Texas Juvenile Justice Department | 8,087 | | | |
| | | • | Janitorial Maintenance Adjutant General's Department | 84,954 | | | |
| | | • | Janitorial Maintenance Health and Human Services Commission | 3,430 | | | |
| | | • | Janitorial Maintenance Texas Department of Public Safety | 2,602 | | | |
| | | • | Janitorial Maintenance Texas Juvenile Justice Department | 53,315 | | | |
| | | • | Landscape Maintenance Adjutant General's Department | 75,995 | | | |
| | | • | Landscape Maintenance City of Houston | 1,343,799 | | | |
| | | • | Landscape Maintenance Health and Human Services Commission | 2,958 | | | |
| | | • | Landscape Maintenance Texas Department of Transportation | 54,542 | | | |

| | | • | Vegetation Control Adjutant General's Department | 5,833 | | | |
|-----|--|---|---|-----------|-----------|-----|----|
| | | • | Water Meter Installation City of Houston | 946,040 | | | |
| 60. | On Our Own Services, Inc. 2310 McAllister Road Houston, Texas 77092 | • | Janitorial Maintenance Health and Human Services Commission | 273,827 | 7,635,409 | 206 | 76 |
| | (713) 688-6892 | • | Janitorial Maintenance Texas Department of Motor Vehicles | 76,121 | | | |
| | | • | Janitorial Maintenance Texas Juvenile Justice Department | 67,195 | | | |
| | | • | Janitorial/Grounds Maintenance Texas Department of Transportation | 476,916 | | | |
| | | • | Litter Pickup City of Houston | 854,646 | | | |
| | | • | Rest Area Maintenance Texas Department of Transportation | 5,886,704 | | | |
| 61. | Open Wings Independent Living Inc. 2800 Post Oak Boulevard, | • | Janitorial Maintenance Health and Human Services Commission | 11,950 | 74,571 | 6 | 13 |
| | Suite 4100 Houston, Texas 77054 (832) 253-1155 | • | Janitorial Maintenance Texas Department of Public Safety | 14,807 | | | |
| | | • | Janitorial Maintenance Texas Parks and Wildlife Department | 36,739 | | | |
| | | • | Moving Maintenance Comptroller of Public Accounts | 3,890 | | | |
| | | • | Moving Maintenance Health and Human Services Commission | 1,921 | | | |
| | | • | Moving Maintenance Texas Workforce Commission | 5,264 | | | |
| 62. | Southeast Keller Corporation 9690 Almeda Genoa Road, Suite 302 Houston, Texas 77075 | • | Janitorial Maintenance City of Bellaire | 212,971 | 2,090,639 | 32 | 22 |
| | | • | Janitorial Maintenance City of Houston | 1,723,116 | | | |
| | (713) 640-2730 | • | Janitorial Maintenance Texas Department of Transportation | 154,552 | | | |

| | 1 | 1 | | 1 | | 1 | 1 |
|-----|---|---|---|---------|-----------|-----|---|
| 63. | Southeast Vocational Alliance, Inc. 5450 Northwest Central | • | Shipping Logistics Department of Agriculture | 2,496 | 837,461 | 5 | 3 |
| | Drive, Suite 315 Houston, Texas 77092 (713) 996-8171 | • | Shipping Logistics Department of Family and Protective Services | 2,870 | | | |
| | | • | Shipping Logistics Health and Human Services Commission | 37,211 | | | |
| | | • | Shipping Logistics Office of the Attorney General | 40,738 | | | |
| | | • | Shipping Logistics Texas Department of Motor Vehicles | 430,583 | | | |
| | | • | Shipping Logistics Texas Department of Public Safety | 76,513 | | | |
| | | • | Shipping Logistics Texas Department of Transportation | 239,177 | | | |
| | | • | Shipping Logistics Texas Lottery Commission | 5,544 | | | |
| | | | Shipping Logistics Texas Parks and Wildlife Department | 2,329 | | | |
| 64. | Texas House Texas Alcoholism Foundation, Inc. | | Landscape Maintenance City of Houston | 769,087 | 1,175,684 | 358 | 3 |
| | 2208 West 34th Street Houston, Texas 77018 (713) 956-6337 | | Landscape Maintenance Texas Department of Transportation | 51,305 | | | |
| | (,,,,,,,,,,,,,,,,,,,,,,,,,,,,,,,,,,,,,, | Ċ | Litter Pickup Texas Department of Transportation | 355,292 | | | |
| 65. | The Lighthouse for the | • | Bar Soap | 847,689 | 1,061,266 | 11 | 0 |
| | Blind of Houston 3602 West Dallas Street Houston, Texas 77019 | | Cleaner/Degreaser, Environmentally Safe | 25,925 | | | |
| | (713) 527-9561 | 1 | Compact Discs | 76,507 | | | |
| | (113) 321-3301 | • | DVDs/Compact Discs | 8,199 | | | |
| | | • | Flash Drive | 99,118 | | | |
| | | • | Towels, Pre-Moistened, Hand | 3,828 | | | |
| | | | · · · · · · · · · · · · · · · · · · · | - / | | | |
| 66. | Xtra Spark Cleaning Services 14101 Rio Bonito Road, | • | Carpet Cleaning Texas Department of Public Safety | 692 | 29,605 | 16 | 0 |

| | Suite 292 Houston, Texas 77083 | • | Janitorial Maintenance Texas Department of Public | 24,062 | | | |
|-----|--|---|--|---------|---------|-----|----|
| | (646) 508-2710 | | Safety | 24,002 | | | |
| | | • | Janitorial Maintenance Texas Parks and Wildlife Department | 2,532 | | | |
| | | • | Janitorial Maintenance Texas Workforce Commission | 2,319 | | | |
| 67. | Second Chances - Starting Over Again 525 North Sam Houston | • | Debris Pickup Texas Parks and Wildlife Department | 13,356 | 925,035 | 115 | 21 |
| | Parkway East, Suite 172G Humble, Texas 77060 | • | Graffiti Removal Texas Department of Public Safety | 4,640 | | | |
| | (713) 962-7167 | • | Graffiti Removal Texas Parks and Wildlife Department | 19,945 | | | |
| | | • | Grounds Maintenance Texas Department of Public Safety | 6,589 | | | |
| | | • | Janitorial Maintenance City of Houston | 345,342 | | | |
| | | | Janitorial Maintenance Health and Human Services Commission | 60,927 | | | |
| | | • | Janitorial Maintenance Texas Department of Public Safety | 89,981 | | | |
| | | | Janitorial Maintenance Texas Department of Transportation | 35,022 | | | |
| | | | Janitorial Maintenance Texas Historical Commission | 9,525 | | | |
| | | | Janitorial Maintenance Texas Juvenile Justice Department | 15,950 | | | |
| | | | Janitorial Maintenance Texas Parks and Wildlife Department | 52,549 | | | |
| | | • | Janitorial Maintenance Texas Workforce Commission | 6,184 | | | |
| | | • | Landscape Maintenance Adjutant General's Department | 46,462 | | | |
| | | • | Landscape Maintenance City of Houston | 197,915 | | | |

| | | • | Landscape Maintenance Texas Department of Transportation | 20,648 | | | |
|-----|---|---|---|-----------|-----------|----|----|
| 68. | ODJ, Inc. 11 Jacobs Street Huntsville, Texas 77320 | • | Janitorial Maintenance Texas Department of Public Safety | 5,733 | 9,510 | 5 | 0 |
| | (936) 296-9508 | • | Landscape Maintenance Health and Human Services Commission | 3,777 | | | |
| 69. | RUCON, Inc. 7136 Highway 75 South Huntsville, Texas 77340 | • | Debris Pickup Texas Department of Transportation | 430,105 | 6,133,764 | 64 | 13 |
| | (936) 439-5271 | • | Grounds Maintenance Texas Department of Transportation | 217,325 | | | |
| | | • | Grounds Maintenance Texas Parks and Wildlife Department | 50,880 | | | |
| | | • | Janitorial Maintenance Adjutant General's Department | 80,030 | | | |
| | | • | Janitorial Maintenance Texas Department of Transportation | 349,662 | | | |
| | | • | Landscape Maintenance City of Houston | 811,210 | | | |
| | | • | Landscape Maintenance Texas Department of Transportation | 32,307 | | | |
| | | • | Landscape Maintenance Texas State Library and Archives Commission | 19,470 | | | |
| | | | Litter Barrel Pickup Texas Department of Transportation | 23,653 | | | |
| | | | Litter Pickup Texas Department of Transportation | 3,416,962 | | | |
| | | • | Moving Maintenance Texas State Library and Archives Commission | 5,464 | | | |
| | | • | Picnic Area Maintenance Texas Department of Transportation | 579,211 | | | |
| | | • | Right of Way Mowing Texas Department of Transportation | 23,505 | | | |

| | | • | Tree Removal Texas Department of | 16,430 | | | |
|-----|---|---|--|---------|---------|----|----|
| | | • | Transportation Vegetation Control | | | | |
| | | | Adjutant General's Department | 77,550 | | | |
| 70. | Gateway Community Partners, Inc. 417 Southeast Loop 456 | • | Delineator Replacement Texas Department of Transportation | 491,041 | 749,992 | 34 | 11 |
| | Jacksonville, Texas 75766 (903) 568-0437 | • | Edging/Trimming Maintenance Texas Department of Transportation | 28,228 | | | |
| | | • | Grounds Maintenance Texas Department of Transportation | 41,525 | | | |
| | | • | Litter Pickup Texas Department of Transportation | 30,629 | | | |
| | | • | Picnic Area Maintenance Texas Department of Transportation | 153,581 | | | |
| | | • | Right of Way Mowing Texas Department of Transportation | 4,988 | | | |
| 71. | NBT Public Services, Inc. 19646 Summerlin Drive Katy, Texas 77449 (832) 541-8176 | • | Janitorial Maintenance Adjutant General's Department | 34,920 | 34,920 | 1 | 1 |
| 72. | Goodwill Industries of Lubbock Contract Services, Inc. | • | Document Destruction Adjutant General's Department | 82 | 108,648 | 21 | 7 |
| | 715 28th Street Lubbock, Texas 79404 | • | Document Destruction Comptroller of Public Accounts | 1,593 | | | |
| | (806) 744-8419 | • | Document Destruction Department of Agriculture | 504 | | | |
| | | | Document Destruction Health and Human Services Commission | 82,554 | | | |
| | | • | Document Destruction Office of the Attorney General | 3,788 | | | |
| | | • | Document Destruction State Office of Administrative Hearings | 492 | | | |
| | | • | Document Destruction Texas Commission on Environmental Quality | 271 | | | |

| | | | Decument Dectar | | | | |
|-----|---|---|---|---------|-----------|-----|----|
| | | • | Document Destruction Texas Department of Insurance | 2,742 | | | |
| | | • | Document Destruction Texas Department of Transportation | 3,060 | | | |
| | | • | Document Destruction Texas Juvenile Justice Department | 10,262 | | | |
| | | • | Document Destruction Texas Workforce Commission | 3,300 | | | |
| 73. | Marian Moss Enterprises, | • | Bags, Vinyl Litter | 135 | 1,373,314 | 54 | 56 |
| | 4001 Martin Luther King Jr | • | Clocks, Battery | 34,868 | | | |
| | Boulevard | • | Litter Pickup Sticks | 2,272 | | | |
| | Lubbock, Texas 79404 (806) 763-1856 | • | Grounds Maintenance Texas A&M AgriLife Research | 4,650 | | | |
| | | • | Grounds Maintenance Texas Department of Public Safety | 8,769 | | | |
| | | • | Grounds Maintenance Texas Department of Transportation | 169,548 | | | |
| | | | Landscape Maintenance Texas A&M AgriLife Research | 7,334 | | | |
| | | • | Landscape Maintenance Texas Department of Transportation | 40,291 | | | |
| | | | Litter Pickup City of Lubbock | 133,426 | | | |
| | | • | Litter Pickup Texas Department of Transportation | 307,145 | | | |
| | | | Picnic Area Maintenance Texas Department of Transportation | 591,089 | | | |
| | | | Roadside Maintenance Texas Department of Transportation | 73,787 | | | |
| 74. | Burke Center 2001 South Medford Drive Lufkin, Texas 75901 | • | Janitorial Maintenance Health and Human Services Commission | 84,462 | 1,197,160 | 127 | 16 |
| | (936) 275-9645 | • | Janitorial Maintenance Texas Department of Public Safety | 6,144 | | | |

| | | | | ı | | 1 | 1 |
|-----|--|---|--|---------|---------|----|---|
| | | • | Janitorial Maintenance Texas Department of Transportation | 103,564 | | | |
| | | • | Janitorial Maintenance Texas Juvenile Justice Department | 8,800 | | | |
| | | • | Janitorial Maintenance Texas Workforce Commission | 6,098 | | | |
| | | • | Litter Pickup Stephen F. Austin State University | 27,157 | | | |
| | | • | Litter Pickup Texas Department of Transportation | 960,935 | | | |
| 75. | Goodwill Industries of Central East Texas, Inc. 301 Hill Street Lufkin, Texas 75904 (936) 632-8838 | • | Janitorial Maintenance Texas Parks and Wildlife Department | 4,474 | 4,474 | 1 | 0 |
| 76. | Goodwill Industries of Central East Texas, Inc. Goodwill Temporary | • | Temporary Employment Services Office of the Attorney General | 65,189 | 182,000 | 4 | 3 |
| | Services 301 Hill Street Lufkin, Texas 75904 (936) 632-8838 | • | Temporary Employment Services Stephen F. Austin State University | 116,811 | | | |
| 77. | Oak Creek Day Habilitation/Vocational Center | • | Grounds Maintenance Texas Department of Public Safety | 2,438 | 175,019 | 21 | 4 |
| | 1514 West Frank Street Lufkin, Texas 75904 (936) 633-7480 | | Janitorial Maintenance Texas Department of Transportation | 51,195 | | | |
| | | | Landscape Maintenance Texas Department of Transportation | 17,391 | | | |
| | | • | Litter Pickup City of Lufkin | 9,754 | | | |
| | | • | Litter Pickup City of Nacogdoches | 50,258 | | | |
| | | • | Picnic Area Maintenance Texas Department of Transportation | 43,983 | | | |

| | | 1 | | | 1 | I | |
|-----|---|---|---|---------|---------|----|--|
| 78. | Cen-Tex Association for Remarkable Citizens 104 East Main Street | • | Grounds Maintenance Texas Department of Public Safety | 6,576 | 191,413 | 25 | 0 |
| | Mexia, Texas 76667 (254) 562-2891 | • | Janitorial Maintenance Texas Department of Transportation | 32,186 | | | |
| | | • | Janitorial/Grounds Maintenance Texas Department of Transportation | 10,615 | | | |
| | | • | Litter Pickup Texas Department of Transportation | 128,362 | | | |
| | | • | Picnic Area Maintenance Texas Department of Transportation | 13,674 | | | |
| 79. | Permian Basin Community Centers for MHMR Midland Vocational Services | • | Janitorial Maintenance Health and Human Services Commission | 94,337 | 310,910 | 24 | 0 |
| | 401 East Illinois Avenue, Suite 401 Midland, Texas 79701 | • | Janitorial Maintenance Texas Department of Motor Vehicles | 12,835 | | | |
| | (432) 570-3333 | • | Janitorial Maintenance Texas Department of Transportation | 78,815 | | | |
| | | • | Janitorial Maintenance Texas Juvenile Justice Department | 55,801 | | | |
| | | • | Janitorial/Grounds Maintenance Texas Department of Transportation | 11,110 | | | |
| | | • | Litter Barrel Pickup Texas Department of Transportation | 11,542 | | | |
| | | • | Picnic Area Maintenance Texas Department of Transportation | 46,470 | | | |
| 80. | Vocational Opportunity Center of Northeast Texas, Inc. | • | Delineator Replacement Texas Department of Transportation | 76,345 | 353,103 | 31 | 0 |
| | 3501 County Road 1200 Mount Pleasant, Texas 75455 (903) 572-2929 | • | Litter Pickup Texas Department of Transportation | 276,758 | | | |
| 81. | I Am Works Association 3630 Pioneer Parkway, | • | Grounds Maintenance City of Ft Worth | 3,591 | 314,447 | 14 | 4 |

| | Suite 114 | • | Grounds Maintenance | | | | |
|-----|---|---|--|---------|---------|----|----|
| | Pantego, Texas 76013 | | Texas Department of Public | 2,550 | | | |
| | (888) 542-1531 | | Safety | | | | |
| | | • | Janitorial Maintenance | | | | |
| | | | Health and Human Services | 108,390 | | | |
| | | | Commission | | | | |
| | | • | Janitorial Maintenance | 12 250 | | | |
| | | | Texas Department of Public Safety | 13,258 | | | |
| | | • | Janitorial Maintenance | | | | |
| | | | Texas Workforce Commission | 21,724 | | | |
| | | • | Janitorial/Grounds Maintenance | | | | |
| | | ľ | Texas Department of | 76,288 | | | |
| | | | Transportation | 70,200 | | | |
| | | • | Picnic Area Maintenance | | | | |
| | | | Texas Department of | 88,646 | | | |
| | | | Transportation | | | | |
| | | | | | | | |
| 82. | Reliable Facilities Service, | • | Janitorial Maintenance | 8,694 | 675,314 | 62 | 24 |
| | Inc. | | City of Austin | 8,094 | 6/5,314 | | |
| | 19505 Vilamoura Street Pflugerville, Texas 78660 | • | Janitorial Maintenance | | | | |
| | (512) 789-6457 | | Health and Human Services | 10,655 | | | |
| | (312) 7 (3 (3 7) | | Commission | | | | |
| | | • | Janitorial Maintenance | | | | |
| | | | Texas Department of | 478,107 | | | |
| | | | Transportation | | | | |
| | | • | Janitorial Maintenance Texas Facilities Commission | 177,858 | | | |
| | | | rexas racinces commission | | | | |
| 83. | Comm County | | Grounds Maintenance | | | | |
| 65. | Camp County Developmentally Disabled | | Texas Department of | 61,269 | 440,202 | 33 | 1 |
| | Association, Inc. | | Transportation | 01,203 | 440,202 | | |
| | 523 Elm Street | • | Litter Pickup | | | | |
| | Pittsburg, Texas 75686 | | Texas Department of | 243,931 | | | |
| | (903) 956-6822 | | Transportation | | | | |
| | | • | Picnic Area Maintenance | | | | |
| | | | Texas Department of | 135,002 | | | |
| | | | Transportation | | | | |
| 84. | Atascosa County IDD Work | | Chairs, Big and Tall Series | 10.015 | F7 F26 | 20 | 0 |
| 04. | Center | | _ | 18,016 | 57,526 | | |
| | Camino Real Community | • | Chairs, Ergonomic | 18,739 | | | |
| | Services | • | Chairs, MS Office | 17,827 | | | |
| | 510 Avenue H | • | Chairs, Value Price Task | 1,915 | | | |
| | Poteet, Texas 78065 | • | Lumbar, Back Support | 1,029 | | | |
| | (210) 276-8578 | | | 1,023 | | | |

| 85. | Bluebonnet Trails Community MHMR Center 1009 Georgetown Street Round Rock, Texas 78664 (512) 255-1720 | • | Towels, 100% Cotton Muslin | 15,841 | 15,841 | 24 | 0 |
|-----|---|---|------------------------------|---------|-----------|----|---|
| 86. | West Texas Lighthouse for | • | Air Duster | 49,389 | 3,242,764 | 63 | 4 |
| | the Blind 2001 Austin Street | • | Badges, Convention | 19,287 | | | |
| | San Angelo, Texas 76903 | • | Bags, Rock Sample | 19,535 | | | |
| | (325) 653-4231 | • | Caps, Baseball | 34,697 | | | |
| | | • | Card Holder | 693 | | | |
| | | • | Correction Stick/Tape | 79,946 | | | |
| | | • | Desk Diaries/Day Planners | 515,404 | | | |
| | | • | Dust Mask | 47,186 | | | |
| | | • | Envelope, Packing List | 140 | | | |
| | | • | Face Mask | 1,150 | | | |
| | | • | Face Shield | 224 | | | |
| | | • | First Aid Kit | 3,694 | | | |
| | | • | Flagging Tape | 1,011 | | | |
| | | • | Folder, Classification | 315 | | | |
| | | • | Glasses, Safety | 303,176 | | | |
| | | • | Gloves, Drivers | 1,455 | | | |
| | | • | Gloves, Latex | 49,283 | | | |
| | | • | Gloves, Plastic Food Service | 4,716 | | | |
| | | • | Gloves, Safety | 11,892 | | | |
| | | • | Gloves, Vinyl | 52,407 | | | |
| | | • | Gloves, Work | 408,443 | | | |
| | | • | Highlighters & Markers | 61,306 | | | |
| | | • | Icemelt, Blue | 317 | | | |
| | | • | ID Card Reel, Card Holder | 10,313 | | | |
| | | • | LED Light Bulbs | 63,815 | | | |
| | | • | Marking Flags | 596 | | | |
| | | • | Measuring Tape | 3,302 | | | |
| | | • | Neck Lanyard | 18,506 | | | |
| | | • | Nitrile Examination Gloves | 196,694 | | | |
| | | • | Note Pad/Self Stick/Legal | 177,949 | | | |
| | | • | Nylon Laundry Bag | 6,922 | | | |
| | | • | Office Supply Kit | 358 | | | |
| | | • | Pens, All Types | 632,477 | | | |
| | | • | Protectors, Hearing | 38,400 | | | |

| | | • | Restock Fee CRP | 436 | | | |
|-----|---|---|---|-----------|-----------|----|----|
| | | • | Safety Barrier Tape | 1,838 | | | |
| | | • | Scissors | 38,742 | | | |
| | | • | Self Stick Flags | 28,146 | | | |
| | | • | Soft Drink Mix | 156,415 | | | |
| | | • | Tape, Transparent | 58,575 | | | |
| | | • | Towelettes, Lens Cleaning | 2,391 | | | |
| | | • | Water Coolers | 101,162 | | | |
| | | • | WD-40 | 804 | | | |
| | | • | Wooden Pencils | 39,257 | | | |
| 87. | E.Q.U.I.P. Enterprises, Inc. 5726 West Hausman Road, Suite 115A | • | Janitorial Maintenance Adjutant General's Department | 71,259 | 6,054,011 | 92 | 44 |
| | San Antonio, Texas 78249 (210) 520-4840 | • | Janitorial Maintenance Health and Human Services Commission | 126,933 | | | |
| | | • | Janitorial Maintenance Texas Department of Motor Vehicles | 12,711 | | | |
| | | • | Janitorial Maintenance Texas Department of Transportation | 511,529 | | | |
| | | | Janitorial/Grounds Maintenance Texas Department of Transportation | 948,683 | | | |
| | | • | Rest Area Maintenance Texas Department of Transportation | 4,382,896 | | | |
| 88. | Endeavors Unlimited, Inc. 535 Bandera Road San Antonio, Texas 78228 | • | Grounds Maintenance Texas Department of Public Safety | 112,293 | 540,970 | 50 | 13 |
| | (210) 431-6466 | | Janitorial Maintenance Adjutant General's Department | 110,099 | | | |
| | | | Janitorial Maintenance Health and Human Services Commission | 25,424 | | | |
| | | • | Janitorial Maintenance Texas A&M AgriLife Research | 7,802 | | | |
| | | • | Janitorial Maintenance Texas Department of Public Safety | 7,645 | | | |
| | | • | Janitorial Maintenance Texas Department of Transportation | 116,618 | | | |

| | | • | Janitorial Maintenance Texas Juvenile Justice | 49,477 | | | |
|-----|--|---|--|--------|-----------|-----|-----|
| | | • | Department Janitorial Maintenance Texas Parks and Wildlife Department | 10,961 | | | |
| | | • | Janitorial/Grounds Maintenance Texas Department of Transportation | 63,637 | | | |
| | | • | Landscape Maintenance Adjutant General's Department | 16,283 | | | |
| | | • | Landscape Maintenance Texas Department of Public Safety | 450 | | | |
| | | • | Landscape Maintenance Texas Department of Transportation | 20,281 | | | |
| 89. | Goodwill Industries of San Antonio Contract Services Temporary Services | • | Temporary Employment Services Department of State Health Services | 24,446 | 27,927 | 4 | 0 |
| | 406 West Commerce Street San Antonio, Texas 78207 (210) 599-4997 | • | Temporary Employment Services Health and Human Services Commission | 1,202 | | | |
| | | • | Temporary Employment Services Texas Department of Public Safety | 2,279 | | | |
| 90. | San Antonio Lighthouse for | • | Absorbent | 734 | 106,051 | 58 | 0 |
| | the Blind 2305 Roosevelt Avenue | • | Clam Clips and Refills | 274 | | | |
| | San Antonio, Texas 78210 | • | Highlighters & Markers | 548 | | | |
| | (210) 533-5195 | • | Illuminator Stick Highlighter | 6,044 | | | |
| | | • | Padlock | 1,054 | | | |
| | | • | Pencils, Mechanical | 58,660 | | | |
| | | • | Pens, All Types | 38,182 | | | |
| | | • | Spill Kits | 555 | | | |
| 91. | San Antonio State Supported Living Center 6711 South New Braunfels Avenue San Antonio, Texas 78223 (210) 531-5151 | | Picnic Area Maintenance Texas Department of Transportation | 22,610 | 22,610 | 4 | 0 |
| 92. | World Technical Services, Inc. 4903 Northwest Industrial | • | Grounds Maintenance Texas Department of Public Safety | 23,955 | 5,902,108 | 321 | 123 |

| Drive San Antonio, Texas 78238 (210) 333-1514 | • | Grounds Maintenance Texas Department of Transportation | 30,004 | | |
|---|---|---|-----------|--|--|
| | • | Janitorial Maintenance Adjutant General's Department | 61,342 | | |
| | • | Janitorial Maintenance Department of Agriculture | 9,792 | | |
| | • | Janitorial Maintenance General Land Office | 6,123 | | |
| | • | Janitorial Maintenance Health and Human Services Commission | 2,055,292 | | |
| | • | Janitorial Maintenance Texas A&M AgriLife Research | 10,722 | | |
| | • | Janitorial Maintenance Texas Alcoholic Beverage Commission | 7,345 | | |
| | • | Janitorial Maintenance Texas Animal Health Commission | 10,311 | | |
| | • | Janitorial Maintenance Texas Commission on Environmental Quality | 19,629 | | |
| | · | Janitorial Maintenance Texas Department of Motor Vehicles | 65,197 | | |
| | • | Janitorial Maintenance Texas Department of Public Safety | 268,239 | | |
| | | Janitorial Maintenance Texas Department of Transportation | 1,724,675 | | |
| | • | Janitorial Maintenance Texas Facilities Commission | 7,091 | | |
| | • | Janitorial Maintenance Texas Juvenile Justice Department | 89,275 | | |
| | | Janitorial Maintenance Texas Parks and Wildlife Department | 16,775 | | |
| | • | Janitorial Maintenance Texas Workforce Commission | 101,330 | | |
| | • | Janitorial Maintenance University of Texas System | 19,137 | | |
| | • | Janitorial/Grounds Maintenance Texas Department of Transportation | 314,688 | | |

| | | | Landana Matakanana | 1 | | | |
|-----|--|---|--|---------|---------|---|---|
| | | • | Landscape Maintenance Adjutant General's Department | 5,295 | | | |
| | | • | Landscape Maintenance City of Houston | 153,537 | | | |
| | | • | Landscape Maintenance Texas Department of Transportation | 38,806 | | | |
| | | • | Litter Pickup Texas Alcoholic Beverage Commission | 407 | | | |
| | | • | Litter Pickup Texas Department of Transportation | 720,645 | | | |
| | | • | Mowing Maintenance Adjutant General's Department | 11,595 | | | |
| | | • | Pest Control Texas Department of Public Safety | 1,565 | | | |
| | | • | Pest Control Texas Parks and Wildlife Department | 4,315 | | | |
| | | • | Picnic Area Maintenance Texas Department of Transportation | 108,160 | | | |
| | | • | Tree and Brush Control Adjutant General's Department | 16,861 | | | |
| 93. | Daniel Pest Control and Professional Services St. Dominic of Silos | • | Janitorial Maintenance City of Austin | 40,600 | 467,600 | 8 | 0 |
| | Rehabilitation Services, Inc. 425 Oak Springs Drive | • | Pest Control Adjutant General's Department | 8,660 | | | |
| | Seguin, Texas 78155 (512) 925-4541 | | Pest Control City of Austin | 187,830 | | | |
| | | • | Pest Control Credit Union Department | 543 | | | |
| | | • | Pest Control Employees Retirement System of Texas | 1,898 | | | |
| | | • | Pest Control Health and Human Services Commission | 12,708 | | | |
| | | • | Pest Control Texas Department of Motor Vehicles | 14,160 | | | |
| | | • | Pest Control Texas Department of Public Safety | 29,643 | | | |

| | | • | Pest Control Texas Department of Transportation Pest Control Texas Facilities Commission | 92,039 | | | |
|-----|---|---|--|---------|---------|----|---|
| | | • | Pest Control Texas Historical Commission | 3,410 | | | |
| | | • | Pest Control Texas Parks and Wildlife Department | 64,255 | | | |
| | | • | Pest Control Texas Workforce Commission | 9,376 | | | |
| 94. | Goodwill Industries of Northeast Texas 2206 East Lamar Street | • | Grounds Maintenance Texas Department of Public Safety | 2,180 | 80,421 | 6 | 1 |
| | Sherman, Texas 75090 (903) 893-3145 | • | Janitorial Maintenance Health and Human Services Commission | 30,323 | | | |
| | | • | Janitorial Maintenance Texas Department of Public Safety | 23,895 | | | |
| | | • | Janitorial Maintenance Texas Parks and Wildlife Department | 11,023 | | | |
| | | • | Mowing Maintenance Adjutant General's Department | 13,000 | | | |
| 95. | Goodwill Industries of Northeast Texas Temporary Services | • | Temporary Employment Services Health and Human Services Commission | 9,472 | 123,889 | 4 | 1 |
| | 2206 East Lamar Street Sherman, Texas 75090 | • | Temporary Employment Services Office of the Attorney General | 93,249 | | | |
| | (903) 893-3145 | • | Temporary Employment Services Texas Juvenile Justice Department | 21,168 | | | |
| 96. | Andrews Diversified Industries Andrews Center 1411 South Bennett Avenue Tyler, Texas 75701 (903) 595-0404 | • | Grounds Maintenance Texas Department of Transportation | 31,621 | 376,233 | 34 | 7 |
| | | • | Landscape Maintenance Texas Department of Transportation | 18,600 | | | |
| | • | • | Litter Pickup Texas Department of Transportation | 228,934 | | | |

| | | • | Picnic Area Maintenance Texas Department of Transportation Right of Way Mowing Texas Department of Transportation | 9,147 | | | |
|-----|---|---|---|-----------|-----------|----|----|
| 97. | Goodwill Industries of East | • | Delineator | 2,350,216 | 2,855,216 | 41 | 0 |
| | Texas, Inc. Goodwill Opportunities in | • | Highway Cable Delineators | 125,845 | | | |
| | Tyler | • | Mailbox Post | 199,803 | | | |
| | 409 West Locust Street | • | Mat, Anti Fatigue | 10,052 | | | |
| | Tyler, Texas 75702 | • | Restock Fee CRP | 61 | | | |
| | (903) 593-8438 | • | Towels, Decomposable | 144,034 | | | |
| | | • | Document Destruction Department of State Health Services | 5,314 | | | |
| | | • | Document Destruction Health and Human Services Commission | 16,716 | | | |
| | | • | Document Destruction Office of the Attorney General | 393 | | | |
| | | • | Document Destruction Railroad Commission of Texas | 580 | | | |
| | | • | Document Destruction Texas Parks and Wildlife Department | 2,202 | | | |
| 98. | Goodwill Industries of East Texas, Inc. Goodwill Opportunities in Tyler, Temporary Services 409 Locust Street Tyler, Texas 75702 (903) 593-8438 | | Temporary Employment Services Office of the Attorney General | 530,559 | 530,559 | 16 | 15 |
| 99. | Horizon Industries | • | Award Items Tx Dot | 53,728 | 1,723,541 | 24 | 5 |
| | East Texas Lighthouse for the Blind | • | Carbon Paper | 8,547 | | | |
| | 500 North Bois D'Arc Avenue Tyler, Texas 75702 (903) 595-3444 | • | Chair mats | 89,392 | | | |
| | | • | Napkins, Dispenser Type | 8,557 | | | |
| | | • | Paper Towel Wipe | 95,197 | | | |
| | | • | Restock Fee for Safety Boots | 770 | | | |
| | | • | Safety Shoe | 976,516 | | | |
| | | • | Scrub Wipes | 55,694 | | | |
| | | • | Tech Wipe | 54 | | | |
| | | • | Towels, 100% Cotton Muslin | 39,828 | | | |

| | | • | Towels, 3-Ply Tissue, Extra Large | 184 | | | |
|------|---|---|---|-----------|-----------|----|---|
| | | • | Towels, Decomposable | | + | | |
| | | • | Towels, Disposable | 77,149 | | + | |
| | | _ | • | 60,857 | 1 | + | |
| | | • | Towels, Interfold | 256,729 | | | |
| | | • | Towels, Paper Bath | 339 | | | |
| 100. | Worship Anointed Ministries 508 Pat Booker Road, PMB 386 Universal City, Texas 78184 (830) 515-9719 | • | Janitorial Maintenance Texas Department of Public Safety | 24,896 | 24,896 | 1 | 1 |
| 101. | Goodwill Contract Services, Inc. 1700 South New Road | • | Grounds Maintenance Texas Department of Public Safety | 5,460 | 486,074 | 22 | 6 |
| | Waco, Texas 76711 (254) 753-7337 | • | Grounds Maintenance Texas Department of Transportation | 69,293 | | | |
| | | • | Litter Pickup Texas Department of Transportation | 144,766 | | | |
| | | • | Picnic Area Maintenance Texas Department of Transportation | 266,555 | | | |
| 102. | Heart of Texas Goodwill Industries, Inc. 1700 South New Road | • | Temporary Employment Services Department of State Health Services | 544 | 260,854 | 25 | 3 |
| | Waco, Texas 76711 (254) 753-7337 | | Temporary Employment Services Office of the Attorney General | 260,310 | | | |
| 103. | RGR Industries, Inc. 6700 North Mile 3-1/2 West Weslaco, Texas 78596 | | Drain Inlet Cleaning Texas Department of Transportation | 114,446 | 4,174,868 | 21 | 4 |
| | (956) 968-6773 | • | Grounds Maintenance Texas Department of Transportation | 15,204 | | | |
| | | • | Guard Rail Repair Texas Department of Transportation | 3,072,587 | | | |
| | | • | Landscape Maintenance Texas Department of Transportation | 141,471 | | | |
| | | • | Litter Pickup Texas Department of Transportation | 291,264 | | | |

| | | | T = | 1 | | 1 | T |
|------|--|----------|---|---------|-----------|----|----|
| | | • | Roadside Mowing | 222.270 | | | |
| | | | Texas Department of | 323,378 | | | |
| | | - | Transportation Tree Pruning/Trimming | | | | |
| | | | Texas Department of | 216,518 | | | |
| | | | Transportation | | | | |
| | | | | | | | |
| 104. | Texana Center | • | Janitorial Maintenance | 35,188 | 74,200 | 17 | 0 |
| | 1017-1/2 Alabama Road | | Health and Human Services | 33,100 | 74,200 | 17 | |
| | Wharton, Texas 77488 | | Commission Janitorial Maintenance | | | | |
| | (979) 532-5900 | • | Texas Department of Public | 39,012 | | | |
| | | | Safety | 33,012 | | | |
| | | | | | | | |
| 105. | Beacon Lighthouse, Inc. | • | Auxiliary Light | 7,764 | 2,122,194 | 19 | 1 |
| | 300 Seventh Street | • | Baseboard Scrubber Kit | 93 | | | |
| | Wichita Falls, Texas 76301 (940) 767-0888 | • | Floor Maintenance Pads | 99,480 | | | |
| | | • | Glass Cleaner | 1,126 | | | |
| | | • | Griddle Cleaning Pads | 59,848 | | | |
| | | • | LED Beacon | 45,647 | | | |
| | | • | Light Bars | 788,618 | | | |
| | | • | Nylon Scrubbing Pads | 19,617 | | | |
| | | • | Rakes | 15,710 | | | |
| | | • | Reflective Sheeting | 193,533 | | | |
| | | | Replacement Pads, Baseboard | | | | |
| | | • | Shovels | 312 | | | |
| | | | | 48,922 | | | |
| | | • | Sponge Scrubbers | 3,556 | | | |
| | | • | Spray Bottle | 4,833 | | | |
| | | • | Spring Rake, Heavy Duty | 46 | | | |
| | | • | Tape, Duct | 2,252 | | | |
| | | <u>'</u> | Tape, Filament | 1,271 | | | |
| | | • | Tile Cleaner | 722 | | | |
| | | • | Toner Cartridges | 806,558 | | | |
| | | • | Traffic Arrow Sticks | 301 | | | |
| | | • | Twist-N-Fill Cleaner | 15,954 | | | |
| | | • | Urinal Screen Kit | 6,031 | | | |
| 106. | Work Services Corporation | • | Clips, Paper & Binder | 5,893 | 3,511,155 | 90 | 59 |
| | 1343 Hatton Road | • | Engineering Stakes/Wood Laths | 12,880 | | | |
| | Wichita Falls, Texas 76302 (817) 766-3207 | • | Grounds Maintenance Texas Department of Public Safety | 8,476 | | | |

| | • | Grounds Maintenance Texas Department of Transportation | 35,251 | | |
|-------|---|---|-------------|-----------|-------|
| | • | Janitorial Maintenance Health and Human Services Commission | 85,062 | | |
| | • | Janitorial Maintenance Texas A&M AgriLife Research | 19,740 | | |
| | • | Janitorial Maintenance Texas Department of Motor Vehicles | 24,033 | | |
| | • | Janitorial Maintenance Texas Department of Transportation | 60,940 | | |
| | • | Janitorial Maintenance Texas Parks and Wildlife Department | 2,620 | | |
| | • | Janitorial/Grounds Maintenance Texas Department of Transportation | 84,404 | | |
| | • | Landscape Maintenance Texas Department of Public Safety | 1,388 | | |
| | • | Linen Folding Department of State Health Services | 23,150 | | |
| | • | Linen Folding Health and Human Services Commission | 38,435 | | |
| | • | Litter Pickup Texas Department of Transportation | 235,107 | | |
| | • | Picnic Area Maintenance Texas Department of Transportation | 114,666 | | |
| | | Rest Area Maintenance Texas Department of Transportation | 2,759,110 | | |
| TOTAL | | | 169,640,034 | 5,462 | 1,388 |